
Worm up Løk brek at Colculates Two To The I (h) from Monday, remember how we shared (n)=2 Hn > 0.




Announcements

Hey, things are kinda crazy...

If news is making it infeasible to do your work, send an email to Robbie/make a private post on Ed; we can talk about what to do.

In general, please talk to us. If you're struggling (with personal issues or just because the course is moving quickly) we can find ways to help, but there's only so much we can do without you reaching out first.



Gumball

Says everything will be ok.

How do we know recursion works?

```
//Assume i is a nonnegative integer (P(0) "on input) (Preturns 2^i.

(public int Calculates Two To The I (int i) {

if (i == 0)

return 1;

else

return 2* Caclulates Two To The I (i-1);

}
```

Why does Calculates Two To The I (4) calculate 2^4? Convince the other people in your room

Sout (ldt)
Sout (vight)

Making Induction Proofs Pretty

Let P(i) be "CalculatesTwoToTheI(i) $^oldsymbol{3}$ returns 2^i . $^{''}$

Base Case (i = 0) Note that if the input i is 0, then the if-statement evaluates to true, and $1 = 2^0$ is returned, so P(0) is true.

Inductive Hypothesis: Suppose P(k) holds for an arbitrary $k \geq 0$.

Inductive Step: Since $k \ge 0$, $k \ge 1$, so the code goes to the recursive case. We will return $2 \cdot \text{CalculatesTwoToTheI}(k)$. By Inductive Hypothesis,

CalculatesTwoToTheI(k) = 2^k . Thus we return $2 \cdot 2^k = 2^{k+1}$.

So P(k+1) holds,

Therefore P(n) holds for all $n \ge 0$ by the principle of induction.

Making Induction Proofs Pretty

All of our induction proofs will come in 5 easy(?) steps!

- 1. Define $\underline{P(n)}$. State that your proof is by induction on n.
- 2. Base Case: Show P(0) i.e. show the base case
- 3. Inductive Hypothesis: Suppose P(k) for an arbitrary k.
- 4. Inductive Step: Show P(k+1) (i.e. get $P(k) \rightarrow P(k+1)$)
- 5. Conclude by saying P(n) is true for all n by the principle of induction.

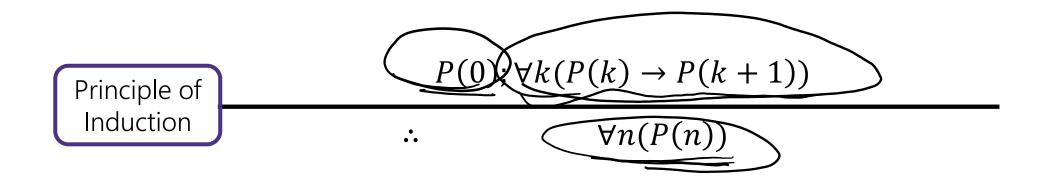
Some Other Notes

Always state where you use the inductive hypothesis when you're using it in the inductive step.

It's usually the key step, and the reader really needs to focus on it.

Be careful about what values you're assuming the Inductive Hypothesis for – the smallest possible value of k should assume the base case but nothing more.

The Principle of Induction (formally)



Informally: if you knock over one domino, and every domino knocks over the next one, then all your dominoes fell over.

More Induction

Induction doesn't only work for code!

Show that $\sum_{i=0}^{n} 2^{i} = 1 + 2 + 4 + \dots + 2^{n} = 2^{n+1} - 1$.

- Defina P(n)
 11/2 21 = 2 1 1 1
- 2) Base Case: P(0)?
- 3) Industrie Hypothesis Assume P(k) for son k > 0.
- 1 Infrabre Step

Thortre P(K+1)

6 Conclusion.

More Induction

Induction doesn't only work for code!

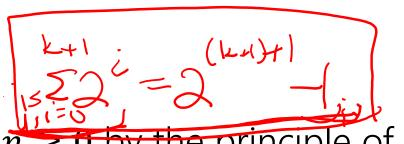
Show that
$$\sum_{i=0}^{n} 2^i = 1 + 2 + 4 + \dots + 2^n = 2^{n+1} - 1$$
.

Let
$$P(n) = \sum_{i=0}^{n} 2^i = 2^{n+1} - 1$$
.


We show P(n) holds for all n by induction on n.

Inductive Step:

Torget (P(K+1)



P(n) holds for all $n \ge 0$ by the principle of induction.



More Induction

Induction doesn't only work for code!

Show that
$$\sum_{i=0}^{n} 2^i = 1 + 2 + 4 + \dots + 2^n = 2^{n+1} - 1$$
.

Let
$$P(n) = \sum_{i=0}^{n} 2^{i} = 2^{n+1} - 1$$
."

We show P(n) holds for all n by induction on n.

Base Case
$$(n = 0) \sum_{i=0}^{0} 2^{i} = 1 = 2 - 1 = 2^{0+1} - 1$$
.

Inductive Hypothesis: Suppose P(k) holds for an arbitrary $k \geq 0$.

Inductive Step: We show P(k+1). Consider the summation $\sum_{i=0}^{k+1} 2^i = 2^{k+1} + \sum_{i=0}^k 2^i = 2^{k+1} + 2^{k+1} - 1$, where the last step is by IH.

[P(0) \ P(1)] -> P(2)

Simplifying, we get:
$$\sum_{i=0}^{k+1} 2^i = 2^{k+1} + 2^{k+1} - 1 = 2 \cdot 2^{k+1} - 1 = 2^{(k+1)+1} - 1$$
.

P(n) holds for all $n \geq 0$ by the principle of induction.

Let's Try Another Induction Proof

Let
$$g(n) = \begin{cases} 2 & \text{if } n = 2 \end{cases}$$

 $g(n-1)^2 + 3g(n-1) & \text{if } n > 2 \end{cases}$

 \longrightarrow Prove g(n) is even for all $n \ge 2$ by induction on n.

Let's just set this one up, we'll leave the individual pieces as exercises.

Setup

Let P(n) be "g(n) is even."

HEY WAIT -- P(0) isn't true g(0) isn't even defined!

We can move the "starting line"

Change the base case, and then update the IH to have the smallest value of k assume just the base case.

Setup

- Let P(n) be "g(n) is even."
 - We show P(n) for all $n \ge 2$ by induction on n.
- Base Case (n = 2): g(n) = 2 by definition. 2 is even, so we have P(2).
- Inductive Hypothesis: Suppose P(k) holds for an arbitrary $k \ge 2$.
- Inductive Step: We show P(k+1). Consider g(k+1). By definition of $g(\cdot)$, $g(k+1) = g(k)^2 + 3g(k)$. By inductive hypothesis, g(k) is even, so it equals 2j for some integer j. Plugging in we have:

$$g(k+1) = (2j)^2 + 3(2j) = 2(2j^2) + 2(3j) = 2(2j^2 + 3j).$$

- Since j is an integer, $2j^2 + 3j$ is also an integer, and g(k + 1) is even.
- Therefore, P(n) holds for all $n \ge 2$ by the principle of induction.

Making Induction Proofs Pretty

All of our induction proofs will come in 5 easy(?) steps!

- 1. Define P(n). State that your proof is by induction on n.
- 2. Base Case: Show P(b) i.e. show the base case
- 3. Inductive Hypothesis: Suppose P(k) for an arbitrary $k \ge b$.
- 4. Inductive Step: Show P(k + 1) (i.e. get $P(k) \rightarrow P(k + 1)$)
- 5. Conclude by saying P(n) is true for all $n \ge b$ by the principle of induction.

Let's Try Another Induction Proof

Fundamental Theorem of Arithmetic

Every positive integer greater than 1 has a unique prime factorization.

Uniqueness is hard. Let's just show existence.

I.e.

Claim: Every positive integer greater than 1 can be written as a product of primes.

Induction on Primes.

Let P(i) be "i can be written as a product of primes."

We show P(n) for all $n \ge 2$ by induction on n.

- Base Case (n = 2): 2 is a product of just itself. Since 2 is prime, it is written as a product of primes.
- Inductive Hypothesis: Suppose P(k) holds for some integer $k \geq 2$.

Inductive Step:

Case 1, k + 1 is prime: then k + 1 is automatically written as a product of primes.

Therefore P(k+1).

P(n) holds for all $n \ge 2$ by the principle of induction.

We're Stuck

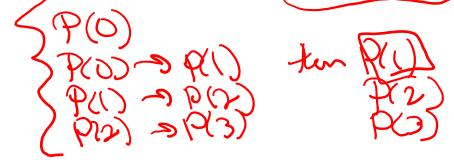
We can divide k+1 up into smaller pieces (say s,t such that st=k+1 with $2 \le s < k+1$ and $2 \le t < k+1$

Is P(s) true? Is P(t) true?

I mean...it would be...

But in the inductive step we don't have it...

Let's add it to our inductive hypothesis.



Induction on Primes

Let P(i) be "i can be written as a product of primes."

We show P(n) for all $n \ge 2$ by induction on n.

Base Case (n = 2): 2 is a product of just itself. Since 2 is prime, it is written as a product of primes.

Inductive Hypothesis:

Inductive Step:

Case 1, k + 1 is prime: then k + 1 is automatically written as a product of primes.

Case 2, k + 1 is composite:

Therefore P(k + 1).

P(n) holds for all $n \ge 2$ by the principle of induction.

Induction on Primes

Let P(i) be "i can be written as a product of primes."

We show P(n) for all $n \ge 2$ by induction on n.

Base Case (n = 2): 2 is a product of just itself. Since 2 is prime, it is written as a product of primes.

Inductive Hypothesis: Suppose P(2), ..., P(k) hold for some integer $k \geq 2$.

Inductive Step:

Case 1, k + 1 is prime: then k + 1 is automatically written as a product of primes.

Case 2, k+1 is composite. We can write k+1=st for s,t nontrivial divisors (i.e. $2 \le s < k+1$ and $2 \le t < k+1$). By inductive hypothesis, we can write s as a product of primes $q_1 \cdots q_\ell$. Multiplying these representations, $k+1=p_1\cdots p_j\cdot q_1\cdots q_\ell$, which is a product of primes.

Therefore P(k + 1).

P(n) holds for all $n \geq 2$ by the principle of induction.

Strong Induction

That hypothesis where we assume P(base case), ..., P(k) instead of just P(k) is called a strong inductive hypothesis.

Strong induction is the same fundamental idea as weak ("regular") induction.

```
P(0) is true.

And P(0) 	o P(1), so P(1).

And P(1) 	o P(2), so P(2).

And P(2) 	o P(3), so P(3).

And P(3) 	o P(4), so P(4).

...

P(0) is true.

And P(0) 	o P(1), so P(1).

And P(0) 	o P(1), so P(1).

And P(0) 	o P(1), so P(2).

And P(1) 	o P(2), so P(2).

...
```

Making Induction Proofs Pretty

All of our **strong** induction proofs will come in 5 easy(?) steps!

- 1. Define P(n). State that your proof is by induction on n.
- 2. Base Case: Show P(b) i.e. show the base case
- 3. Inductive Hypothesis: Suppose $P(b) \land \cdots \land P(k)$ for an arbitrary $k \ge b$.
- 4. Inductive Step: Show P(k+1) (i.e. get $[P(b) \land \cdots \land P(k)] \rightarrow P(k+1)$)
- 5. Conclude by saying P(n) is true for all $n \ge b$ by the principle of induction.

Strong Induction vs. Weak Induction

Think of strong induction as "my recursive call might be on LOTS of smaller values" (like mergesort – you cut your array in half)

Think of weak induction as "my recursive call is always on one step smaller."

Practical advice:

A strong hypothesis isn't wrong when you only need a weak one (but a weak one is wrong when you need a strong one). Some people just always write strong hypotheses. But it's easier to typo a strong hypothesis.

Robbie leaves a blank spot where the IH is, and fills it in after the step.

Practical Advice

How many base cases do you need?

Always at least one.

If you're analyzing recursive code or a recursive function, at least one for each base case of the code/function.

If you always go back s steps, at least s consecutive base cases.

Enough to make sure every case is handled.

Let's Try Another! Stamp Collecting

I have 4 cent stamps and 5 cent stamps (as many as I want of each). Prove that I can make exactly n cents worth of stamps for all $n \ge 12$.

Try for a few values.

Then think...how would the inductive step go?

Stamp Collection (attempt)

Define P(n) I can make n cents of stamps with just 4 and 5 cent stamps.

We prove P(n) is true for all $n \ge 12$ by induction on n.

Base Case:

12 cents can be made with three 4 cent stamps.

Inductive Hypothesis Suppose [maybe some other stuff and] P(k), $k \ge 12$. Inductive Step:

We want to make k+1 cents of stamps. By IH we can make k-3 cents exactly with stamps. Adding another 4 cent stamp gives exactly k+1 cents.

Stamp Collection

Is the proof right?

How do we know P(13)

We're not the base case, so our inductive hypothesis assumes P(12), and then we say if P(9) then P(13).

Wait a second....

If you go back s steps every time, you need s base cases.

Or else the first few values aren't proven.

Stamp Collection

Define P(n) I can make n cents of stamps with just 4 and 5 cent stamps.

We prove P(n) is true for all $n \ge 12$ by induction on n.

Base Case:

12 cents can be made with three 4 cent stamps.

13 cents can be made with two 4 cent stamps and one 5 cent stamp.

14 cents can be made with one 4 cent stamp and two 5 cent stamps.

15 cents can be made with three 5 cent stamps.

Inductive Hypothesis Suppose P(12) \land P(13) $\land \cdots \land$ P(k), $k \ge 15$.

Inductive Step:

We want to make k+1 cents of stamps. By IH we can make k-3 cents exactly with stamps. Adding another 4 cent stamp gives exactly k+1 cents.

A good last check

After you've finished writing an inductive proof, pause.

If your inductive step always goes back s steps, you need s base cases (otherwise b+1 will go back before the base cases you've shown). And make sure your inductive hypothesis is strong enough.

If your inductive step is going back a varying (unknown) number of steps, check the first few values above the base case, make sure your cases are really covered. And make sure your IH is strong.

Making Induction Proofs Pretty

All of our induction proofs will come in 5 easy(?) steps!

- 1. Define P(n). State that your proof is by induction on n.
- 2. Base Cases: Show $P(b_{min})$, $P(b_{min+1})$... $P(b_{max})$ i.e. show the base cases
- 3. Inductive Hypothesis: Suppose $P(b_{min}) \wedge P(b_{min} + 1) \wedge \cdots \wedge P(k)$ for an arbitrary $k \geq b_{max}$. (The smallest value of k assumes **all** bases cases, but nothing else)
- 4. Inductive Step: Show P(k+1) (i.e. get $[P(b_{min} \land \cdots \land P(k))] \rightarrow P(k+1)$)
- 5. Conclude by saying P(n) is true for all $n \ge b_{min}$ by the principle of induction.

Stamp Collection, Done Wrong

Define P(n) I can make n cents of stamps with just 4 and 5 cent stamps.

We prove P(n) is true for all $n \ge 12$ by induction on n.

Base Case:

12 cents can be made with three 4 cent stamps. Inductive Hypothesis Suppose P(k), $k \ge 12$.

Inductive Step:

We want to make k+1 cents of stamps. By IH we can make k cents exactly with stamps. Replace one of the 4 cent stamps with a 5 cent stamp.

P(n) holds for all n by the principle of induction.

Stamp Collection, Done Wrong

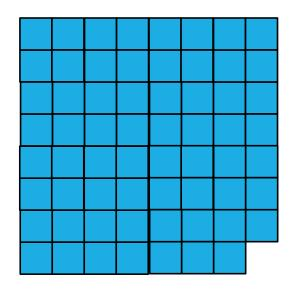
What if the starting point doesn't have any 4 cent stamps? Like, say, 15 cents = 5+5+5.

Even more practice



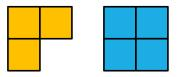
I've got a bunch of these 3 piece tiles.

I want to fill a $2^n x 2^n$ grid $(n \ge 1)$ with the pieces, except for a 1x1 spot in a corner.



Gridding

Base Case: n = 1



Inductive hypothesis: Suppose you can tile a $2^k x 2^k$ grid, except for a corner.

