

CSE 311 Autumn 2023 Lecture 15

Announcements

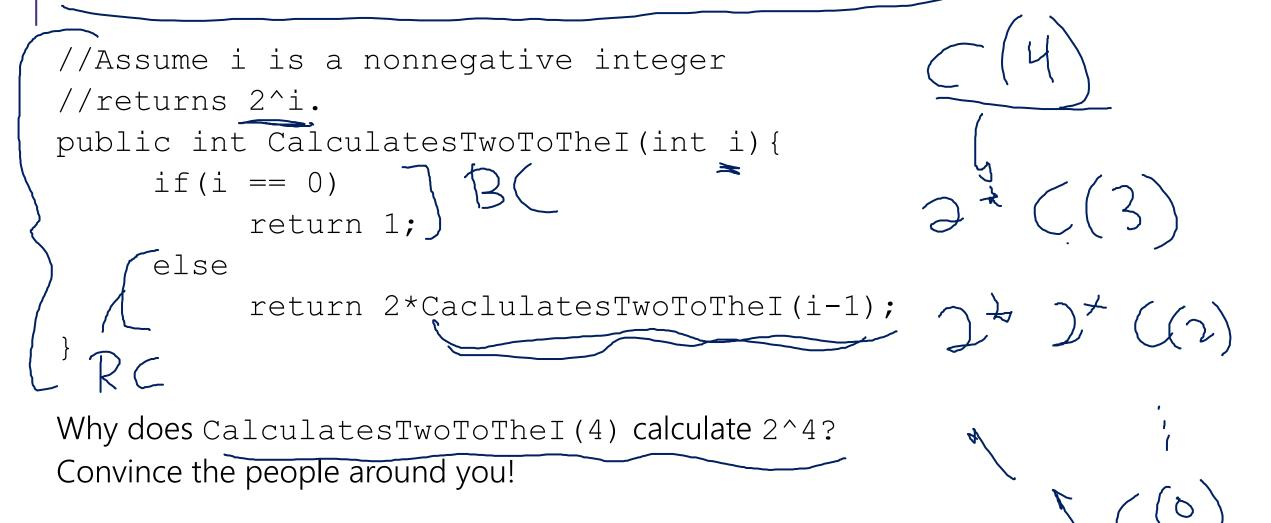
We inadvertently posted drafts of the HW5 solutions on the webpage over the weekend. We're going to leave them up so everyone is on equal footing. (Replacing just Part 2 problems tomorrow).

They were drafts. Some solutions are still sketchy 4e was written for directions that didn't allow the number theory reference sheet Likely some arithmetic errors, formatting errors, etc. lurking.

We're really going to grade what you submit.

For the proofs, we expect writeups will still differ between students (just like when you write code independently, some things come out differently) [For, e.g., the gcd calculations, we know independent solutions may end up looking identical]

How do we know recursion works?



How do we know recursion works? Something like this: $C(4) = 16^7$

Well, as long as CalculatesTwoToTheI(3) = 8, we get 16... Which happens as long as CalculatesTwoToTheI(2) = 4 Which happens as long as CalculatesTwoToTheI(1) = 2 Which happens as long as CalculatesTwoToTheI(0) = 1 And it is! Because that's what the base case says.

How do we know recursion works?

There's really only two cases.

The Base Case is Correct

CalculatesTwoToTheI(0) = 1 (which it should!)

And that means CalculatesTwoToTheI(1) = 2, (like it should)

And that means CalculatesTwoToTheI(2) = 4, (like it should)

And that means CalculatesTwoToTheI(3) = 8, (like it should)

_And that means CalculatesTwoToTheI(4) = 16, (like it should)

IF the recursive call we make is correct THEN our value is correct.

How do we know recursion works?

The code has two big cases,

So our proof had two big cases

"The base case of the code produces the correct output"

"IF the calls we rely on produce the correct output THEN the current call produces the right output"

A bit more formally...

"The base case of the code produces the correct output"

"IF the calls we rely on produce the correct output THEN the current call produces the right output"

Let P(i) be "CalculatesTwoToTheI(i) returns 2^{i} ." How do we know P(4)? P(0) is true. And $P(0) \rightarrow P(1)$, so P(1)And $P(1) \rightarrow \overline{P(2)}$, so \overline{P} And $P(2) \rightarrow P(3)$, so P And $P(3) \rightarrow P(4)$, so

A bit more formally...

This works alright for P(4).

What about <u>P(1000)</u>? P(100000000)?

At this point, we'd need to show that implication $P(k) \rightarrow P(k + 1)$ for A BUNCH of values of k.

But the code is the same each time.

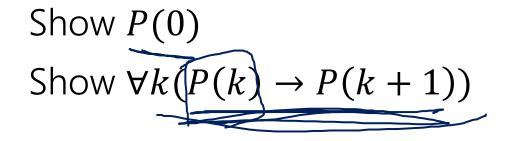
And so was the argument!

We should instead show $\forall k[P(k) \rightarrow P(k+1)]$.

Induction

Your new favorite proof technique!

How do we show $\forall n, P(n)? \sim$



Induction

So P(k+1) holds

//Assume i is a nonnegative integer public int CalculatesTwoToTheI(int i) { if(i == 0)return 🍲 🚽 return 2*CaclulatesTwoToTheI(i-1) Let P(i) be "CalculatesTwoToTheI(i) returns 2^{i} ." Note that if the input i is 0, then the if-statement evaluates to true, and $1 = 2^0$ is returned, so P(0) is true. Suppose P(k) holds for an arbitrary $k \ge 0$. Consider the code run on k + 1. Since $k \ge 0$, k + 1 > 0 and we are in the else

branch. By inductive hypothesis, CalculatesTwoToTheI(k) returns 2^k , so the code run on k+1 returns $2 \cdot 2^k = 2^{k+1}$.

Therefore P(n) holds for all $n \ge 0$ by the principle of induction.

Making Induction Proofs Pretty

Let P(i) be the predicate "CalculatesTwoToTheI(i) returns 2^{i} ." We prove P(n) holds for all $n \in \mathbb{N}$ by induction on n.

Base Case (i = 0) Note that if the input i is 0, then the if-statement evaluates to true, and $1 = 2^{0}$ is returned, so P(0) is true.

Inductive Hypothesis: Suppose P(k) holds for an arbitrary $k \ge 0$.

Inductive Step: Since $k \ge 0, k + 1 \ge 1$, so the code goes to the recursive case. We will return $2 \cdot CalculatesTwoToTheI(k)$. By Inductive Hypothesis,

CalculatesTwoToTheI(k) = 2^k . Thus we return $2 \cdot 2^k = 2^{k+1}$.

So P(k + 1) holds.

Therefore P(n) holds for all $n \ge 0$ by the principle of induction.

Making Induction Proofs Pretty

- All of our induction proofs will come in 5 easy(?) steps! 1. Define P(n). State that your proof is by induction on n.
- \rightarrow 2. Show P(0) i.e. show the base case
- / 3. Suppose P(k) for an arbitrary k.
 - $\int 4. \text{ Show } P(k+1) \text{ (i.e. get } P(k) \rightarrow P(k+1))$

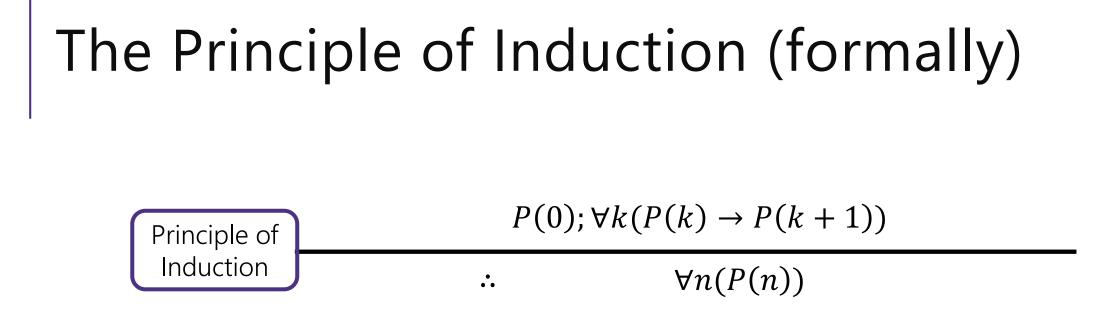
 \int 5. Conclude by saying P(n) is true for all n by induction.

Some Other Notes

Always state where you use the inductive hypothesis when you're using it in the inductive step.

It's usually the key step, and the reader really needs to focus on it.

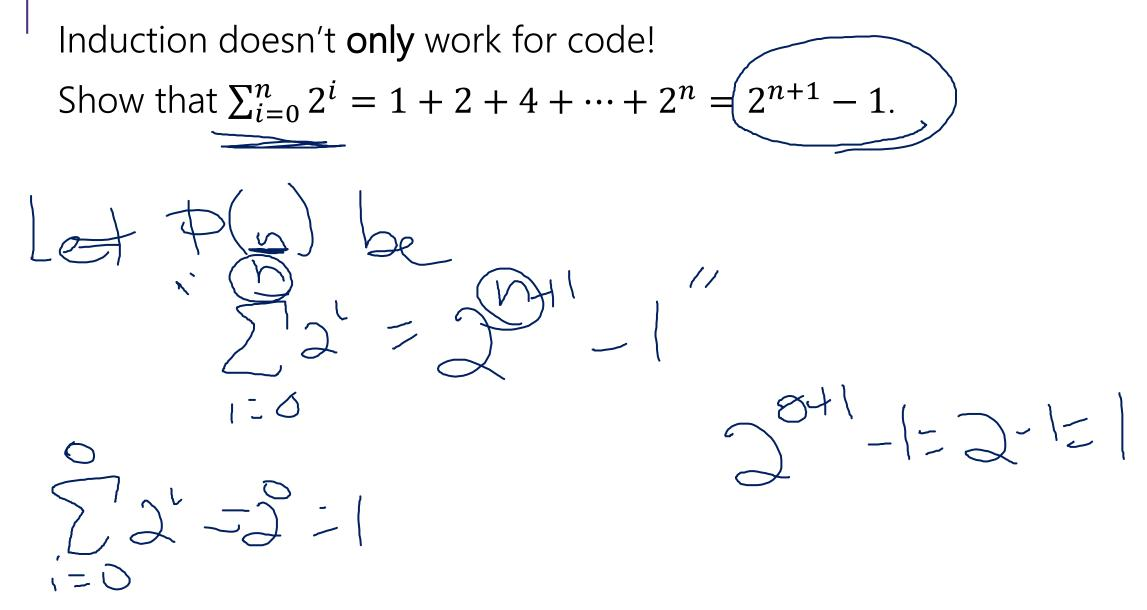
Be careful about what values you're assuming the Inductive Hypothesis for – the smallest possible value of k should assume the base case but (nothing more.



Informally: if you knock over one domino, and every domino knocks over the next one, then all your dominoes fell over.



More Induction



More Induction

Induction doesn't **only** work for code!

Show that $\sum_{i=0}^{n} 2^{i} = 1 + 2 + 4 + \dots + 2^{n} = 2^{n+1} - 1$.

Let $P(n) = \sum_{i=0}^{n} 2^{i} = 2^{n+1} - 1$."

We show P(n) holds for all $n \in \mathbb{N}$ by induction on n.

Base Case (

Inductive Hypothesis:

Inductive Step:

P(n) holds for all $n \ge 0$ by the principle of induction.

More Induction

Induction doesn't **only** work for code!

Show that $\sum_{i=0}^{n} 2^{i} = 1 + 2 + 4 + \dots + 2^{n} = 2^{n+1} - 1$.

Let $P(n) = \sum_{i=0}^{n} 2^{i} = 2^{n+1} - 1$."

We show P(n) holds for all $n \in \mathbb{N}$ by induction on n.

Base Case $(n = 0) \sum_{i=0}^{0} 2^{i} = 1 = 2 - 1 = 2^{0+1} - 1$. Inductive Hypothesis: Suppose P(k) holds for an arbitrary $k \ge 0$.

Inductive Step: We show P(k + 1). Consider the summation $\sum_{i=0}^{k+1} 2^i = 2^{k+1} + \sum_{i=0}^{k} 2^i = 2^{k+1} + 2^{k+1} - 1$, where the last step is by IH.

Simplifying, we get: $\sum_{i=0}^{k+1} 2^i = 2^{k+1} + 2^{k+1} - 1 = 2 \cdot 2^{k+1} - 1 = 2^{(k+1)+1} - 1$.

P(n) holds for all $n \ge 0$ by the principle of induction.

