# 3. Discrete Probability



CSE 312
Autumn 2013
W.L. Ruzzo



## Probability theory:

"an aberration of the intellect"

and

"ignorance coined into science"

John Stuart Mill

# Change to Syllabus

Introducing: The Daily Puzzler

One short problem

Due at start of lecture, MWF

Due 10/4: What is the probability of getting "2 pairs" when dealt 5 cards in poker?

(will be on web later today)

#### sample spaces

**Sample space:** S is the set of all possible outcomes of an experiment (often  $\Omega$  in text books—Greek uppercase omega)

```
Coin flip: S = \{Heads, Tails\}
```

Flipping two coins: 
$$S = \{(H,H), (H,T), (T,H), (T,T)\}$$

Roll of one 6-sided die:  $S = \{1, 2, 3, 4, 5, 6\}$ 

# emails in a day:  $S = \{x : x \in \mathbb{Z}, x \ge 0\}$ 

YouTube hrs. in a day:  $S = \{x : x \in R, 0 \le x \le 24 \}$ 

#### **Events:** $\mathbf{E} \subseteq \mathbf{S}$ is an arbitrary subset of the sample space

Coin flip is heads:  $E = \{Head\}$ 

At least one head in 2 flips:  $E = \{(H,H), (H,T), (T,H)\}$ 

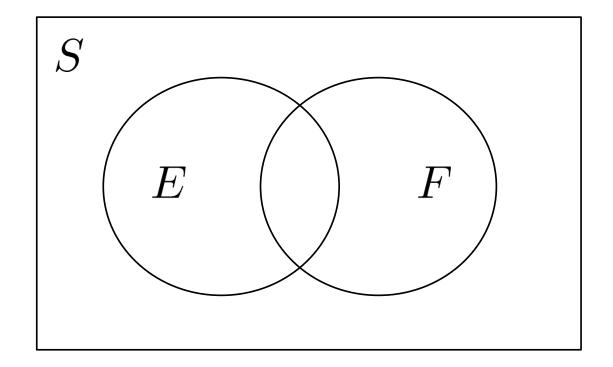
Roll of die is odd:  $E = \{1, 3, 5\}$ 

# emails in a day < 20:  $E = \{ x : x \in Z, 0 \le x < 20 \}$ 

# emails in a day is prime:  $E = \{ 2, 3, 5, 7, 11, 13, ... \}$ 

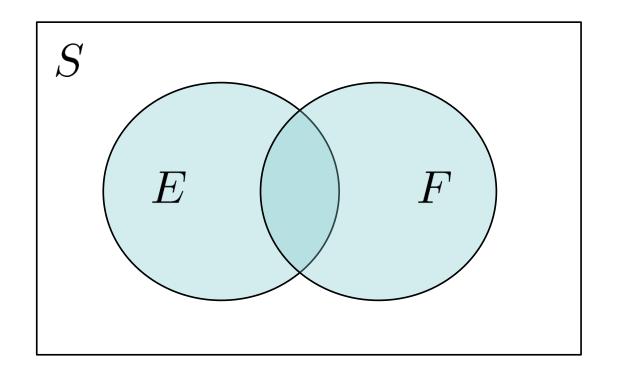
Wasted day (>5 YT hrs):  $E = \{x : x \in R, x > 5\}$ 

## E and F are events in the sample space S



#### E and F are events in the sample space S

Event "E OR F", written  $E \cup F$ 

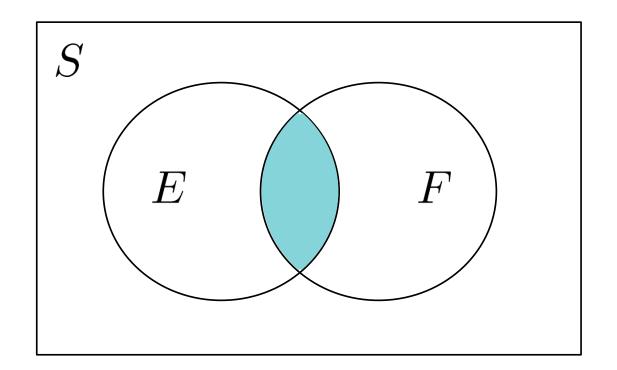


$$S = \{1,2,3,4,5,6\}$$
 outcome of one die roll

$$E = \{1,2\}, F = \{2,3\}$$
  
 $E \cup F = \{1,2,3\}$ 

#### E and F are events in the sample space S

Event "E AND F", written E  $\cap$  F or EF

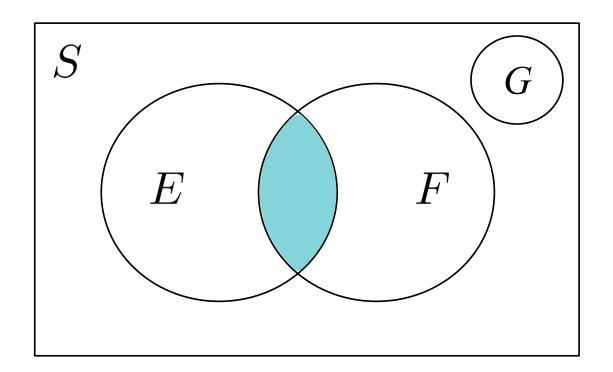


$$S = \{1,2,3,4,5,6\}$$
 outcome of one die roll

$$E = \{1,2\}, F = \{2,3\}$$
  
 $E \cap F = \{2\}$ 

#### E and F are events in the sample space S

 $EF = \emptyset \Leftrightarrow E,F$  are "mutually exclusive"

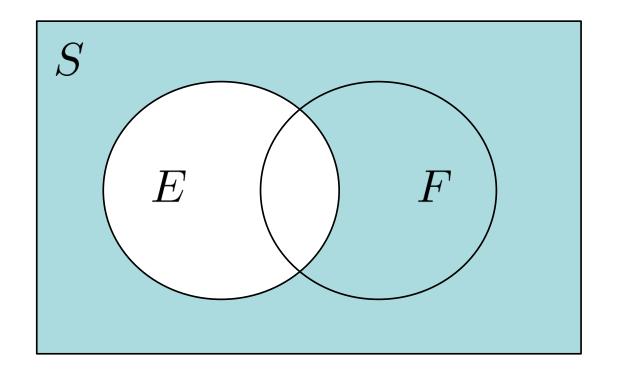


 $S = \{1,2,3,4,5,6\}$  outcome of one die roll

$$E = \{1,2\}, F = \{2,3\}, G = \{5,6\}$$
  
 $EF = \{2\}, not mutually$   
exclusive, but E,G and F,G are

#### E and F are events in the sample space S

Event "not E," written  $\overline{E}$  or  $\neg E$ 



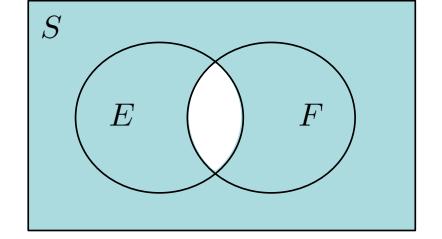
 $S = \{1,2,3,4,5,6\}$  outcome of one die roll

$$E = \{1, 2\} \quad \neg E = \{3, 4, 5, 6\}$$

## DeMorgan's Laws

$$\overline{E \cup F} = \bar{E} \cap \bar{F}$$

$$\overline{E \cap F} = \bar{E} \cup \bar{F}$$



Intuition: Probability as the relative frequency of an event

 $Pr(E) = \lim_{n\to\infty} (\# \text{ of occurrences of } E \text{ in n trials})/n$ 

Axiom I (Non-negativity):  $0 \le Pr(E)$ 

Axiom 2 (Normalization): Pr(S) = I

#### Axiom 3 (Additivity):

If E and F are mutually exclusive (EF =  $\emptyset$ ), then

$$Pr(E \cup F) = Pr(E) + Pr(F)$$

For any sequence  $E_1, E_2, ..., E_n$  of mutually exclusive events,

$$\Pr\left(\bigcup_{i=1}^n E_i\right) = \Pr(E_1) + \dots + \Pr(E_n)$$

## implications of axioms

$$Pr(\overline{E}) = I - Pr(E)$$
 $I = Pr(S) = Pr(E \cup \overline{E}) = Pr(E) + Pr(\overline{E})$ 

If  $E \subseteq F$ , then  $Pr(E) \leq Pr(F)$ 
 $Pr(F) = Pr(E) + Pr(F - E) \geq Pr(E)$ 
 $Pr(E \cup F) = Pr(E) + Pr(F) - Pr(EF)$ 
inclusion-exclusion
 $Pr(E) \leq I$ 
exercise

And many others

#### equally likely outcomes

Simplest case: sample spaces with equally likely outcomes.

Coin flips:  $S = \{Heads, Tails\}$ 

Flipping two coins:  $S = \{(H,H),(H,T),(T,H),(T,T)\}$ 

Roll of 6-sided die:  $S = \{1, 2, 3, 4, 5, 6\}$ 

$$Pr(each outcome) = \frac{1}{|S|}$$

In that case,

$$Pr(E) = \frac{\text{number of outcomes in } E}{\text{number of outcomes in } S} = \frac{|E|}{|S|}$$

Why? Axiom 3 plus fact that E = union of singletons in E

## Roll two 6-sided dice. What is Pr(sum of dice = 7)?


$$S = \{(1,1), (1,2), (1,3), (1,4), (1,5), (1,6), (2,1), (2,2), (2,3), (2,4), (2,5), (2,6), (3,1), (3,2), (3,3), (3,4), (3,5), (3,6), (4,1), (4,2), (4,3), (4,4), (4,5), (4,6), (5,1), (5,2), (5,3), (5,4), (5,5), (5,6), (6,1), (6,2), (6,3), (6,4), (6,5), (6,6)\}$$

Side point: *S* is small; can write out explicitly, but how would you visualize the analogous problem with 10<sup>3</sup>-sided dice?

$$E = \{ (6,1), (5,2), (4,3), (3,4), (2,5), (1,6) \}$$

$$Pr(sum = 7) = |E|/|S| = 6/36 = 1/6.$$

## twinkies and ding dongs



4 Twinkies and 3 DingDongs in a bag. 3 drawn. What is Pr(one Twinkie and two DingDongs drawn)?

Ordered: (S ordered triple with 3 of 7 distinguishable objects)

- Pick 3, one after another:  $|S| = 7 \cdot 6 \cdot 5 = 210$
- Pick Twinkie as either 1<sup>st</sup>, 2<sup>nd</sup>, or 3<sup>rd</sup> item:

$$|E| = (4 \cdot 3 \cdot 2) + (3 \cdot 4 \cdot 2) + (3 \cdot 2 \cdot 4) = 72$$

• Pr(ITwinkie and 2 DingDongs) = 72/210 = 12/35.

Unordered: (S unordered triple with 3 of 7 distinguishable objects)

- Grab 3 at once:  $|S| = {7 \choose 3} = 35$
- $|E| = \binom{4}{1} \binom{3}{2} = 12$
- Pr(ITwinkie and 2 DingDongs) = 12/35.

Exercise: a 3<sup>rd</sup> way – S is ordered list of 7, E is "I<sup>st</sup> 3 OK"; same answer?



#### birthdays

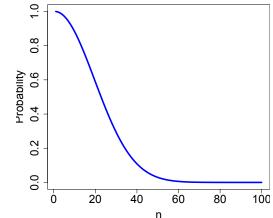
What is the probability that, of n people, none share the same birthday?

```
|S| = (365)^n

|E| = (365)(364)(363)\cdots(365-n+1)

Pr(no matching birthdays) = |E|/|S|

= (365)(364)...(365-n+1)/(365)^n
```



Some values of n...

n = 23: Pr(no matching birthdays) < 0.5

n = 77: Pr(no matching birthdays) < 1/5000

n = 100: Pr(no matching birthdays) < 1/3,000,000

n = 150: Pr(...) < 1/3,000,000,000,000

$$n = 366$$
?

$$Pr = 0$$

Above formula gives this, since

$$(365)(364)...(365-n+1)/(365)^n == 0$$

when n = 366 (or greater).

Even easier to see via pigeon hole principle.

What is the probability that, of n people, none share

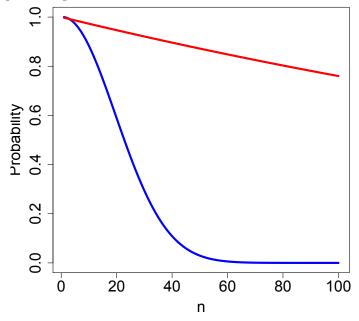
the same birthday as you?

$$|S| = (365)^n$$

$$|E| = (364)^n$$

Pr(no birthdays = yours)

 $= |E|/|S| = (364)^n/(365)^n$ 



Some values of n...


n = 23: Pr(no matching birthdays)  $\approx 0.9388$ 

n = 77: Pr(no matching birthdays)  $\approx 0.8096$ 

n = 253: Pr(no matching birthdays)  $\approx 0.4995$ 

Exercise: p<sup>n</sup> is not linear, but red line looks straight. Why?

## chip defect detection



n chips manufactured, one of which is defective k chips randomly selected from n for testing

What is Pr(defective chip is in k selected chips)?

$$|\mathbf{S}| = \binom{n}{k} \qquad |\mathbf{E}| = \binom{1}{1} \binom{n-1}{k-1}$$

Pr(defective chip is among k selected chips)

$$= \frac{\binom{1}{1}\binom{n-1}{k-1}}{\binom{n}{k}} = \frac{\frac{(n-1)!}{(k-1)!(n-k)!}}{\frac{n!}{k!(n-k)!}} = \frac{k}{n}$$

n chips manufactured, one of which is defective k chips randomly selected from n for testing

What is Pr(defective chip is in k selected chips)?

## Different analysis:

- Select k chips at random by permuting all n chips and then choosing the first k.
- Let  $E_i$  = event that  $i^{th}$  chip is defective.
- Events  $E_1, E_2, ..., E_k$  are mutually exclusive
- $Pr(E_i) = I/n \text{ for } i=1,2,...,k$
- Thus Pr(defective chip is selected)

$$= Pr(E_1) + \cdots + Pr(E_k) = k/n.$$

n chips manufactured, *two* of which are defective k chips randomly selected from n for testing

What is Pr(a defective chip is in k selected chips)?

$$|S| = {n \choose k} |E| = (I \text{ chip defective}) + (2 \text{ chips defective})$$
$$= {n \choose k} {n-2 \choose k-1} + {n \choose 2} {n-2 \choose k-2}$$

Pr(a defective chip is in k selected chips)

$$= \frac{\binom{2}{1}\binom{n-2}{k-1} + \binom{2}{2}\binom{n-2}{k-2}}{\binom{n}{k}}$$

n chips manufactured, *two* of which are defective k chips randomly selected from n for testing

What is Pr(a defective chip is in k selected chips)?

Another approach:

Pr(a defective chip is in k selected chips) = I-Pr(none) Pr(none):

$$|S| = {n \choose k}, |E| = {n-2 \choose k}, Pr(\text{none}) = \frac{{n-2 \choose k}}{{n \choose k}}$$

Pr(a defective chip is in k selected chips) =  $1 - \frac{\binom{n-2}{k}}{\binom{n}{k}}$  (Same as above? Check it!)

## poker hands



5 card poker hands (ordinary 52 card deck, no jokers etc.) flush, I pair, 3 of a kind, 2 pairs, full house, ...

#### Sample Space?


Imagine sorted tableau of cards, pick 5:

$$|S| = {52 \choose 5}$$

#### any straight in poker

Consider 5 card poker hands.

A "straight" is 5 consecutive rank cards ignoring suit (Ace




low or high, but not both. E.g., A,2,3,4,5 or I0,J,Q,K,A)

What is Pr(straight)?

S as on previous slide, 
$$|S| = {52 \choose 5}$$
 What's E?

E = Pick a col A, 2, ... 10, then 1 of 4 in next 5 cols (wrapping  $K \rightarrow A$ )

## card flipping



52 card deck. Cards flipped one at a time.

After first ace (of any suit) appears, consider next card

Pr(next card = ace of spades) < Pr(next card = 2 of clubs)?

Maybe, Maybe Not ...

S = all permutations of 52 cards, |S| = 52!

Event 1: Next = Ace of Spades.

Remove A♠, shuffle remaining 51 cards, add A♠ after first Ace

 $|E_1| = 51!$  (only I place  $A \triangleq$  can be added)

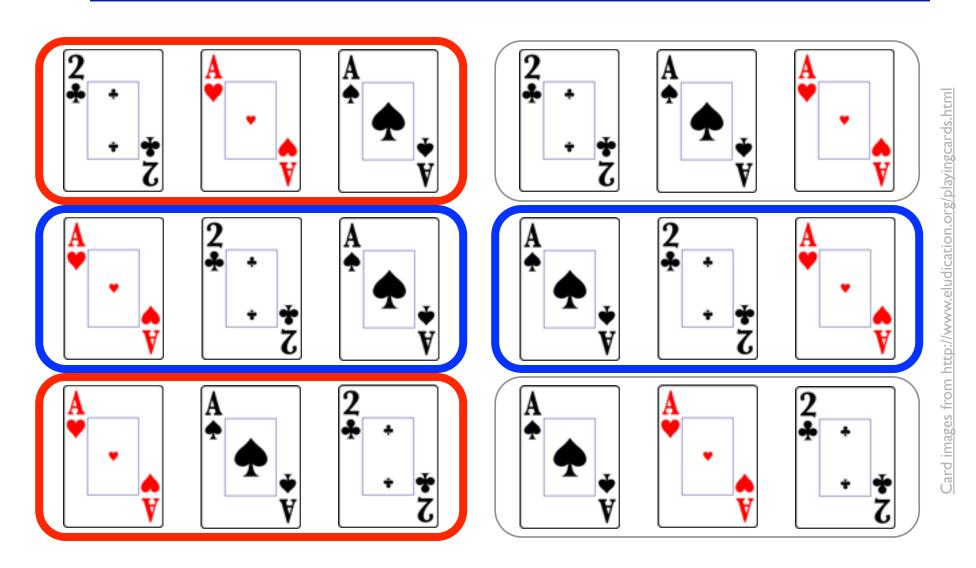
Event 2: Next = 2 of Clubs

Do the same thing with  $2\clubsuit$ ;  $E_1$  and  $E_2$  have same size

So, 
$$Pr(E_1) = Pr(E_2) = 51!/52! = 1/52$$

## Ace of Spades: 2/6

## 2 of Clubs: 2/6



Theory is the same for a 3-card deck; Pr = 2!/3! = 1/3

## hats



#### hats

n persons at a party throw hats in middle, select at random. What is Pr(no one gets own hat)?

Pr(no one gets own hat) =
I - Pr(someone gets own hat)

Pr(someone gets own hat) = Pr( $\bigcup_{i=1}^{n} E_i$ ), where  $E_i$  = event that person i gets own hat

$$Pr(\bigcup_{i=1}^{n} E_i) = \sum_{i} P(E_i) - \sum_{i < j} Pr(E_i E_j) + \sum_{i < j < k} Pr(E_i E_j E_k) \dots$$

## hats: sample space

Visualizing the sample space S:

People:

$P_1$	$P_2$	$P_3$	$P_4$	$P_5$
$H_4$	$H_2$	H <sub>5</sub>	$H_1$	$H_3$

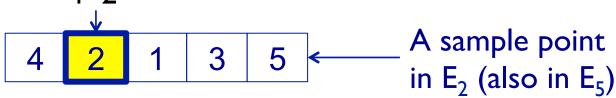


I.e., a sample point is a permutation  $\pi$  of I, ..., n

$$|S| = n!$$

#### hats: events

$$E_i$$
 = event that person i gets own hat:  $\pi(i) = i$ 



## Counting single events:

$$\begin{array}{c|c} i=2 \\ \hline ? & ? & ? \\ \hline \end{array}$$
 All points in  $E_2$ 

$$|E_i| = (n-1)!$$
 for all i

## Counting pairs:

$$E_i E_j : \pi(i) = i \& \pi(j) = j$$

$$|E_i E_i| = (n-2)!$$
 for all i, j

All points in 
$$E_2 \cap E_5$$

n persons at a party throw hats in middle, select at random. What is Pr(no one gets own hat)?

 $E_i$  = event that person i gets own hat

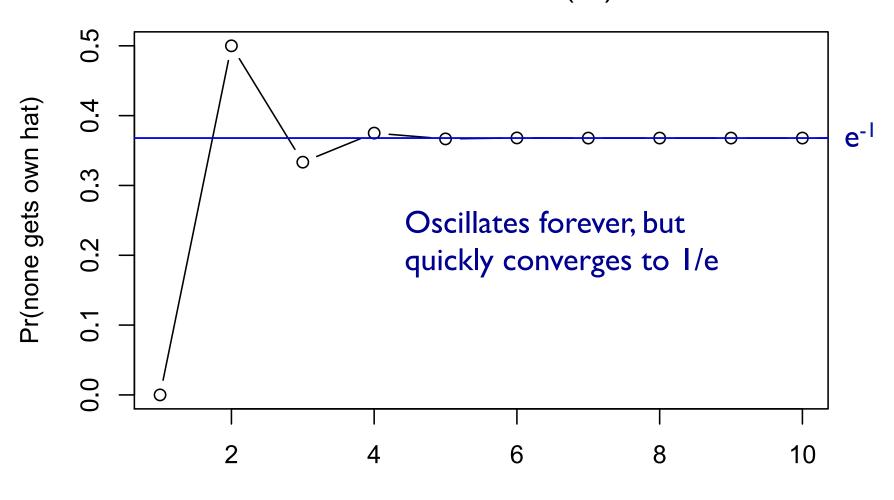
$$Pr(\bigcup_{i=1}^{n} E_i) = \sum_{i} P(E_i) - \sum_{i < j} Pr(E_i E_j) + \sum_{i < j < k} Pr(E_i E_j E_k) \dots$$

Pr(k fixed people get own back) = (n-k)!/n!

$$\binom{n}{k}$$
 times that =  $\frac{n!}{k!(n-k)!} \frac{(n-k)!}{n!} = 1/k!$ 

Pr(none get own) = I-Pr(some do) = 
$$I - I/I! + I/2! - I/3! + I/4! ... + (-I)^n/n! \approx I/e \approx .37$$

Pr(none get own) = I - Pr(some do) =  $I - I + I/2! - I/3! + I/4! ... + (-I)^n/n! \approx e^{-I} \approx .37$ 



n

Sample spaces

Visualize!

**Events** 

Set theory

**Axioms** 

Simple identities

Equally likely outcomes (counting)

Examples

All good for building your skills

Birthdays is particularly important for applications

Hats is important as example of inclusion/exclusion