CSE 312

Foundations of Computing II

Lecture 5: Intro to Discrete Probability

Announcement

- PSet 1 due tonight
- PSet 2 posted before quiz section tomorrow, due next Wednesday

Agenda

- Events
- Probability
- Equally Likely Outcomes
- Probability Axioms and Beyond Equally Likely Outcomes
- Another Example

Probability

- We want to model a process that is not deterministic.
 - i.e., outcome not determined a-priori
 - E.g. throwing dice, flipping a coin...
 - We want to numerically measure likelihood of outcomes = probability.
 - We want to make complex statements about these likelihoods.
- We will not argue <u>why</u> a certain physical process realizes the probabilistic model we study
 - Why is the outcome of the coin flip really "random"?
- First part of class: "Discrete" probability theory
 - Experiment with finite / discrete set of outcomes.
 - Will explore countably infinite and continuous outcomes later

Sample Space

Definition. A sample space Ω is the set of all possible outcomes of an experiment.

Examples:

- Single coin flip: $\Omega = \{H, T\}$
- Two coin flips: $\Omega = \{HH, HT, TH, TT\}$
- Roll of a die: $\Omega = \{1, 2, 3, 4, 5, 6\}$

Events

Definition. An event $E \subseteq \Omega$ is a subset of possible outcomes.

Examples:

- Getting at least one head in two coin flips: $E = \{HH, HT, TH\}$
- Rolling an even number on a die : $E = \{2, 4, 6\}$

Definition. Events E and F are mutually exclusive if $E \cap F = \emptyset$ (i.e., E and F can't happen at same time)

Examples:

• For dice rolls: If $E = \{2, 4, 6\}$ and $F = \{1, 5\}$, then $E \cap F = \emptyset$

Example: 4-sided Dice

Suppose I roll blue and red 4-sided dice. Let D1 be the value of the blue die and D2 be the value of the red die. To the right is the sample space (possible outcomes).

Die 1 (D1)

What outcomes match these events?

A.
$$D1 = 1$$

B.
$$D1 + D2 = 6$$

C.
$$D1 = 2 * D2$$

	1	2	3	4
1	(1, 1)	(1, 2)	(1, 3)	(1, 4)
2	(2, 1)	(2, 2)	(2, 3)	(2, 4)
3	(3, 1)	(3, 2)	(3, 3)	(3, 4)
4	(4, 1)	(4, 2)	(4, 3)	(4, 4)

Example: 4-sided Dice

Suppose I roll blue and red 4-sided dice. Let D1 be the value of the blue die and D2 be the value of the red die. To the right is the sample space (possible outcomes).

What outcomes match these events?

A. D1 = 1
$$A = \{(1,1), (1,2), (1,3), (1,4)\}$$

B.
$$D1 + D2 = 6$$
 Die 1 (D1)
$$B = \{(2,4), (3,3), (4,2)\}$$

C. D1 = 2 * D2
$$C = \{(2, 1), (4, 2)\}$$

	1	2	3	4
1	(1, 1)	(1, 2)	(1, 3)	(1, 4)
2	(2, 1)	(2, 2)	(2, 3)	(2, 4)
3	(3, 1)	(3, 2)	(3, 3)	(3, 4)
4	(4, 1)	(4, 2)	(4, 3)	(4, 4)

Example: 4-sided Dice, Mutual Exclusivity

Are *A* and *B* mutually exclusive? How about *B* and *C*?

https://pollev.com/stefanotessaro617

A & B	B & C
(a) Yes	Yes
(b) Yes	No
(c) No	Yes
(d) No	No

A. D1 = 1
$$A = \{(1,1), (1,2)(1,3), (1,4)\}$$

B. D1 + D2 = 6
$$B = \{(2,4), (3,3)(4,2)\}$$
Die 1 (D1)

C. D1 = 2 * D2
$$C = \{(2,1), (4,2)\}$$

	1	2	3	4
1	(1, 1)	(1, 2)	(1, 3)	(1, 4)
2	(2, 1)	(2, 2)	(2, 3)	(2, 4)
3	(3, 1)	(3, 2)	(3, 3)	(3, 4)
4	(4, 1)	(4, 2)	(4, 3)	(4, 4)

Agenda

- Events
- Probability
- Equally Likely Outcomes
- Probability Axioms and Beyond Equally Likely Outcomes
- More Examples

Idea: Probability

A **probability** is a number (between 0 and 1) describing how likely a particular outcome will happen.

Will define a function

$$\mathbb{P}:\Omega\to[0,1]$$

that maps outcomes $\omega \in \Omega$ to probabilities.

– Alternative notations: $\mathbb{P}(\omega) = P(\omega) = \Pr(\omega)$

Most written formal CS, math, or stats uses \mathbb{P} or \Pr but for slides we mostly use just P because it is easiest to read

Example – Coin Tossing

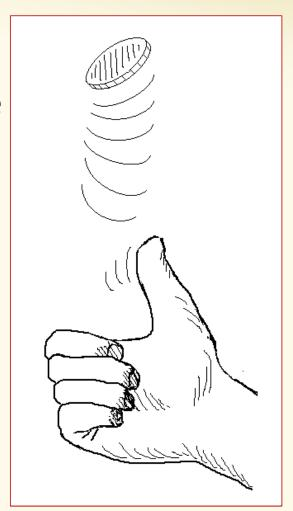
Imagine we toss <u>one</u> coin – outcome can be **heads** or **tails**.

$$\Omega = \{H, T\}$$

P? Depends! What do we want to model?!

Fair coin toss

$$P(H) = P(T) = \frac{1}{2} = 0.5$$



Example – Coin Tossing

Imagine we toss <u>one</u> coin – outcome can be **heads** or **tails**.

$$\Omega = \{H, T\}$$

P? Depends! What do we want to model?!

Bent coin toss (e.g., biased or unfair coin)

$$P(H) = 0.85, \qquad P(T) = 0.15$$

Probability space

Either finite or infinite countable (e.g., integers)

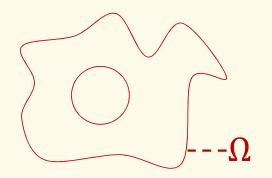
Definition. A (discrete) **probability space** is a pair (Ω, P) where:

- Ω is a set called the **sample space**.
- P is the **probability measure**, a function $P: \Omega \rightarrow [0,1]$ such that:
 - $-P(x) \ge 0$ for all $x \in \Omega$
 - $-\sum_{x\in\Omega}P(x)=1$

Some outcome must show up

The likelihood (or probability) of each outcome is non-negative.

Set of possible **elementary outcomes**



Specify Likelihood (or probability) of each **elementary outcome**

Uniform Probability Space

Definition. A <u>uniform</u> probability space is a pair

 (Ω, P) such that

$$P(x) = \frac{1}{|\Omega|}$$

for all $x \in \Omega$.

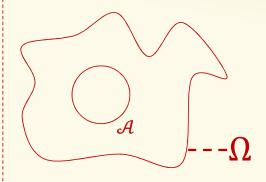
Examples:

- Fair coin $P(x) = \frac{1}{2}$
- Fair 6-sided die $P(x) = \frac{1}{6}$

Events

Definition. An **event** in a probability space (Ω, P) is a subset $\mathcal{A} \subseteq \Omega$. Its probability is

$$P(\mathcal{A}) = \sum_{\omega \in \mathcal{A}} P(\omega)$$



Abuse of notation: When the event \mathcal{A} is a set with just one outcome ω we write

$$P(\omega)$$
 instead of $P(\{\omega\})$

But that is OK, because they are equal by definition.

Don't care if the argument is an event or outcome!

Agenda

- Events
- Probability
- Equally Likely Outcomes
- Probability Axioms and Beyond Equally Likely Outcomes
- More Examples

Example: 4-sided Dice, Event Probability

Think back to 4-sided die. Suppose each die is fair.

What is the probability of event B? Pr(B) = ???

B.
$$D1 + D2 = 6$$

B. D1 + D2 = 6
$$B = \{(2,4), (3,3)(4,2)\}$$

	3	
1	6	

	1	2	3	4
1	(1, 1)	(1, 2)	(1, 3)	(1, 4)
2	(2, 1)	(2, 2)	(2, 3)	(2, 4)
3	(3, 1)	(3, 2)	(3, 3)	(3, 4)
4	(4, 1)	(4, 2)	(4, 3)	(4, 4)

Equally Likely Outcomes

If (Ω, P) is a **uniform** probability space, then for any event $E \subseteq \Omega$,

$$P(E) = \frac{|E|}{|\Omega|}$$

This follows from the definitions of the probability of an event and uniform probability spaces.

Example – Coin Tossing

Toss a coin 100 times. Each outcome is **equally likely** (and assume the outcome of one toss does not impact another).

What is the probability of seeing 50 heads?

(a)
$$\frac{1}{2}$$

(b)
$$\frac{1}{2^{50}}$$

(c)
$$\frac{\binom{100}{50}}{2^{100}}$$

(d) Not sure

https://pollev.com/stefanotessaro617

Brain Break



Agenda

- Events
- Probability
- Equally Likely Outcomes
- Probability Axioms and Beyond Equally Likely Outcomes
- More Examples

Axioms of Probability

Let Ω denote the sample space and $E, F \subseteq \Omega$ be events. Note this is applies to *any* probability space (not just uniform)

```
Axiom 1 (Non-negativity): P(E) \ge 0.

Axiom 2 (Normalization): P(\Omega) = 1.

Axiom 3 (Countable Additivity): If E and F are mutually exclusive, then P(E \cup F) = P(E) + P(F)
```

```
Corollary 1 (Complementation): P(E^c) = 1 - P(E).
Corollary 2 (Monotonicity): If E \subseteq F, P(E) \le P(F).
Corollary 3 (Inclusion-Exclusion): P(E \cup F) = P(E) + P(F) - P(E \cap F).
```

Review Probability space

Either finite or infinite countable (e.g., integers)

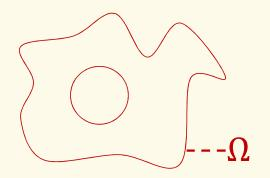
Definition. A (discrete) **probability space** is a pair (Ω, P) where:

- Ω is a set called the **sample space**.
- P is the **probability measure**, a function $P: \Omega \to \mathbb{R}$ such that:
 - $-P(x) \ge 0$ for all $x \in \Omega$
 - $-\sum_{x\in\Omega}P(x)=1$

Some outcome must show up

The likelihood (or probability) of each outcome is non-negative.

Set of possible **elementary outcomes**



Specify Likelihood (or probability) of each **elementary outcome**

Non-equally Likely Outcomes

Many probability spaces can have non-equally likely outcomes.

Biased coin



P(H) = pP(T) = 1 - p

Glued coins



$$P(HT) = P(TH) = 0.5$$

$$P(HH) = P(TT) = 0$$

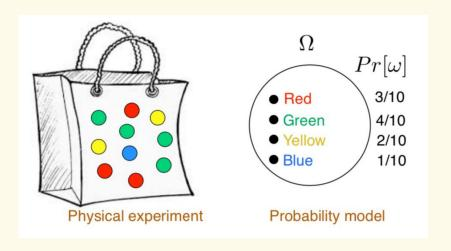
Attached coins

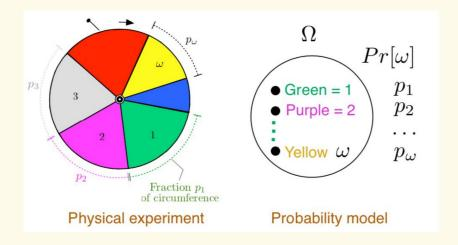


$$P(HH) = P(TT) = 0.4$$

$$P(HT) = P(TH) = 0.1$$

More Examples of Non-equally Likely Outcomes





Agenda


- Events
- Probability
- Equally Likely Outcomes
- Probability Axioms and Beyond Equally Likely Outcomes
- Another Example (Equally Likely)

Example: Dice Rolls

Suppose I had two, fair, 6-sided dice that we roll once each.

What is the probability that we see at least one 3 in the two

rolls?



Example: Dice Rolls

Suppose I had two, fair, 6-sided dice that we roll once each.

What is the probability that we see at least one 3 in the two

rolls?

Event has
$$6 + 6 - 1 = 11$$
 outcomes

$$|\Omega| = 36$$

$$P(\ge \text{ one } 3) = \frac{11}{36}$$

