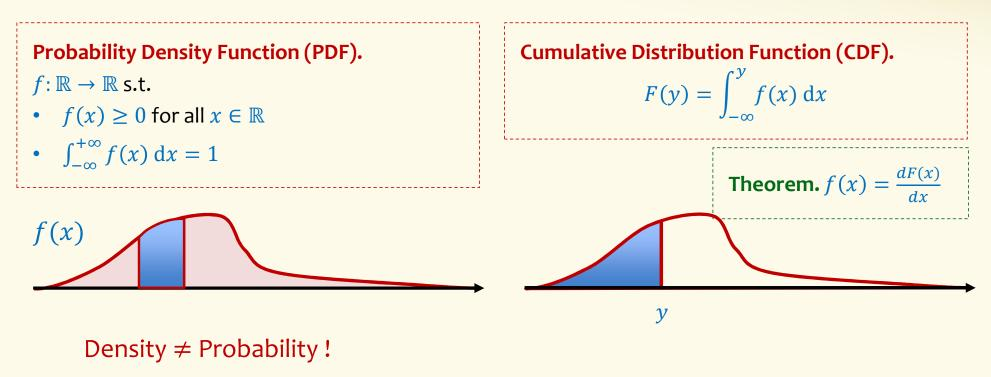
CSE 312 Foundations of Computing II

Lecture 15: Expectation & Variance of Continuous RVs Exponential and Normal Distributions

Announcements

- See EdStem posts related to next week's midterm on May 4 in class:
 - Midterm General Information
 - Midterm Review (including Practice Midterm)
 - Practice Midterm and other Solutions
- Midterm Q&A session next Tuesday 4pm on Zoom

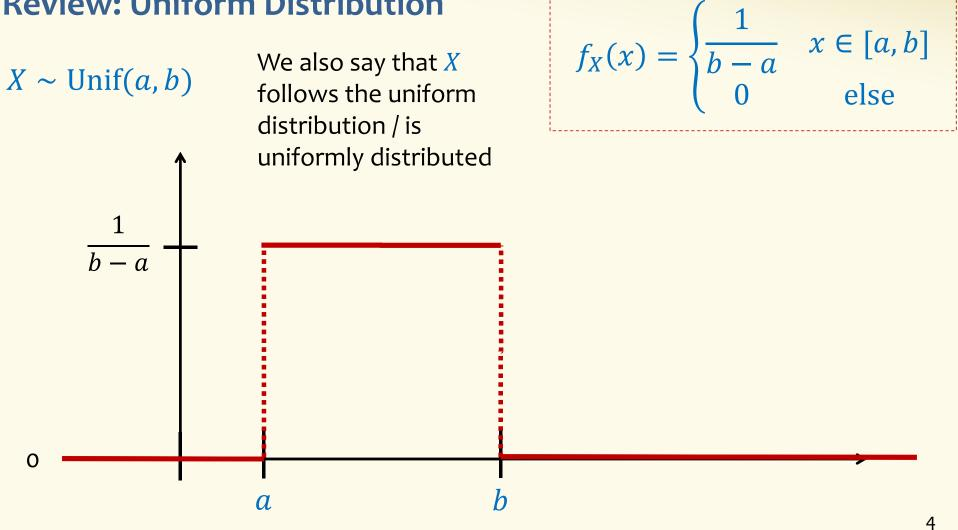
Review – Continuous RVs



$$P(X \in [a, b]) = \int_{a}^{b} f_{X}(x) dx$$
$$= F_{X}(b) - F_{X}(a)$$

$$F_X(y) = P(X \le y)$$

Review: Uniform Distribution



Review: From Discrete to Continuous

	Discrete	Continuous
PMF/PDF	$p_X(x) = P(X = x)$	$f_X(x) \neq P(X = x) = 0$
CDF	$F_X(x) = \sum_{t \le x} p_X(t)$	$F_X(x) = \int_{-\infty}^x f_X(t) dt$
Normalization	$\sum_{x} p_X(x) = 1$	$\int_{-\infty}^{\infty} f_X(x) dx = 1$
Expectation	$\mathbb{E}[g(X)] = \sum_{x} g(x) p_X(x)$	$\mathbb{E}[g(X)] = \int_{-\infty}^{\infty} g(x) f_X(x) dx$

Expectation of a Continuous RV

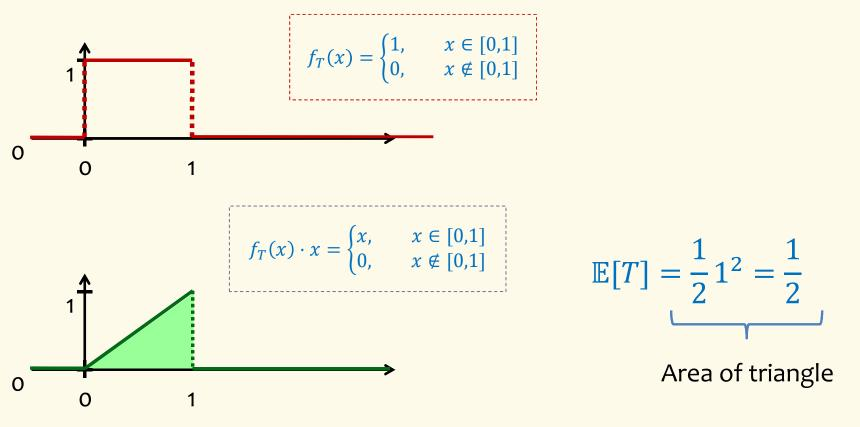
Definition. The **expected value** of a continuous RV *X* is defined as $\mathbb{E}[X] = \int_{-\infty}^{+\infty} f_X(x) \cdot x \, \mathrm{d}x$ Proofs follow same **Fact.** $\mathbb{E}[aX + bY + c] = a\mathbb{E}[X] + b\mathbb{E}[Y] + c$ ideas as discrete case **Definition.** The **variance** of a continuous RV *X* is defined as $\operatorname{Var}(X) = \int_{-\infty}^{+\infty} f_X(x) \cdot (x - \mathbb{E}[X])^2 \, \mathrm{d}x = \mathbb{E}[X^2] - \mathbb{E}[X]^2$

Agenda

- Uniform Distribution
- Exponential Distribution
- Normal Distribution

Expectation of a Continuous RV

Example. *T* ~ Unif(0,1)



Definition.

 $\mathbb{E}[X] = \int_{-\infty}^{+\infty} f_X(x) \cdot x \, \mathrm{d}x$

Uniform Density – Expectation

 $X \sim \text{Unif}(a, b)$

$$f_X(x) = \begin{cases} \frac{1}{b-a} & x \in [a,b] \\ 0 & \text{else} \end{cases}$$

$$E[X] = \int_{-\infty}^{+\infty} f_X(x) \cdot x \, dx$$

= $\frac{1}{b-a} \int_a^b x \, dx = \frac{1}{b-a} \left(\frac{x^2}{2}\right) \Big|_a^b = \frac{1}{b-a} \left(\frac{b^2 - a^2}{2}\right)$
= $\frac{(b-a)(a+b)}{2(b-a)} = \frac{a+b}{2}$

Uniform Density – Variance

 $X \sim \text{Unif}(a, b)$

$$\mathbb{E}[X^2] = \int_{-\infty}^{+\infty} f_X(x) \cdot x^2 \, \mathrm{d}x$$

$$f_X(x) = \begin{cases} \frac{1}{b-a} & x \in [a,b] \\ 0 & \text{else} \end{cases}$$

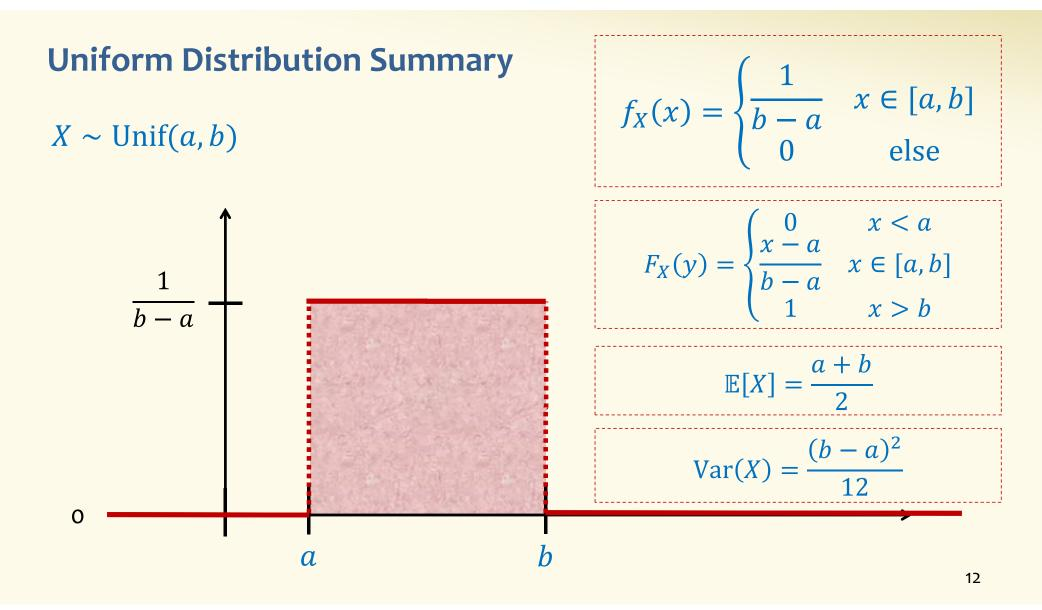
$$= \frac{1}{b-a} \int_{a}^{b} x^{2} dx = \frac{1}{b-a} \left(\frac{x^{3}}{3}\right) \Big|_{a}^{b} = \frac{b^{3}-a^{3}}{3(b-a)}$$
$$= \frac{(b-a)(b^{2}+ab+a^{2})}{3(b-a)} = \frac{b^{2}+ab+a^{2}}{3}$$

Uniform Density – Variance

 $X \sim \text{Unif}(a, b)$

$$\mathbb{E}[X^2] = \frac{b^2 + ab + a^2}{3} \qquad \mathbb{E}[X] = \frac{a+b}{2}$$

$$Var(X) = \mathbb{E}[X^{2}] - \mathbb{E}[X]^{2}$$
$$= \frac{b^{2} + ab + a^{2}}{3} - \frac{a^{2} + 2ab + b^{2}}{4}$$
$$= \frac{4b^{2} + 4ab + 4a^{2}}{12} - \frac{3a^{2} + 6ab + 3b^{2}}{12}$$
$$= \frac{b^{2} - 2ab + a^{2}}{12} = \frac{(b - a)^{2}}{12}$$



Agenda

- Uniform Distribution
- Exponential Distribution <
- Normal Distribution

Exponential Density

Assume expected # of occurrences of an event per unit of time is λ (independently)

- Cars going through intersection Rate of radioactive decay •
- Number of lightning strikes •
- Requests to web server ٠
- Patients admitted to ER ۲

Numbers of occurrences of event: Poisson distribution

$$P(X = i) = e^{-\lambda} \frac{\lambda^i}{i!}$$
 (Discrete)

How long to wait until next event? Exponential density!

Let's define it and then derive it!

Exponential Density - Warmup

 $X \sim Poi(\lambda) \Rightarrow P(X = i) = e^{-\lambda} \frac{\lambda^i}{i!}$

Assume expected # of occurrences of an event per unit of time is λ (independently)

What is the distribution of Z = # occurrences of event per t units of time?

 $\mathbb{E}[Z] = t\lambda$

Z is independent over disjoint intervals

so $Z \sim Poi(t\lambda)$

$X \sim Poi(\lambda) \Rightarrow P(X = i) = e^{-\lambda} \frac{\lambda^i}{i!}$

The Exponential PDF/CDF

Assume expected # of occurrences of an event per unit of time is λ (independently) Numbers of occurrences of event: Poisson distribution How long to wait until next event? Exponential density!

- The exponential RV has range $[0, \infty]$, unlike Poisson with range $\{0, 1, 2, ...\}$
- Let $Y \sim Exp(\lambda)$ be the time till the first event. We will compute $F_Y(t)$ and $f_Y(t)$
- Let $Z \sim Poi(t\lambda)$ be the # of events in the first t units of time, for $t \ge 0$.
- $P(Y > t) = P(\text{no event in the first } t \text{ units}) = P(Z = 0) = e^{-t\lambda} \frac{(t\lambda)^0}{0!} = e^{-t\lambda}$
- $F_Y(t) = P(Y \le t) = 1 P(Y > t) = 1 e^{-t\lambda}$
- $f_Y(t) = \frac{d}{dt}F_Y(t) = \lambda e^{-t\lambda}$

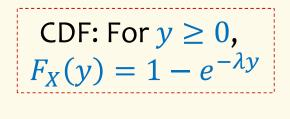
$$P(X > t) = e^{-t\lambda}$$

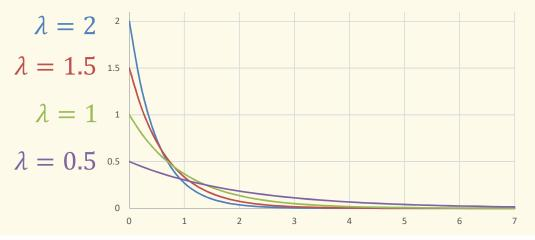
Exponential Distribution

Definition. An **exponential random variable** *X* with parameter $\lambda \ge 0$ is follows the exponential density

$$f_X(x) = \begin{cases} \lambda e^{-\lambda x} & x \ge 0\\ 0 & x < 0 \end{cases}$$

We write $X \sim \text{Exp}(\lambda)$ and say X that follows the exponential distribution.





Expectation

$$\mathbb{E}[X] = \int_{-\infty}^{+\infty} f_X(x) \cdot x \, dx$$
$$= \int_{0}^{+\infty} \lambda e^{-\lambda x} \cdot x \, dx$$
$$= \left(-(x + \frac{1}{\lambda})e^{-\lambda x} \right) \Big|_{0}^{\infty} = \frac{1}{\lambda}$$

 $f_X(x) = \begin{cases} \lambda e^{-\lambda x} & x \ge 0\\ 0 & x < 0 \end{cases}$ $P(X > t) = e^{-t\lambda}$

 $\mathbb{E}[X] = \frac{1}{\lambda}$

$$Var(X) = \frac{1}{\lambda^2}$$

Somewhat complex calculation use integral by parts



Memorylessness

Definition. A random variable is **memoryless** if for all s, t > 0, P(X > s + t | X > s) = P(X > t).

Fact. $X \sim \text{Exp}(\lambda)$ is memoryless.

Assuming an exponential distribution, if you've waited s minutes, The probability of waiting t more is exactly same as when s = 0.

Memorylessness of Exponential

Fact. $X \sim \text{Exp}(\lambda)$ is memoryless.

 $P(X > t) = e^{-\lambda t}$

Proof that assuming exp distr, if you've waited s minutes, prob of waiting t more is exactly same as when s = 0

Proof.

$$P(X > s + t \mid X > s) = \frac{P(\{X > s + t\} \cap \{X > s\})}{P(X > s)}$$
$$= \frac{P(X > s + t)}{P(X > s)}$$
$$= \frac{e^{-\lambda(s+t)}}{e^{-\lambda s}} = e^{-\lambda t} = P(X > t)$$

The only memoryless RVs are the geometric RV (discrete) and Exp RV (continuous)

Example

- Time it takes to check someone out at a grocery store is exponential with an expected value of 10 mins.
- Independent for different customers
- If you are the second person in line, what is the probability that you will have to wait between 10 and 20 mins?

$$T \sim Exp(\frac{1}{10})$$

$$P(10 \le T \le 20) = \int_{10}^{20} \frac{1}{10} e^{-\frac{x}{10}} dx$$

$$y = \frac{x}{10} \text{ so } dy = \frac{dx}{10}$$

$$P(10 \le T \le 20) = \int_{1}^{2} e^{-y} dy = -e^{-y} \Big|_{1}^{2} = e^{-1} - e^{-2}$$

Example

- Time it takes to check someone out at a grocery store is exponential with an expected value of 10 mins.
- Independent for different customers
- If you are the second person in line, what is the probability that you will have to wait between 10 and 20 mins?

$$T \sim Exp(\frac{1}{10})$$

so $F_T(t) = 1 - e^{-\frac{t}{10}}$
 $P(10 \le T \le 20) = F_T(20) - F_T(10)$
 $= 1 - e^{-\frac{20}{10}} - (1 - e^{-\frac{10}{10}}) = e^{-1} - e^{-2}$

Agenda

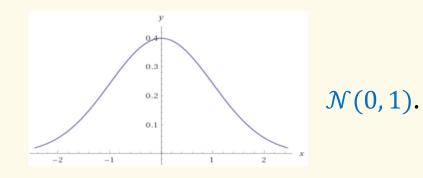
- Uniform Distribution
- Exponential Distribution
- Normal Distribution

The Normal Distribution

Definition. A Gaussian (or normal) random variable with parameters $\mu \in \mathbb{R}$ and $\sigma \ge 0$ has density

$$f_X(x) = \frac{1}{\sqrt{2\pi}\sigma} e^{-\frac{(x-\mu)^2}{2\sigma^2}}$$

We say that X follows the Normal Distribution, and write $X \sim \mathcal{N}(\mu, \sigma^2)$.





Carl Friedrich Gauss

The Normal Distribution

Definition. A Gaussian (or normal) random variable with parameters $\mu \in \mathbb{R}$ and $\sigma \geq 0$ has density

$$f_X(x) = \frac{1}{\sqrt{2\pi}\sigma} e^{-\frac{(x-\mu)^2}{2\sigma^2}}$$

Carl Friedrich

Gauss

We say that X follows the Normal Distribution, and write $X \sim \mathcal{N}(\mu, \sigma^2)$.

Fact. If
$$X \sim \mathcal{N}(\mu, \sigma^2)$$
, then $\mathbb{E}[X] = \mu$, and $Var(X) = \sigma^2$

Proof of expectation is easy because density curve is symmetric around μ , $f_X(\mu - x) = f_X(\mu + x)$, but proof for variance requires integration of $e^{-x^2/2}$ We will see next time why the normal distribution is (in some sense) the most important distribution.

The Normal Distribution

Aka a "Bell Curve" (imprecise name)

