#### CSE 331 Software Design & Implementation

#### James Wilcox & Kevin Zatloukal Fall 2022 Module Design & Style

# The limits of scaling

Can't built arbitrarily large physical structures that work perfectly and indefinitely

- friction, gravity, wear-and-tear

Software has no such problems! So what prevents arbitrarily large software?

... it's the difficulty of *understanding* it!



The force of friction is replaced by a force in software that creates **interdependence** ("coupling") between different parts of the code

 in particular, this force makes it hard to understand one part of the code without understanding many other parts

# The limits of scaling

Can't built arbitrarily large physical structures that work perfectly and indefinitely

- friction, gravity, wear-and-tear

Software has no such problems! So what prevents arbitrarily large software?

... it's the difficulty of *understanding* it!

We make software easier to understand by breaking it into pieces that can be understood (and built) separately — using **modularity** 



# Many goals of modular software...

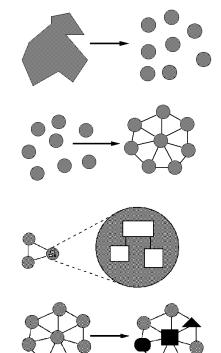
**Decomposable** – can be broken down into modules to reduce complexity and allow teamwork

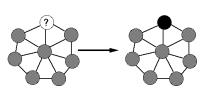
Composable – "Having divided to conquer, we must reunite to rule [M. Jackson]."

Understandable – one module can be examined, reasoned about, & developed in isolation

Continuity – a small change in the requirements should affect a small number of modules

Isolation – an error in one module should be as contained as possible





# Most important design issues

*Coupling* – how much dependency there is between components

 want to understand each component without (much) understanding of the others

Cohesion – how well parts of a component fit and work together

 form something that is self-contained, independent, and with a single, well-defined purpose

Goals: decrease coupling, increase cohesion

Applies to modules and smaller units

- each method should do one thing well
- each module should provide a single abstraction

#### Cohesion

The common design objective, *separation of concerns,* suggests a module should represent a single concept

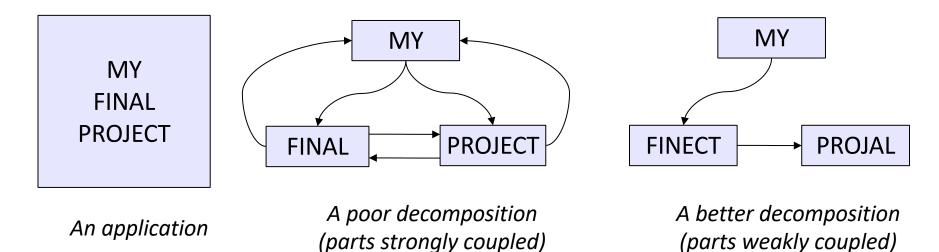
a common kind of "concept" is an ADT

If a module implements more than one abstraction, consider breaking it into separate modules for each one

# Coupling

How are modules dependent on one another?

- statically (in the code)? dynamically (at run-time)? for us:
  - do we need to understand one to understand the other?
- ideally, split design into parts with little interdependency



The more coupled modules are, the more they need to be thought about all at the **same time** in order to be understood

CSE 331 Fall 2022

# Coupling leads to Spaghetti Code

- Coupling induces more and more coupling eventually turning into "spaghetti code"
- Lacks all the properties of high quality code
  - hard to understand
  - hard to change
  - hard to make correct
- Can be necessary to throw away the code and start over



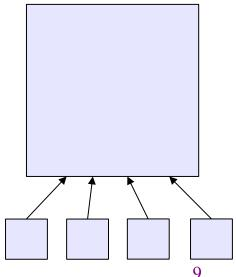


god class: hoards most of the data or functionality of a system

- depends on and is depended on by every other module
- poor cohesion little thought about why all the elements are placed together
- reduces coupling but only by collapsing multiple modules into one (which replaces dependences between modules with dependences within a module)

A god class is an example of an *anti-pattern* 

- a known **bad** way of doing things



# **DESIGN IN JAVA**

# Class design ideals

Cohesion and coupling, already discussed

*Completeness*: should every class present a complete interface?

- good advice for public libraries
- for other code, better to avoid unnecessary work
  - can leave TODOs for what you want to add later
  - or have methods that throw RuntimeException("not yet implemented")

*Consistency*: in names, param/returns, ordering, and behavior

- (more later...)

# **Class Cohesion Examples**

- Confine user interaction to a core set of "view" classes and isolate these from the classes that maintain the key system data
  - see HW7-9
- Do not put print statements in your core classes
  - this locks your code into a text representation
  - makes it less useful if the client wants a GUI, a web app, etc.
- Instead, have your core classes return data that can be displayed by the view classes
  - which of the following is better?
     public void printMyself()
     public String toString()

#### Method Cohesion

Methods should do one thing well:

- compute a value but let client decide what to do with it
- don't print as a side effect of some other operation
- observe or mutate, don't do both

Having a method do multiple, not-necessarily-related things *limits future possible uses* 

"Flag" variables are often a symptom of poor method cohesion

- often mean the method is doing multiple things

#### Method design

Effective Java (EJ) Tip: Design method signatures carefully

- avoid long parameter lists
- especially error-prone if parameters are all the same type
- avoid methods that take lots of Boolean "flag" parameters

Which of these has a bug?

- memset(ptr, size, 0);
- memset(ptr, 0, size);
- EJ Tip: Use overloading judiciously

Can be useful, but avoid overloading with same number of parameters, and think about whether methods really are related

#### Consistency

A class or interface should have consistent names, parameters/returns, ordering, and behavior

Use similar naming; accept parameters in the same order Counterexamples:

setFirst(int index, String value)
setLast(String value, int index)

Date/GregorianCalendar use 0-based months

String methods: equalsIgnoreCase, compareToIgnoreCase; but regionMatches (boolean ignoreCase)

String.length(), array.length, collection.size()

# Constructor design

Constructors should have all the arguments necessary to initialize the object's state – no more, no less

Object should be completely initialized after constructor is done (i.e., the rep invariant should hold)

Shouldn't need to call other methods to "finish" initialization

- sometimes tempting but an easy way to cause bugs
- complex initialization can be done using a "builder" pattern
  - (more on this in later in the course)

# Field design

A variable should be made into a field if and only if:

- it has a value that retains meaning throughout the object's life
- its state must persist past the end of any one public method

All other variables can and should be local to the methods

- fields should not be used to avoid parameter passing
- not every constructor parameter needs to be a field

Exception to the rule: when we don't control the interface

- example: Thread.run

#### Choosing types – some hints

Numbers: favor int and long for most numeric computations

EJ Tip: avoid float / double if exact answers are required Classic example: money (round-off is bad here)

Strings are often used since much data is read as text, but keeping numbers as strings is a bad idea.

#### Enums make code more readable

Consider use of **enums**, even with only two values – which of the following is better?

oven.setTemp(97, true);

oven.setTemp(97, Temperature.CELSIUS);

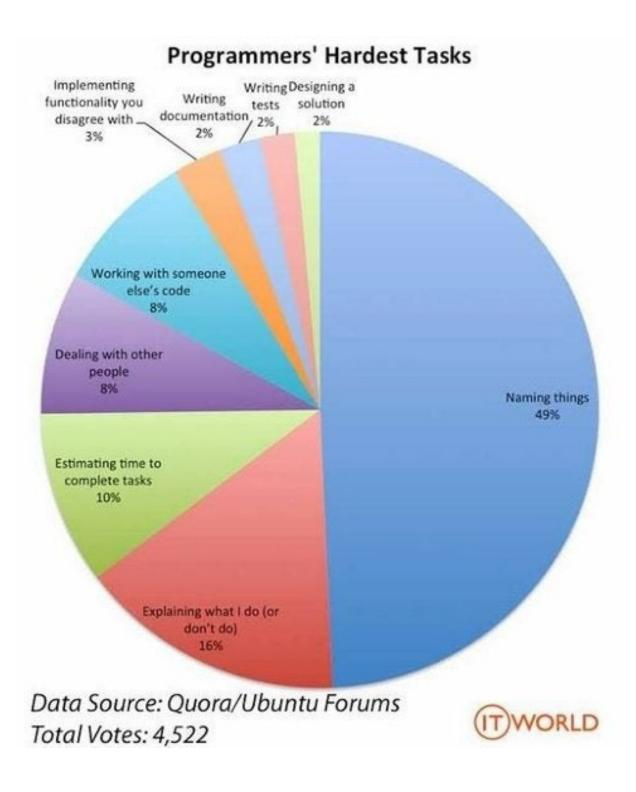
# Last thoughts (for now)

- Always remember your reader and add **comments** for them
  - Who are they?
    - Clients of your code
    - Other programmers working with the code
      - (including yourself in 6 weeks/months/years)
  - What do they need to know?
    - How to use it (clients)
    - How it works, but more important, *why* it was done this way (implementers)
- Think about mistakes that might be made (by you or others)
  - if you have enough clients, someone will make that mistake
  - design to prevent or at least catch those mistakes
  - pay special attention to bugs that will be hard to detect

# READABILITY

# Naming

- Choosing good names is important for **readability**
- With well chosen names, code can be "self-documenting"
  - no need to include comments with explanation
  - code explains itself



#### Bad names

flag, status, compute, check, pointer, names starting with my...

- convey very little useful information!
- (count is okay if meaning is *very* clear from context)

Describe what is being counted, what the "flag" indicates, etc. **numStudents**, **courseIsFull**, ... (fields) **calculatePayroll**, **validateWebForm**, ... (methods)

But short names in local contexts are good: Good: for (i = 0; i < size; i++) items[i]=0; Bad: for (theLoopCounter = 0; theLoopCounter < theCollectionSize; theLoopCounter++) theCollectionItems[theLoopCounter]=0;

#### Good names

EJ Tip: Adhere to generally accepted naming conventions

- Class names: generally nouns
  - start with a capital letter (unlike fields & variables)
  - use CamelCaps not Underscore\_Name
- Interface names often –able/-ible adjectives:

Iterable, Comparable, ...

- Method names: noun or verb phrases
  - verbs+noun for observers: getX, isX, hasX
  - verbs for mutators: move, append
  - verbs+noun for mutators: setX
  - choose affirmative, positive names over negative ones
     isSafe not isUnsafe

isEmpty not hasNoElements

#### **Method Bodies**

- Write method bodies to make them **easy to read** 
  - make life easier for your code reviewer
  - (make life easier for yourself when you come back later)
- Break code into nicely sized "paragraphs"
  - i.e., consecutive lines of code with no blank lines
- Put a comment at the top of the paragraph
  - (unless the code is just as readable as the comment)
  - use full sentences and correct English

This code computes "edit distance" (see CSE 421) Even if you know what it does, it's hard to follow.

Break into smaller paragraphs and explain what each does.

```
// Fill in match costs for empty prefixes.
for (int i = 0; i < m; i++)
   A[i][0] = i;
for (int j = 0; j < n; j++)
   A[0][j] = j;
// Find the match costs between every pair of prefixes.
for (int i = 1; i < m; i++)
   for (int j = 1; j < n; j++)
    A[i][j] = min(A[i-1][j] + 1, A[i][j-1] + 1,
        (s[i-1] == t[j-1]) ? A[i-1][j-1] : infinity);
```

// Return the least cost to match the whole strings.
return A[m][n];

Break into smaller paragraphs and comment each one.

```
// Fill in match costs for empty prefixes.
for (int i = 0; i < m; i++)
    A[i][0] = i;
for (int j = 0; j < n; j++)
    A[0][j] = j;
// Find the match costs between every pair of prefixes.
for (int i = 1; i < m; i++) {
    for (int j = 1; j < n; j++) {
        // Least cost way to match s[0:i] to t[0:j] is lowest
        // of three options: (1) ...
    A[i][j] = min(A[i-1][j] + 1, A[i][j-1] + 1,
        (s[i-1] == t[j-1]) ? A[i-1][j-1] : infinity);</pre>
```

Don't necessarily need to comment each loop. This has one comment that describes two for loops.

```
// Create directed edges between each pair of nodes.
for (Node start : nodes) {
  for (Node end : nodes) {
    if (!start.equals(end)) {
      graph.addEdge(start, end);
    }
  }
}
```

This is also a case where writing the invariant in detail makes it *harder* to understand. (Generally true for "do X for each Y" loops.)

This comment is unnecessary (even insulting):

// close the reader
reader.close()

A comment should add something. This adds a little:

```
// clean up
reader.close()
```

But really, the code is fine by itself:

```
reader.close()
```

---