

Interpreter or compiler

So "rest of implementation" takes the abstract syntax tree (AST) and "runs the program" to produce a result

Fundamentally, two approaches to implement a PL B:

- Write an interpreter in another language A
 - Better names: evaluator, executor
 - Take a program in *B* and produce an answer (in *B*)
 - Write a compiler in another language A to a third language C
 - Better name: translator
 - Translation must preserve meaning (equivalence)

We call A the metalanguage

- Crucial to keep A and B straight

Spring 2017

CSE341: Programming Languages

Reality more complicated

Evaluation (interpreter) and translation (compiler) are your options - But in modern practice have both and multiple layers

A plausible example:

- Java compiler to bytecode intermediate language
- Have an interpreter for bytecode (itself in binary), but compile frequent functions to binary at run-time
- The chip is itself an interpreter for binary
 - Well, except these days the x86 has a translator in hardware to more primitive micro-operations it then executes

DrRacket uses a similar mix

Spring 2017

CSE341: Programming Languages

4



Interpreter versus compiler versus combinations is about a particular language **implementation**, not the language **definition**

So there is no such thing as a "compiled language" or an "interpreted language"

- Programs cannot "see" how the implementation works

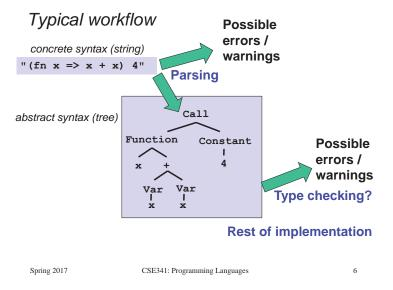
Unfortunately, you often hear such phrases

- "C is faster because it's compiled and LISP is interpreted"
- This is nonsense; politely correct people
- (Admittedly, languages with "eval" must "ship with some implementation of the language" in each program)

Spring 2017

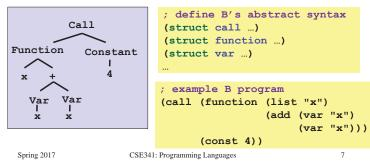
5

3



Skipping parsing

- If implementing PL B in PL A, we can skip parsing
 - Have B programmers write ASTs directly in PL A
 - Not so bad with ML constructors or Racket structs
 - Embeds B programs as trees in A



What we know

"Trees the interpreter must handle" are a subset of all the trees Define (abstract) syntax of language B with Racket structs Racket allows as a dynamically typed language - B called MUPL in homework (struct const (int) #:transparent) Write B programs directly in Racket via constructors (struct negate (e) #:transparent) Implement interpreter for B as a (recursive) Racket function (struct add (e1 e2) #:transparent) (struct multiply (e1 e2) #:transparent) Now, a subtle-but-important distinction: · Can assume "right types" for struct fields - Interpreter can assume input is a "legal AST for B" - const holds a number · Okay to give wrong answer or inscrutable error otherwise - negate holds a legal AST - Interpreter must check that recursive results are the right - add and multiply hold 2 legal ASTs kind of value Illegal ASTs can "crash the interpreter" – this is fine · Give a good error message otherwise (multiply (add (const 3) "uh-oh") (const 4)) (negate -7) 9 10 Spring 2017 CSE341: Programming Languages Spring 2017 CSE341: Programming Languages

Interpreter results

- Our interpreters return expressions, but not any expressions
 - Result should always be a value, a kind of expression that evaluates to itself
 - If not, the interpreter has a bug
- So far, only values are from const, e.g., (const 17)
- But a larger language has more values than just numbers
 - Booleans, strings, etc.
 - Pairs of values (definition of value recursive)
 - Closures
 - ...

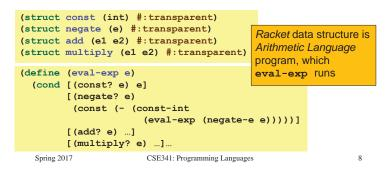
Spring 2017

```
CSE341: Programming Languages
```

```
11
```

Already did an example!

- Let the metalanguage A = Racket
- Let the language-implemented B = "Arithmetic Language"
- Arithmetic programs written with calls to Racket constructors ٠
- The interpreter is eval-exp



Legal ASTs

Example

See code for language that adds booleans, number-comparison, and conditionals:

```
(struct bool (b) #:transparent)
(struct eq-num (e1 e2) #:transparent)
(struct if-then-else (e1 e2 e3) #:transparent)
```

What if the program is a legal AST, but evaluation of it tries to use the wrong kind of value?

- For example, "add a boolean"
- You should detect this and give an error message not in terms of the interpreter implementation
- Means checking a recursive result whenever a particular kind of value is needed
 - · No need to check if any kind of value is okay

CSE341: Programming Languages

 Dealing with variables Interpreters so far have been for languages without variables No let-expressions, functions-with-arguments, etc. Language in homework has all these things This segment describes in English what to do Up to you to translate this to code Fortunately, what you have to implement is what we have been at the user the user to be a super the user. 	 Dealing with variables An environment is a mapping from variables (Racket strings) to values (as defined by the language) Only ever put pairs of strings and values in the environment Evaluation takes place in an environment Environment passed as argument to interpreter helper function A variable expression looks up the variable in the environment Most subexpressions use same environment as outer 		
stressing since the very, very beginning of the course Spring 2017 CSE341: Programming Languages 13	expression – A let-expression evaluates its body in a larger environment Spring 2017 CSE341: Programming Languages 14		
The Set-up So now a recursive helper function has all the interesting stuff: <pre>(define (eval-under-env e env) (cond ; case for each kind of)) ; expression</pre>	 A grading detail Stylistically eval-under-env would be a helper function one could define locally inside eval-exp But do not do this on your homework We have grading tests that call eval-under-env directly, 		
 Recursive calls must "pass down" correct environment Then eval-exp just calls eval-under-env with same expression and the <i>empty environment</i> On homework, environments themselves are just Racket lists containing Racket pairs of a string (the MUPL variable name, e.g., "x") and a MUPL value (e.g., (int 17)) 	so we need it at top-level		
Spring 2017 CSE341: Programming Languages 15	Spring 2017 CSE341: Programming Languages 16		
<section-header><text><list-item><list-item><text></text></list-item></list-item></text></section-header>	Higher-order functions The "magic": How do we use the "right environment" for lexical scope when functions may return other functions, store them in data structures, etc.? Lack of magic: The interpreter uses a closure data structure (with two parts) to keep the environment it will need to use later (struct closure (env fun) #:transparent) Evaluate a function expression: A function is <i>not</i> a value; a closure <i>is</i> a value Evaluating a function returns a closure Create a closure out of (a) the function and (b) the current environment when the function was evaluated Evaluate a function call:		
Spring 2017 CSE341: Programming Languages 17	Spring 2017 CSE341: Programming Languages 18		

Function calls	 Is that expensive? Time to build a closure is tiny: a struct with two fields Space to store closures might be large if environment is large But environments are immutable, so natural and correct to have lots of sharing, e.g., of list tails (cf. lecture 3) Still, end up keeping around bindings that are not needed Alternative used in practice: When creating a closure, store a possibly-smaller environment holding only the variables that are free variables in the function body Free variables: Variables that occur, not counting shadowed uses of the same variable name A function body would never need anything else from the environment 			
 (call e1 e2) Use current environment to evaluate e1 to a closure Error if result is a value that is not a closure Use current environment to evaluate e2 to a value Evaluate closure's function's body in the closure's environment, extended to: Map the function's argument-name to the argument-value And for recursion, map the function's name to the whole closure 				
This is the same semantics we learned a few weeks ago "coded up" Given a closure, the code part is <i>only</i> ever evaluated using the environment part (extended), <i>not</i> the environment at the call-site				
Spring 2017 CSE341: Programming Languages 19	Spring 2017 CSE341: Programming Languages 20			
<pre>Free variables examples (lambda () (+ x y z)) ; {x, y, z} (lambda (x) (+ x y z)) ; {y, z} (lambda (x) (if x y z)) ; {y, z} (lambda (x) (let ([y 0]) (+ x y z))) ; {z} (lambda (x y z) (+ x y z)) ; {} (lambda (x (+ y (let ([y z]) (+ y y)))) ; {y, z})</pre>	 Computing free variables So does the interpreter have to analyze the code body every time it creates a closure? No: Before evaluation begins, compute free variables of every function in program and store this information with the function Compared to naïve store-entire-environment approach, building a closure now takes more time but less space And time proportional to number of free variables And various optimizations are possible [Also use a much better data structure for looking up variables than a list] 			
Spring 2017 CSE341: Programming Languages 21	Spring 2017 CSE341: Programming Languages 22			
Optional: compiling higher-order functions	Recall			
 If we are compiling to a language without closures (like 	Our approach to language implementation:			

- If we are compiling to a language without closures (like assembly), cannot rely on there being a "current environment"
- So compile functions by having the translation produce "regular" functions that *all* take an *extra explicit argument* called "environment"
- And compiler replaces all uses of free variables with code that looks up the variable using the environment argument

 Can make these fast operations with some tricks
- Running program still creates closures and every function call
 passes the closure's environment to the closure's code

CSE341: Programming Languages

Spring 2017

Spring 2017

23

•

٠

•

• Implementing language B in language A

An interpreter written in A recursively evaluates

terms of language A constructors

What we know about macros:

• Extend the syntax of a language

Skipping parsing by writing language B programs directly in

Use of a macro expands into language syntax before the program is run, i.e., before calling the main interpreter function

Put it toge	ether		Hygiene is	ssues	
produce languag – Language are part o	we can use language <i>A</i> (i.e., Racket) <i>fur</i> ge <i>B</i> abstract syntax as language <i>B</i> "mac e <i>B</i> programs can use the "macros" as the f language <i>B</i> le to the interpreter or struct definitions	ros"	 Earlier we had material on hygiene issues with macros (Among other things), problems with shadowing variables when using local variables to avoid evaluating expressions more than once The "macro" approach described here does not deal well with this 		
• Helps – See code	ogramming idiom enabled by our set-up teach what macros are for example "macro" definitions and "mac				
"macro Spring 2017	o expansion" happens before calling eva	25	Spring 2017	CSE341: Programming Languages	26