PAUL G. ALLEN SCHOOL



CSE341: Programming Languages Lecture 3 Local Bindings; Options; Benefits of No Mutation

Dan Grossman Spring 2017

Review

Huge progress already on the core pieces of ML:

- Types: int bool unit t1*...*tn t list t1*...*tn->t
 Types "nest" (each t above can be itself a compound type)
- Variables, environments, and basic expressions
- Functions
 - Build: fun x0 (x1:t1, ..., xn:tn) = e
 - Use: e0 (e1, ..., en)
- Tuples
 - Build: (e1, ..., en)
 - Use: **#1 e, #2 e,** ...
- Lists
 - Build: [] e1::e2
 - Use: null e hd e tl e

Today

- The big thing we need: local bindings
 - For style and convenience
 - A big but natural idea: nested function bindings
 - For efficiency (*not* "just a little faster")
- One last feature for Problem 11 of Homework 1: options
- Why not having mutation (assignment statements) is a valuable language feature
 - No need for you to keep track of sharing/aliasing, which Java programmers must obsess about

Let-expressions

3 questions:

• Syntax: let b1 b2 ... bn in e end

- Each bi is any binding and e is any expression

- Type-checking: Type-check each *bi* and *e* in a static environment that includes the previous bindings.
 Type of whole let-expression is the type of *e*.
- Evaluation: Evaluate each *bi* and *e* in a dynamic environment that includes the previous bindings.
 Result of whole let-expression is result of evaluating *e*.

It is an expression

A let-expression is *just an expression*, so we can use it *anywhere* an expression can go

Silly examples

```
fun silly1 (z : int) =
    let val x = if z > 0 then z else 34
        val y = x+z+9
    in
        if x > y then x*2 else y*y
    end
fun silly2 () = (
    let val x = 1
    in
        (let val x = 2 in x+1 end) +
        (let val y = x+2 in y+1 end)
    end
```

silly2 is poor style but shows let-expressions are expressions

- Can also use them in function-call arguments, if branches, etc.
- Also notice shadowing

Spring 2017

What's new

- What's new is **scope**: where a binding is in the environment
 - In later bindings and body of the let-expression
 - (Unless a later or nested binding shadows it)
 - Only in later bindings and body of the let-expression
- Nothing else is new:
 - Can put any binding we want, even function bindings
 - Type-check and evaluate just like at "top-level"

Any binding

According to our rules for let-expressions, we can define functions inside any let-expression

let b1 b2 ... bn in e end

This is a natural idea, and often good style

(Inferior) Example

```
fun countup_from1 (x : int) =
   let fun count (from : int, to : int) =
        if from = to
        then to :: []
        else from :: count(from+1,to)
   in
        count (1,x)
   end
```

- This shows how to use a local function binding, but:
 - Better version on next slide
 - count might be useful elsewhere

Better:

```
fun countup_from1_better (x : int) =
    let fun count (from : int) =
        if from = x
        then x :: []
        else from :: count(from+1)
    in
        count 1
    end
```

- Functions can use bindings in the environment where they are defined:
 - Bindings from "outer" environments
 - Such as parameters to the outer function
 - Earlier bindings in the let-expression
- Unnecessary parameters are usually bad style
 - Like to in previous example

Spring 2017

CSE341: Programming Languages

Nested functions: style

- Good style to define helper functions inside the functions they help if they are:
 - Unlikely to be useful elsewhere
 - Likely to be misused if available elsewhere
 - Likely to be changed or removed later
- A fundamental trade-off in code design: reusing code saves effort and avoids bugs, but makes the reused code harder to change later

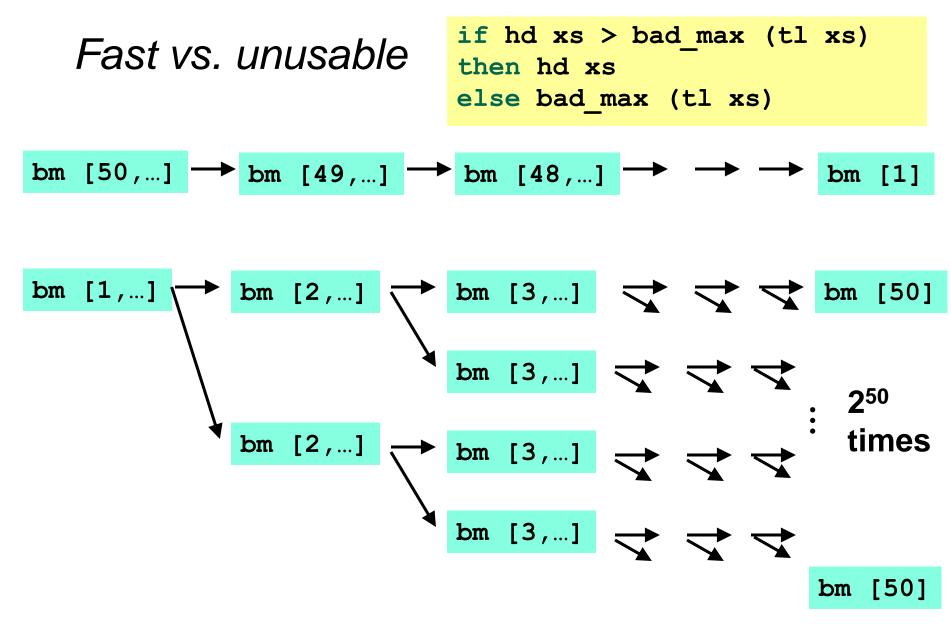
Avoid repeated recursion

Consider this code and the recursive calls it makes

 Don't worry about calls to null, hd, and tl because they do a small constant amount of work

```
fun bad_max (xs : int list) =
    if null xs
    then 0 (* horrible style; fix later *)
    else if null (tl xs)
    then hd xs
    else if hd xs > bad_max (tl xs)
    then hd xs
    else bad_max (tl xs)

let x = bad_max [50,49,...,1]
let y = bad_max [1,2,...,50]
```



Math never lies

Suppose one **bad_max** call's if-then-else logic and calls to **hd**, **null**, **tl** take 10⁻⁷ seconds

- Then **bad_max** [50,49,...,1] takes 50 x 10⁻⁷ seconds
- And bad_max [1,2,...,50] takes 1.12 x 10⁸ seconds
 - (over 3.5 years)
 - bad_max [1,2,...,55] takes over 1 century
 - Buying a faster computer won't help much ③

The key is not to do repeated work that might do repeated work that might do...

- Saving recursive results in local bindings is essential...

Efficient max

```
fun good max (xs : int list) =
    if null xs
    then 0 (* horrible style; fix later *)
    else if null (tl xs)
    then hd xs
    else
         let val tl ans = good max(tl xs)
         in
             if hd xs > tl ans
             then hd xs
             else tl ans
         end
```

Fast vs. fast

```
let val tl_ans = good_max(tl xs)
in
    if hd xs > tl_ans
    then hd xs
    else tl_ans
end
```

$$gm [50,...] \rightarrow gm [49,...] \rightarrow gm [48,...] \rightarrow \rightarrow gm [1]$$

$$gm [1,...] \rightarrow gm [2,...] \rightarrow gm [3,...] \rightarrow gm [50]$$

Options

- t option is a type for any type t
 - (much like t list, but a different type, not a list)

Building:

- NONE has type 'a option (much like [] has type 'a list)
- SOME e has type t option if e has type t (much like e::[])

Accessing:

- isSome has type 'a option -> bool
- **valOf** has type 'a option -> 'a (exception if given **NONE**)

Example

```
fun better_max (xs : int list) =
    if null xs
    then NONE
    else
        let val tl_ans = better_max(tl xs)
        in
            if isSome tl_ans
            andalso valOf tl_ans > hd xs
            then tl_ans
            else SOME (hd xs)
        end
```

val better max = fn : int list -> int option

 Nothing wrong with this, but as a matter of style might prefer not to do so much useless "valOf" in the recursion

Example variation fun better max2 (xs : int list) = if null xs then NONE else let (* ok to assume xs nonempty b/c local *) fun max nonempty (xs : int list) = if null (tl xs) then hd xs else let val tl ans = max nonempty(tl xs) in if hd xs > tl ans then hd xs else tl ans end in SOME (max nonempty xs) end

Cannot tell if you copy

```
fun sort_pair (pr : int * int) =
    if #1 pr < #2 pr
    then pr
    else (#2 pr, #1 pr)

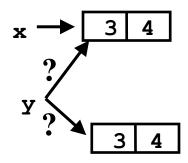
fun sort_pair (pr : int * int) =
    if #1 pr < #2 pr
    then (#1 pr, #2 pr)
    else (#2 pr, #1 pr)</pre>
```

In ML, these two implementations of **sort_pair** are indistinguishable

- But only because tuples are immutable
- The first is better style: simpler and avoids making a new pair in the then-branch
- In languages with mutable compound data, these are different!

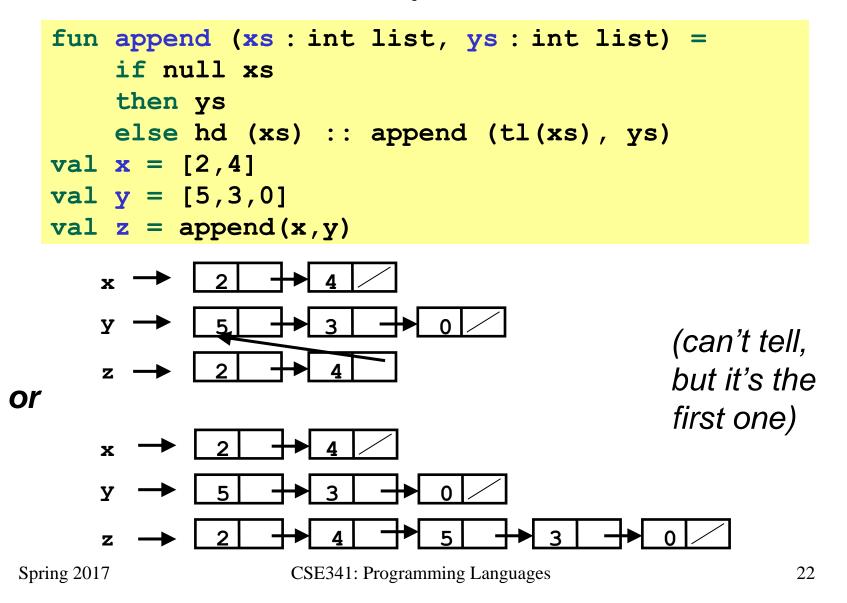
Suppose we had mutation...

```
val x = (3,4)
val y = sort_pair x
somehow mutate #1 x to hold 5
val z = #1 y
```



- What is **z**?
 - Would depend on how we implemented **sort_pair**
 - Would have to decide carefully and document **sort_pair**
 - But without mutation, we can implement "either way"
 - No code can ever distinguish aliasing vs. identical copies
 - No need to think about aliasing: focus on other things
 - Can use aliasing, which saves space, without danger

An even better example



ML vs. Imperative Languages

- In ML, we create aliases all the time without thinking about it because it is *impossible* to tell where there is aliasing
 - Example: t1 is constant time; does not copy rest of the list
 - So don't worry and focus on your algorithm
- In languages with mutable data (e.g., Java), programmers are obsessed with aliasing and object identity
 - They have to be (!) so that subsequent assignments affect the right parts of the program
 - Often crucial to make copies in just the right places
 - Consider a Java example...

Java security nightmare (bad code)

```
class ProtectedResource {
   private Resource theResource = ...;
   private String[] allowedUsers = ...;
   public String[] getAllowedUsers() {
      return allowedUsers;
   public String currentUser() { ... }
   public void useTheResource() {
      for(int i=0; i < allowedUsers.length; i++) {</pre>
         if(currentUser().equals(allowedUsers[i])) {
             ... // access allowed: use it
             return;
         }
      throw new IllegalAccessException();
```

Have to make copies

The problem:

```
p.getAllowedUsers()[0] = p.currentUser();
p.useTheResource();
```

The fix:

```
public String[] getAllowedUsers() {
    ... return a copy of allowedUsers ...
}
```

Reference (alias) vs. copy doesn't matter if code is immutable!