

CSE341: Programming Languages

Lecture 6
Nested Patterns
Exceptions
Tail Recursion

Eric Mullen Autumn 2019

Nested patterns

- · We can nest patterns as deep as we want
 - Just like we can nest expressions as deep as we want
 - Often avoids hard-to-read, wordy nested case expressions
- So the full meaning of pattern-matching is to compare a pattern against a value for the "same shape" and bind variables to the "right parts"
 - More precise recursive definition coming after examples

Autumn 2019

CSE341: Programming Languages

Useful example: zip/unzip 3 lists

More examples in .sml files

nn 2019 CSE341: Programming Languages

Style

- · Nested patterns can lead to very elegant, concise code
- Avoid nested case expressions if nested patterns are simpler and avoid unnecessary branches or let-expressions
 - Example: unzip3 and nondecreasing
- A common idiom is matching against a tuple of datatypes to compare them
 - Examples: zip3 and multsign
- Wildcards are good style: use them instead of variables when you do not need the data
 - Examples: len and multsign

Autumn 2019 CSE341: Programming Languages

(Most of) the full definition

The semantics for pattern-matching takes a pattern p and a value v and decides (1) does it match and (2) if so, what variable bindings are introduced.

Since patterns can nest, the definition is elegantly recursive, with a separate rule for each kind of pattern. Some of the rules:

- If p is a variable x, the match succeeds and x is bound to v
- If p is , the match succeeds and no bindings are introduced
- If p is (p1,...,pn) and v is (v1,...,vn), the match succeeds if and only if p1 matches v1, ..., pn matches vn. The bindings are the union of all bindings from the submatches
- If p is C p1, the match succeeds if v is C v1 (i.e., the same constructor) and p1 matches v1. The bindings are the bindings from the submatch.
- ... (there are several other similar forms of patterns)

Autumn 2019

CSE341: Programming Languages

Examples

- Pattern a::b::c::d matches all lists with >= 3 elements
- Pattern a::b::c::[] matches all lists with 3 elements
- Pattern ((a,b),(c,d))::e matches all non-empty lists of pairs of pairs

Autumn 2019

CSE341: Programming Languages

Exceptions

An exception binding introduces a new kind of exception

```
exception MyUndesirableCondition
exception MyOtherException of int * int
```

The raise primitive raises (a.k.a. throws) an exception

```
raise MyUndesirableException
raise (MyOtherException (7,9))
```

A handle expression can handle (a.k.a. catch) an exception

- If doesn't match, exception continues to propagate
- e1 handle MyUndesirableException => e2
 e1 handle MyOtherException(x,y) => e2

Autumn 2019

CSE341: Programming Languages

Actually...

Exceptions are a lot like datatype constructors..

- · Declaring an exception adds a constructor for type exn
- Can pass values of exn anywhere (e.g., function arguments)
 - Not too common to do this but can be useful
- · handle can have multiple branches with patterns for type exn

Autumn 2019

CSE341: Programming Languages

Recursion

Should now be comfortable with recursion:

- · Often much easier than a loop
 - When processing a tree (e.g., evaluate an arithmetic
 - expression
 - Examples like appending lists
 - Avoids mutation even for local variables
- Now:
- How to reason about efficiency of recursion
- The importance of tail recursion
- Using an accumulator to achieve tail recursion
- [No new language features here]

Autumn 2019

CSE341: Programming Languages

Call-stacks

While a program runs, there is a *call stack* of function calls that have started but not yet returned

- Calling a function ${\tt f}$ pushes an instance of ${\tt f}$ on the stack
- When a call to £ finishes, it is popped from the stack

These stack-frames store information like the value of local variables and "what is left to do" in the function

Due to recursion, multiple stack-frames may be calls to the same function

Autumn 2019

CSE341: Programming Languages

Example fun fact n = if n=0 then 1 else n*fact(n-1) val x = fact 3 fact 3: 3* fact 3: 3* fact 3: 3* fact 3 fact 2 fact 2: 2* fact 2: 2* fact 1 fact 1: 1* fact 0 fact 3: 3* fact 3: 3* fact 3: 3* fact 3: 3*2 fact 2: 2* fact 2: 2* fact 2: 2*1 fact 1: 1* fact 1: 1*1 fact 0: 1 CSE341: Programming Languages 11

Example Revised

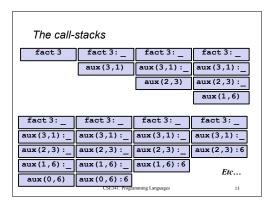
```
fun fact n =
  let fun aux(n,acc) =
    if n=0
        then acc
    else aux(n-1,acc*n)
  in
    aux(n,1)
end
val x = fact 3
```


Still recursive, more complicated, but the result of recursive calls *is* the result for the caller (no remaining multiplication)

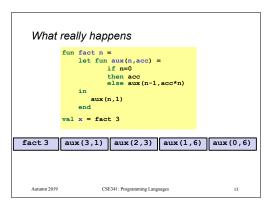
Autumn 2019

CSE341: Programming Languages

12







Moral of tail recursion

- Where reasonably elegant, feasible, and important, rewriting functions to be tail-recursive can be much more efficient
 - Tail-recursive: recursive calls are tail-calls
- There is a methodology that can often guide this transformation:

16

- Create a helper function that takes an accumulator
- Old base case becomes initial accumulator
- New base case becomes final accumulator

Autumn 2019 CSE341: Programming Languages

```
Methodology already seen

fun fact n =
let fun aux(n,acc) =
if n=0
then acc
else aux(n-1,acc*n)
in
aux(n,1)
end
val x = fact 3

fact 3 aux(3,1) aux(2,3) aux(1,6) aux(0,6)

Autumn 2019 CSE34: Programming Languages 17
```

```
Another example

fun sum xs =
    case xs of
    [] => 0
    | x::xs' => x + sum xs'

fun sum xs =
    let fun aux (xs,acc) =
    case xs of
    [] => acc
    | | x::xs' => aux (xs',x+acc)
    in
        aux (xs,0)
    end

Autumn 2019

CSE41: Programming Languages

18
```

And another

Autumn 2019

```
fun rev xs =
    case xs of
    [] => []
    | x::xs' => (rev xs') @ [x]

fun rev xs =
    let fun aux(xs,acc) =
        case xs of
        [] => acc
        | x::xs' => aux(xs',x::acc)
    in
        aux(xs,[])
    end
```

CSE341: Programming Languages

Actually much better

```
fun rev xs =
    case xs of
    [] => []
    | x::xs' => (rev xs') @ [x]
```

- . For fact and sum, tail-recursion is faster but both ways linear time
- Non-tail recursive rev is quadratic because each recursive call uses append, which must traverse the first list
 - And 1+2+...+(length-1) is almost length*length/2
- Moral: beware list-append, especially within outer recursion
- · Cons constant-time (and fast), so accumulator version much better

mn 2019 CSE341: Programming Languages

Always tail-recursive?

There are certainly cases where recursive functions cannot be evaluated in a constant amount of space

Most obvious examples are functions that process trees

In these cases, the natural recursive approach is the way to go

 You could get one recursive call to be a tail call, but rarely worth the complication

Also beware the wrath of premature optimization

- Favor clear, concise code
- But do use less space if inputs may be large

Autumn 2019

CSE341: Programming Languages

What is a tail-call?

The "nothing left for caller to do" intuition usually suffices

 If the result of f x is the "immediate result" for the enclosing function body, then f x is a tail call

But we can define "tail position" recursively

- Then a "tail call" is a function call in "tail position"

Autumn 2019 CSE341: Programming Languages 22

Precise definition

A tail call is a function call in tail position

- · If an expression is not in tail position, then no subexpressions are
- In fun f p = e, the body e is in tail position
- If if e1 then e2 else e3 is in tail position, then e2 and e3 are in tail position (but e1 is not). (Similar for case-expressions)

23

- If let b1 ... bn in e end is in tail position, then e is in tail position (but no binding expressions are)
- Function-call arguments e1 e2 are not in tail position

...

Autumn 2019 CSE341: Programming Languages