#### Splay Trees and B-Trees

CSE 373

Data Structures

Lecture 9

#### Readings and References

#### Reading

> Sections 4.5-4.7

# Self adjustment for better living

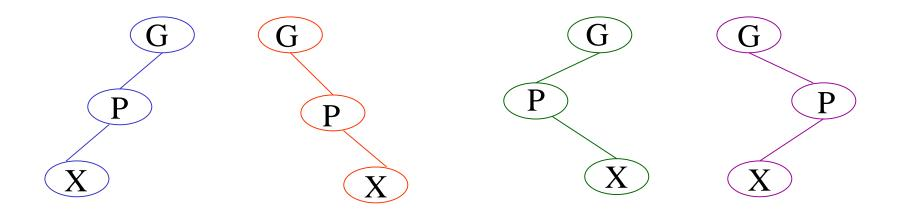
- Ordinary binary search trees have no balance conditions
  - what you get from insertion order is it
- Balanced trees like AVL trees enforce a balance condition when nodes change
  - > tree is always balanced after an insert or delete
- Self-adjusting trees get reorganized over time as nodes are accessed

#### Splay Trees

- Splay trees are tree structures that:
  - Are not perfectly balanced all the time
  - Data most recently accessed is near the root.
- The procedure:
  - After node X is accessed, perform "splaying" operations to bring X to the root of the tree.
  - Do this in a way that leaves the tree more balanced as a whole

### Splay Tree Terminology

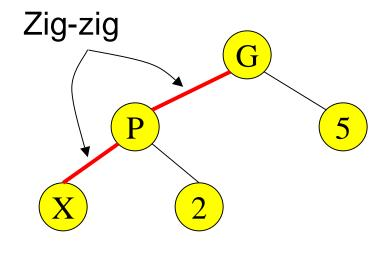
- Let X be a non-root node with ≥ 2 ancestors.
  - P is its parent node.
  - G is its grandparent node.

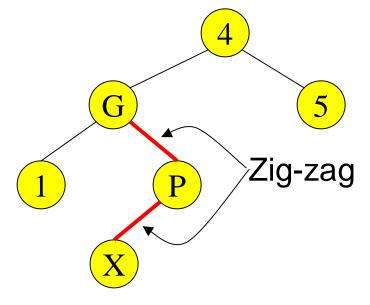


## Zig-Zig and Zig-Zag

Parent and grandparent in same direction.

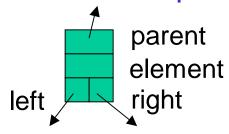
Parent and grandparent in different directions.





### Splay Tree Operations

1. Helpful if nodes contain a parent pointer.

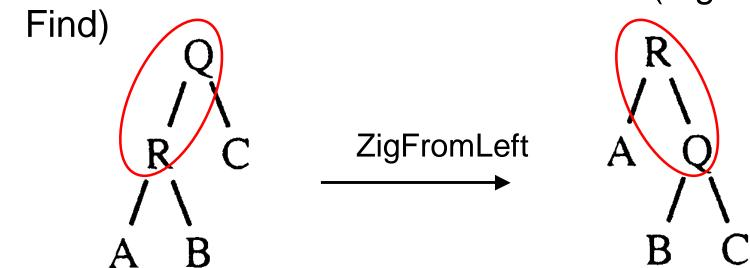


- 2. When X is accessed, apply one of six rotation routines.
- Single Rotations (X has a P (the root) but no G)
   ZigFromLeft, ZigFromRight
- Double Rotations (X has both a P and a G)
   ZigZigFromLeft, ZigZigFromRight
   ZigZagFromLeft, ZigZagFromRight

### Zig at depth 1

"Zig" is just a single rotation, as in an AVL tree

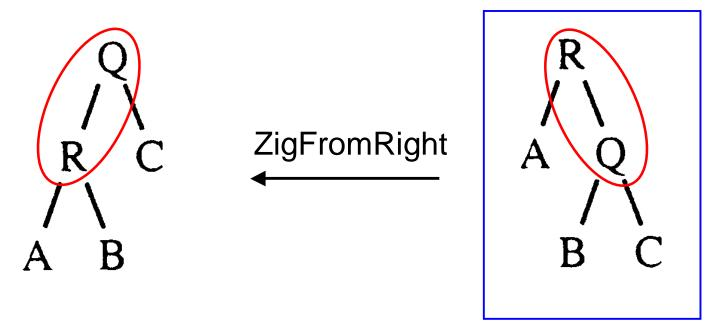
Let R be the node that was accessed (e.g. using



 ZigFromLeft moves R to the top →faster access next time

### Zig at depth 1

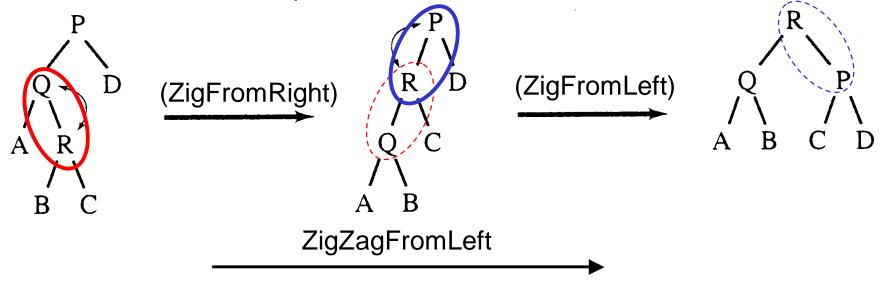
Suppose Q is now accessed using Find



ZigFromRight moves Q back to the top

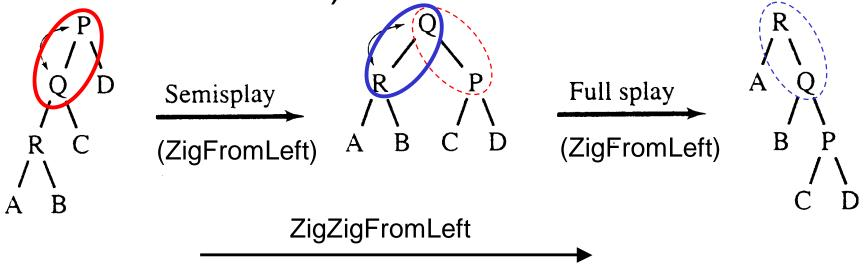
### Zig-Zag operation

 "Zig-Zag" consists of two rotations of the opposite direction (assume R is the node that was accessed)

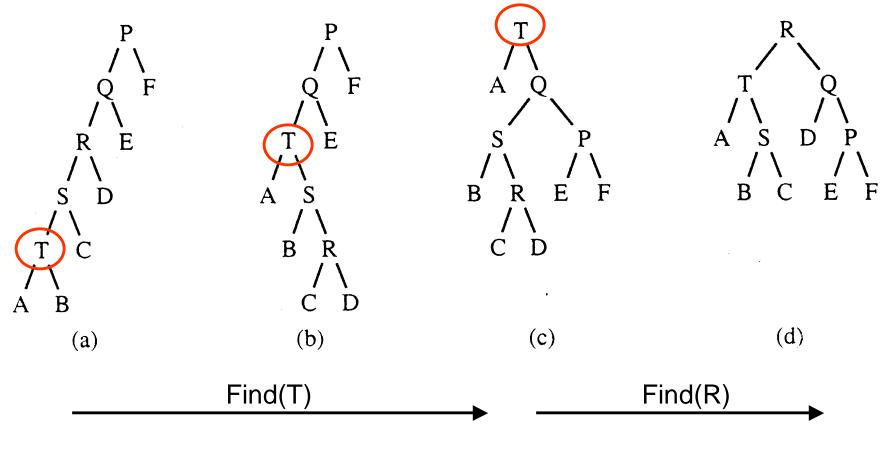


### Zig-Zig operation

 "Zig-Zig" consists of two single rotations of the same direction (R is the node that was accessed)



# Decreasing depth - "autobalance"



#### Splay Tree Insert and Delete

#### Insert x

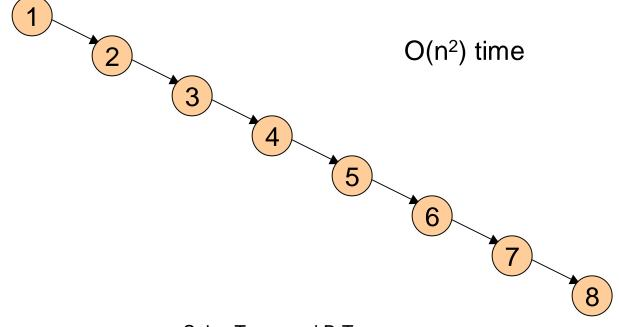
Insert x as normal then splay x to root.

#### Delete

- Splay x to root and remove it. Two trees remain, right subtree an left subtree.
- Splay the max in the left subtree to the root
- Attach the right subtree to the new root of the left subtree.

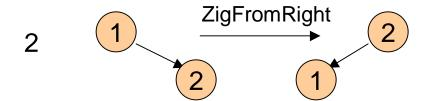
#### Example Insert

- Inserting in order 1,2,3,...,8
- Without self-adjustment



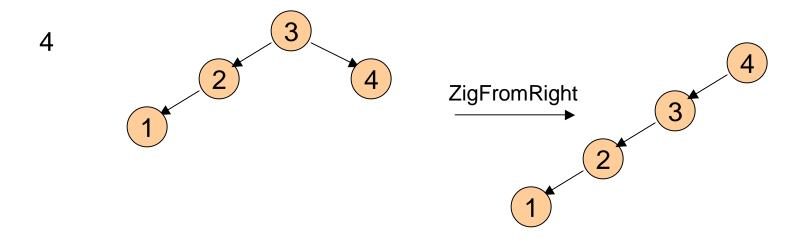
### With Self-Adjustment





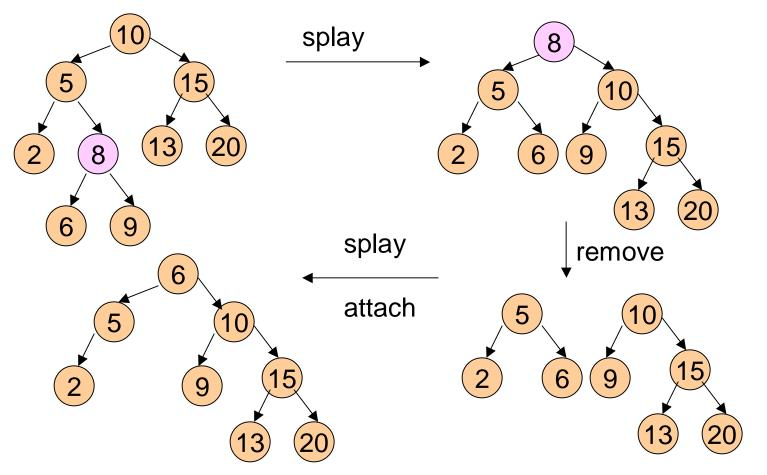


### With Self-Adjustment



O(n) time!!

## **Example Deletion**



10/18/02

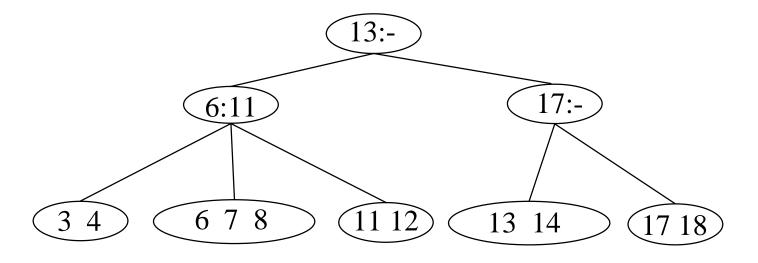
Splay Trees and B-Trees -Lecture 9

#### **Analysis of Splay Trees**

- Splay trees tend to be balanced
  - M operations takes time O(M log N) for M > N operations on N items.
  - > Amortized O(log n) time.
- Splay trees have good "locality" properties
  - Recently accessed items are near the root of the tree.
  - Items near an accessed are pulled toward the root.

# Beyond Binary Search Trees: Multi-Way Trees

 B-tree of order 3 has 2 or 3 children per node



Search for 8

#### **B-Trees**

B-Trees are multi-way search trees commonly used in database systems or other applications where data is stored externally on disks and keeping the tree shallow is important.

A B-Tree of order M has the following properties:

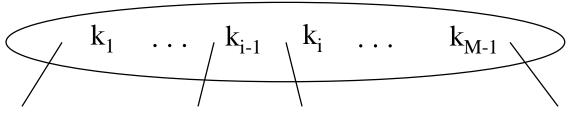
- 1. The root is either a leaf or has between 2 and M children.
- 2. All nonleaf nodes (except the root) have between M/2 and M children.
- 3. All leaves are at the same depth.

All data records are stored at the leaves. Leaves store between M2 and M data records.

#### **B-Tree Details**

#### Each (non-leaf) internal node of a B-tree has:

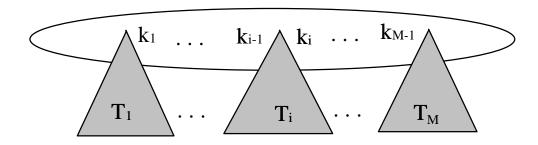
- > Between M/2 and M children.
- $\rightarrow$  up to M-1 keys  $k_1 < k_2 < ... < k_{M-1}$



Keys are ordered so that:

$$k_1 < k_2 < ... < k_{M-1}$$

#### Properties of B-Trees



Children of each internal node are "between" the items in that node. Suppose subtree  $T_i$  is the *i*th child of the node:

all keys in T<sub>i</sub> must be between keys k<sub>i-1</sub> and k<sub>i</sub>

i.e. 
$$k_{i-1} \le T_i < k_i$$

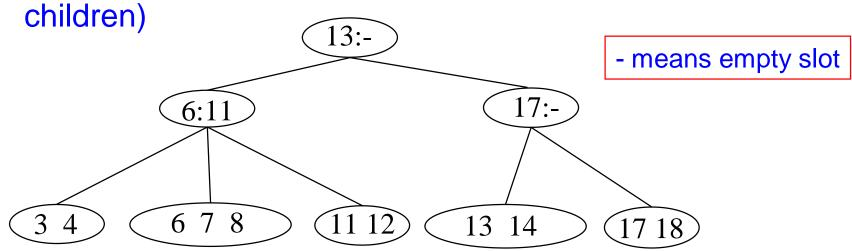
k<sub>i-1</sub> is the smallest key in T<sub>i</sub>

All keys in first subtree  $T_1 < k_1$ 

All keys in last subtree  $T_M \ge k_{M-1}$ 

#### Example: Searching in B-trees

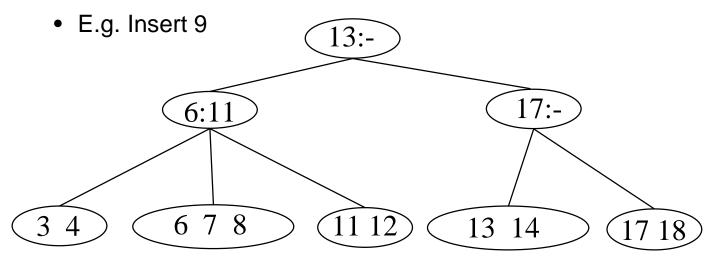
B-tree of order 3: also known as 2-3 tree (2 to 3)



- Examples: Search for 9, 14, 12
- Note: If leaf nodes are connected as a Linked List, Btree is called a B+ tree – Allows sorted list to be accessed easily

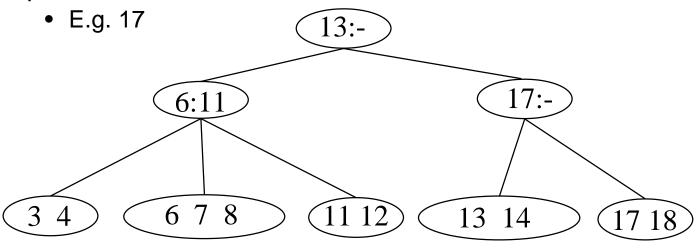
#### Inserting into B-Trees

- Insert X: Do a Find on X and find appropriate leaf node
  - If leaf node is not full, fill in empty slot with X
    - E.g. Insert 5
  - If leaf node is full, split leaf node and adjust parents up to root node



#### Deleting From B-Trees

- Delete X : Do a find and remove from leaf
  - Leaf underflows borrow from a neighbor
    - E.g. 11
  - Leaf underflows and can't borrow merge nodes, delete parent



# Run Time Analysis of B-Tree Operations

- For a B-Tree of order M
  - Each internal node has up to M-1 keys to search
  - > Each internal node has between M/2 and M children
  - Depth of B-Tree storing N items is O(log [M/2] N)
- Find: Run time is:
  - O(log M) to binary search which branch to take at each node
  - Total time to find an item is O(depth\*log M) = O(log N)

#### Summary of Search Trees

- Problem with Search Trees: Must keep tree balanced to allow
  - fast access to stored items
- AVL trees: Insert/Delete operations keep tree balanced
- Splay trees: Repeated Find operations produce balanced trees
- Multi-way search trees (e.g. B-Trees): More than two children
  - per node allows shallow trees; all leaves are at the same depth
  - > keeping tree balanced at all times