CSE 451: Operating Systems Autumn 2009

Module 10 Memory Management

Ed Lazowska lazowska@cs.washington.edu Allen Center 570

Memory Management

- We're beginning a new multiple-lecture topic
 - goals of memory management
 - convenient abstraction for programming
 - · isolation between processes
 - allocate scarce memory resources between competing processes, maximize performance (minimize overhead)
 - mechanisms
 - · physical vs. virtual address spaces
 - · page table management, segmentation policies
 - page replacement policies

11/1/2009

© 2009 Gribble, Lazowska, Levy, Zahorian

Tools of memory management

- · Address translation
- · Base and limit registers
- Swapping
- Paging (and page tables and TLBs)
- Segmentation (and segment tables)
- Page faults => page fault handling => virtual memory
- The policies that govern the use of these mechanisms

11/1/2009

© 2009 Gribble, Lazowska, Levy, Zahorjan

Today's desktop and server systems

- The basic abstraction that the OS provides for memory management is virtual memory (VM)
 - VM enables programs to execute without requiring their entire address space to be resident in physical memory
 - program can also execute on machines with less RAM than it "needs"
 - many programs don't need all of their code or data at once (or ever)
 - e.g., branches they never take, or data they never read/write
 - no need to allocate memory for it, OS should adjust amount allocated based on run-time behavior
 - virtual memory isolates processes from each other
 - one process cannot name addresses visible to others; each process has its own isolated address space

11/1/2009

3

© 2009 Gribble, Lazowska, Levy, Zahorjan

Virtual memory requires hardware and OS support MMU's, TLB's, page tables, page fault handling, ...

• Typically accompanied by swapping, and at least limited segmentation

11/1/2009 © 2009 Gribble, Lazowska, Levy, Zahorjan 5

A trip down Memory Lane ...

- · Why?
 - Because it's instructive
 - Because embedded processors (98% or more of all processors) typically don't have virtual memory
- First, there was job-at-a-time batch programming
 - programs used physical addresses directly
 - OS loads job (perhaps using a relocating loader to "offset" branch addresses), runs it, unloads it
 - what if the program wouldn't fit into memory?
 - manual overlays!
- · An embedded system may have only one program!

11/1/2009

© 2009 Gribble, Lazowska, Levy, Zahorjan

· Swapping

- save a program's entire state (including its memory image) to disk
- allows another program to be run
- first program can be swapped back in and re-started right where it was
- The first timesharing system, MIT's "Compatible Time Sharing System" (CTSS), was a uni-programmed swapping system
 - only one memory-resident user
 - upon request completion or quantum expiration, a swap took place
 - bow wow wow ... but it worked!

11/1/2009

© 2009 Gribble, Lazowska, Levy, Zahorjan

• Then came multiprogramming

- multiple processes/jobs in memory at once
 - to overlap I/O and computation
- memory management requirements:
 - protection: restrict which addresses processes can use, so they can't stomp on each other
 - fast translation: memory lookups must be fast, in spite of the protection scheme
 - fast context switching: when switching between jobs, updating memory hardware (protection and translation) must be quick

11/1/2009

© 2009 Gribble, Lazowska, Levy, Zahorjan

Virtual addresses for multiprogramming

- To make it easier to manage memory of multiple processes, make processes use virtual addresses (which is not what we mean by "virtual memory" today!)
 - virtual addresses are independent of location in physical memory (RAM) where referenced data lives
 - OS determines location in physical memory
 - instructions issued by CPU reference virtual addresses
 - e.g., pointers, arguments to load/store instructions, PC ...
 - virtual addresses are translated by hardware into physical addresses (with some setup from OS)

11/1/2009

© 2009 Gribble, Lazowska, Levy, Zahorjan

- The set of virtual addresses a process can reference is its address space
 - many different possible mechanisms for translating virtual addresses to physical addresses
 - we'll take a historical walk through them, ending up with our current techniques
- Note: We are not yet talking about paging, or virtual memory – only that the program issues addresses in a virtual address space, and these must be "adjusted" to reference memory (the physical address space)
 - for now, think of the program as having a contiguous virtual address space that starts at 0, and a contiguous physical address space that starts somewhere else

11/1/2009

q

© 2009 Gribble, Lazowska, Levy, Zahorjan

10

Old technique #1: Fixed partitions

- Physical memory is broken up into fixed partitions
 - partitions may have different sizes, but partitioning never changes
 - hardware requirement: base register, limit register
 - physical address = virtual address + base register
 - base register loaded by OS when it switches to a process
 - how do we provide protection?
 - if (physical address > base + limit) then...?
- Advantages
 - Simple
- Problems
 - internal fragmentation: the available partition is larger than what was requested
 - external fragmentation: two small partitions left, but one big process – what sizes should the partitions be??

11/1/2009

© 2009 Gribble, Lazowska, Levy, Zahorjan

Mechanics of fixed partitions

physical memory

partition 0

2K

partition 1

partition 1

partition 2

partition 3

12K

11/1/2009

© 2009 Gribble, Lazowska, Levy, Zahojan 12

Old technique #2: Variable partitions

- Obvious next step: physical memory is broken up into partitions dynamically – partitions are tailored to programs
 - hardware requirements: base register, limit register
 - physical address = virtual address + base register
 - how do we provide protection?
 - if (physical address > base + limit) then... ?
- Advantages
 - no internal fragmentation
 - simply allocate partition size to be just big enough for process (assuming we know what that is!)
- Problems
 - external fragmentation
 - as we load and unload jobs, holes are left scattered throughout physical memory
 - slightly different than the external fragmentation for fixed partition systems

11/1/2009

© 2009 Gribble, Lazowska, Levy, Zahorjan

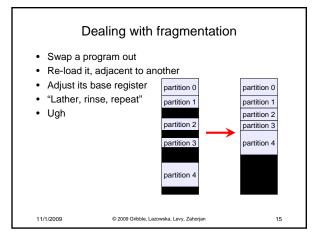
Mechanics of variable partitions

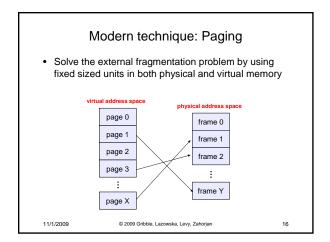
physical memory

partition 0
partition 1
partition 1
partition 2
partition 3
partition 4

11/1/2009

© 2009 Gribble, Lazowska, Levy, Zahorjan 14





User's perspective

- Processes view memory as a contiguous address space from bytes 0 through N
 - virtual address space (VAS)
- In reality, virtual pages are scattered across physical memory frames – not contiguous as earlier
 - virtual-to-physical mapping
 - this mapping is invisible to the program
- Protection is provided because a program cannot reference memory outside of its VAS
 - the virtual address 0xDEADBEEF maps to different physical addresses for different processes
- Note: Assume for now that all pages of the address space are resident in memory – no "page faults"

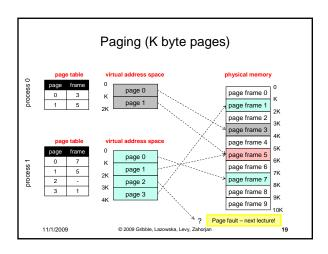
11/1/2009

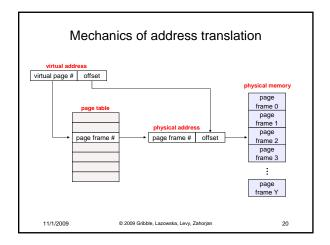
© 2009 Gribble, Lazowska, Levy, Zahorjan

Address translation

- · Translating virtual addresses
 - a virtual address has two parts: virtual page number & offset
 - virtual page number (VPN) is index into a page table
 - page table entry contains page frame number (PFN)
 - physical address is PFN::offset
- Page tables
 - managed by the OS
 - map virtual page number (VPN) to page frame number (PFN)
 - VPN is simply an index into the page table
 - one page table entry (PTE) per page in virtual address space
 - i.e., one PTE per VPN

11/1/2009 © 2009 Gribble, Lazowska, Levy, Zahorjan





Example of address translation

- Assume 32 bit addresses
 - assume page size is 4KB (4096 bytes, or 212 bytes)
 - VPN is 20 bits long (2²⁰ VPNs), offset is 12 bits long
- Let's translate virtual address 0x13325328
 - VPN is 0x13325, and offset is 0x328
 - assume page table entry 0x13325 contains value 0x03004
 - page frame number is 0x03004
 - VPN 0x13325 maps to PFN 0x03004
 - physical address = PFN::offset = 0x03004328

11/1/2009

© 2009 Gribble, Lazowska, Levy, Zahorjan

21

Page Table Entries (PTEs)

 1
 1
 1
 2
 20

 V
 R
 M
 prot
 page frame number

- PTE's control mapping
 - the valid bit says whether or not the PTE can be used
 - · says whether or not a virtual address is valid
 - it is checked each time a virtual address is used
 - the referenced bit says whether the page has been accessed
 - it is set when a page has been read or written to
 - the modified bit says whether or not the page is dirty
 - · it is set when a write to the page has occurred
 - the protection bits control which operations are allowed
 - · read, write, execute
 - the page frame number determines the physical page

22

24

physical page start address = PFN

11/1/2009 © 2009 Gribble, Lazowska, Levy, Zahorjan

Paging disadvantages

- Can still have internal fragmentation
 - process may not use memory in exact multiples of pages
 - Memory reference overhead
 - 2 references per address lookup (page table, then memory)
 - solution: use a hardware cache to absorb page table lookups
 - translation lookaside buffer (TLB) next class
 - Memory required to hold page tables can be large
 - need one PTE per page in virtual address space
 - 32 bit AS with 4KB pages = 2^{20} PTEs = 1,048,576 PTEs
 - 4 bytes/PTE = 4MB per page table
 - OS's have separate page tables per process
 - 25 processes = 100MB of page tables
 - solution: page the page tables (!!!)

(ow, my brain hurts...more later)

11/1/2009

© 2009 Gribble, Lazowska, Levy, Zahorjan

Paging advantages

- Easy to allocate physical memory
 - physical memory is allocated from free list of frames
 - to allocate a frame, just remove it from the free list
 - external fragmentation is not a problem!
 - managing variable-sized allocations is a huge pain in the neck
 - "buddy system"
 - problem still may exist in the kernel e.g., page tables may need to be allocated contiguously
- · Leads naturally to virtual memory
 - entire program need not be memory resident
 - take page faults using "valid" bit
 - all "chunks" are the same size (page size)
 - but paging was originally introduced to deal with external fragmentation, not to allow programs to be partially resident

11/1/2009

© 2009 Gribble, Lazowska, Levy, Zahorjan

Segmentation (We will be back to paging soon!)

- Paging
 - mitigates various memory allocation complexities (e.g.,
 - view an address space as a linear array of bytes
 - divide it into pages of equal size (e.g., 4KB)
 - use a page table to map virtual pages to physical page frames
 - page (logical) => page frame (physical)
- Segmentation
 - partition an address space into logical units
 - stack, code, heap, subroutines, .
 - a virtual address is <segment #, offset>

11/1/2009

© 2009 Gribble, Lazowska, Levy, Zahorian

25

27

29

What's the point?

- · More "logical"
 - absent segmentation, a linker takes a bunch of independent modules that call each other and linearizes them
 - they are really independent; segmentation treats them as
- · Facilitates sharing and reuse
 - a segment is a natural unit of sharing a subroutine or

26

- · A natural extension of variable-sized partitions
 - variable-sized partition = 1 segment/process
 - segmentation = many segments/process

11/1/2009 © 2009 Gribble, Lazowska, Levy, Zahorian

Hardware support

- · Segment table
 - multiple base/limit pairs, one per segment
 - segments named by segment #, used as index into table
 - a virtual address is <segment #, offset>
 - offset of virtual address added to base address of segment to yield physical address

11/1/2009

© 2009 Gribble, Lazowska, Levy, Zahorjan

Segment lookups physical memor base segment 0 segment # offset segment 1 11/1/2009 © 2009 Gribble, Lazowska, Levy, Zahorjan 28

Pros and cons

- Yes, it's "logical" and it facilitates sharing and reuse
- But it has all the horror of a variable partition system
 - except that linking is simpler, and the "chunks" that must be allocated are smaller than a "typical" linear address space
- · What to do?

11/1/2009

© 2009 Gribble, Lazowska, Levy, Zahorjan

Combining segmentation and paging

- Can combine these techniques
 - x86 architecture supports both segments and paging
- Use segments to manage logical units
 - stack, heap, code module, file, ...
 - segments vary in size, but are typically large (multiple pages)
- Use pages to partition segments into fixed-size chunks
 - each segment has its own page table
 - there is a page table per segment, rather than per user address
 - memory allocation becomes easy once again

· no contiguous allocation, no external fragmentation

Offset within page Segment # Page # Offset within segment 11/1/2009 © 2009 Gribble, Lazowska, Levy, Zahorjan 30

5

- Linux:
 - 1 kernel code segment, 1 kernel data segment
 - 1 user code segment, 1 user data segment
 - N task state segments (stores registers on context switch)
 - 1 "local descriptor table" segment (not really used)
 all of these segments are paged
- Note: this is a very limited/boring use of segments!

11/1/2009

© 2009 Gribble, Lazowska, Levy, Zahorjan

31