Surfaces

Reading

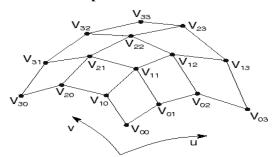
Foley et.al., Section 11.3

Recommended:

Bartels, Beatty, and Barsky. An Introduction to Splines for use in Computer Graphics and Geometric Modeling, 1987.

2

Tensor product Bézier surfaces



Given a grid of control points V_{ij} , forming a **control net**, contruct a surface S(u,v) by:

- treating rows of V as control points for curves $V_0(u),...,V_n(u)$.
- treating $V_0(u),...,V_n(u)$ as control points for a curve parameterized by v.

Building surfaces from curves

Let the geometry vector vary by a second parameter v:

$$S(u, v) = \mathbf{U} \cdot \mathbf{M} \cdot \begin{bmatrix} \mathbf{G}_{1}(v) \\ \mathbf{G}_{2}(v) \\ \mathbf{G}_{3}(v) \\ \mathbf{G}_{4}(v) \end{bmatrix}$$
$$\mathbf{G}_{i}(v) = \mathbf{V} \cdot \mathbf{M} \cdot \mathbf{g}_{i}$$
$$\mathbf{g}_{i} = \begin{bmatrix} \mathbf{g}_{i1} & \mathbf{g}_{i2} & \mathbf{g}_{i3} & \mathbf{g}_{i4} \end{bmatrix}^{T}$$

Geometry matrices

By transposing the geometry curve we get:

$$\mathbf{G}_{i}(v)^{T} = (\mathbf{V} \cdot \mathbf{M} \cdot \mathbf{g}_{i})^{T}$$

$$= \mathbf{g}_{i}^{T} \cdot \mathbf{M}^{T} \cdot \mathbf{V}^{T}$$

$$= [\mathbf{g}_{i1} \quad \mathbf{g}_{i2} \quad \mathbf{g}_{i3} \quad \mathbf{g}_{i4}] \cdot \mathbf{M}^{T} \cdot \mathbf{V}^{T}$$

5

Geometry matrices

Combining

$$\mathbf{G}_{i}(v) = \begin{bmatrix} \mathbf{g}_{i1} & \mathbf{g}_{i2} & \mathbf{g}_{i3} & \mathbf{g}_{i4} \end{bmatrix} \cdot \mathbf{M}^{T} \cdot \mathbf{V}^{T}$$

And

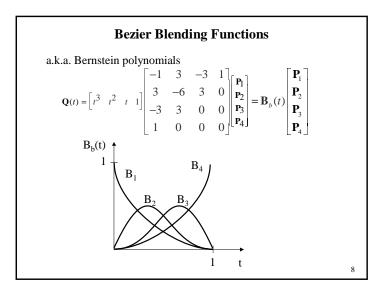
$$S(u, v) = \mathbf{U} \cdot \mathbf{M} \cdot \begin{bmatrix} \mathbf{G}_{1}(v) \\ \mathbf{G}_{2}(v) \\ \mathbf{G}_{3}(v) \\ \mathbf{G}_{4}(v) \end{bmatrix}$$

We get

$$S(u,v) = \mathbf{U} \cdot \mathbf{M} \cdot \begin{bmatrix} \mathbf{g}_{11} & \mathbf{g}_{12} & \mathbf{g}_{13} & \mathbf{g}_{14} \\ \mathbf{g}_{21} & \mathbf{g}_{22} & \mathbf{g}_{23} & \mathbf{g}_{24} \\ \mathbf{g}_{31} & \mathbf{g}_{32} & \mathbf{g}_{33} & \mathbf{g}_{34} \\ \mathbf{g}_{41} & \mathbf{g}_{42} & \mathbf{g}_{43} & \mathbf{g}_{44} \end{bmatrix} \mathbf{M}^{T} \cdot \mathbf{V}^{T}$$

6

Tensor product surfaces, cont. Let's walk through the steps: V_{32} V_{22} V_{23} V_{24} V_{24} V_{25} V



Matrix form

Tensor product surfaces can be written out explicitly:

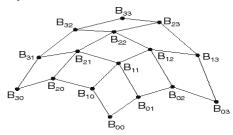
$$S(u,v) = \sum_{i=0}^{n} \sum_{j=0}^{n} V_{ij} B_{i}^{n}(u) B_{j}^{n}(v)$$

$$= \begin{bmatrix} v^{3} & v^{2} & v & 1 \end{bmatrix} \mathbf{M}_{B\acute{e}zier} \mathbf{V} \mathbf{M}_{B\acute{e}zier}^{T} \begin{bmatrix} u^{3} \\ u^{2} \\ u \\ 1 \end{bmatrix}$$

9

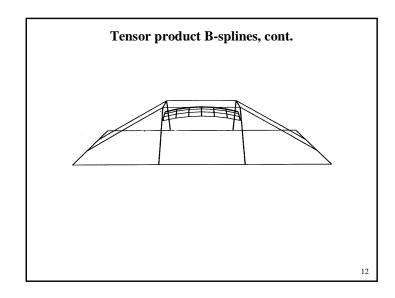
Tensor product B-spline surfaces

As with spline curves, we can piece together a sequence of Bézier surfaces to make a spline surface. If we enforce C2 continuity and local control, we get B-spline curves:



- treat rows of B as control points to generate Bézier control points in u.
- treat Bézier control points in u as B-spline control points in v.
- treat B-spline control points in v to generate Bézier control points in u.

10



Trimmed NURBS surfaces

Uniform B-spline surfaces are a special case of NURBS surfaces.

Sometimes, we want to have control over which parts of a NURBS surface get drawn.

For example:





We can do this by **trimming** the u-v domain.

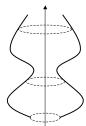
- Define a closed curve in the *u-v* domain (a **trim curve**)
- Do not draw the surface points inside of this curve.

It's really hard to maintain continuity in these regions, especially while animating.

13

15

Surfaces of revolution



Idea: rotate a 2D **profile curve** around an axis.

What kinds of shapes can you model this way?

14

Variations

Several variations are possible:

- Scale C(u) as it moves, possibly using length of T(v) as a scale factor
- Morph C(u) into some other curve C'(u) as it moves along T(v).
- ...

Constructing surfaces of revolution

Given: A curve C(u) in the yz-plane:

$$C(u) = \begin{bmatrix} 0 \\ c_y(u) \\ c_z(u) \\ 1 \end{bmatrix}$$

Let $R_x(\theta)$ be a rotation about the *x*-axis.

Find: A surface S(u,v) which is C(u) rotated about the *z*-axis.

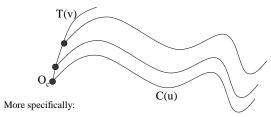
$$S(u, v) = \mathbf{R}_{\mathbf{x}}(v) \cdot C(u)$$

General sweep surfaces

The **surface** of **revolution** is a special case of a **swept surface**.

Idea: Trace out surface S(u,v) by moving a **profile curve** C(u) along a **trajectory curve** T(v).

$$S(u,v) = \mathbf{T}(T(v)) \cdot C(u)$$



- Suppose that C(u) lies in an (x_c, y_c) coordinate system with origin O_c .
- For every point along T(v), lay C(u) so that O_c coincides with T(v).

17

19

Orientation

The big issue:

• How to orient C(u) as it moves along T(v)?

Here are two options:

- 1. **Fixed** (or **static**): Just translate O_c along T(v).
- 2. Moving. Use the **Frenet frame** of T(v).
- · Allows smoothly varying orientation.
- Permits surfaces of revolution, for example.

18

Frenet frames

Motivation: Given a curve T(v), we want to attach a smoothly varying coordinate system.



To get a 3D coordinate system, we need 3 independent direction vectors.

$$\hat{t}(v) = normalize(T'(v))$$

$$\hat{b}(v) = normalize(T'(v) \times T''(v))$$

$$\hat{n}(v) = \hat{b}(v) \times \hat{t}(v)$$

As we move along T(v), the Frenet frame (t,b,n) varies smoothly.

Frenet swept surfaces

Orient the profile curve C(u) using the Frenet frame of the trajectory T(v):

- 1. Put C(u) in the **normal plane** nb.
- 2. Place O_c on T(v).
- 3. Align x_c for C(u) with -n.
- 4. Align y_c for C(u) with b.

If T(v) is a circle, you get a surface of revolution exactly?

Summary

What to take home:

- How to construct tensor product Bézier surfaces
- How to construct tensor product B-spline surfaces
- Surfaces of revolution
- Construction of swept surfaces from a profile and trajectory curve
 - With a fixed frame
 - · With a Frenet frame