### **Animation principles**

## Reading

#### Required:

 John Lasseter. Principles of traditional animation applied to 3D computer animation.
 Proceedings of SIGGRAPH (Computer Graphics) 21(4): 35-44, July 1987.

#### Recommended:

• Frank Thomas and Ollie Johnston, Disney animation: The Illusion of Life, Hyperion, 1981.

1

2

#### **Character animation**

**Goal**: make characters that move in a convincing way to communicate personality and mood.

Walt Disney developed a number of principles.

Computer graphics animators have adapted them to 3D animation.

## **Animation Principles**

The following are a set of principles to keep in mind:

- 1. Squash and stretch
- 2. Staging
- 3. Timing
- 4. Anticipation
- 5. Follow through
- 6. Overlapping action
- 7. Secondary action
- 8. Straight-ahead vs. pose-to-pose vs. blocking
- 9. Arcs
- 10. Slow in, slow out
- 11. Exaggeration
- 12. Appeal

We will consider each...

## **Squash and stretch**

**Squash**: flatten an object or character by pressure or by its own power.

**Stretch**: used to increase the sense of speed and emphasize the squash by contrast.

Note: keep volume constant!

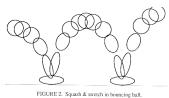




FIGURE 3. Squash & stretch in Luxo Jr.'s hop.

## Squash and stretch (cont'd)

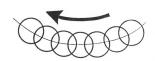


FIGURE 4a. In slow action, an object's position overlaps from frame to frame which gives the action a smooth appearance to the eye.



FIGURE 4b. Strobing occurs in a faster action when the object's positions do not overlap and the eye perceives seperate images.

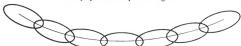




FIGURE 4c. Stretching the object so that it's positions overlap again will relieve the strobing effect.

5


## Squash and stretch (cont'd)




# Squash and stretch (cont'd)



### Squash and stretch (cont'd)







**Staging** 

Present the idea so it is unmistakably clear.

Audience can only see one thing at a time.

Useful guide: stage actions in silhouette.





In dialogue, characters face 3/4 towards the camera, not right at each other.

not right at each other.

# **Timing**

An action generally consists of anticipation, the action, and the reaction. Don't dwell too long on any of these.

Timing also reflects the weight of an object:

- light objects move quickly
- heavier objects move more slowly

Timing can completely change the meaning of an action.

## Timing (cont'd)

9

#### The many meanings of a simple head turn:

NO inbetweens
ONE inbetween
TWO inbetweens
THREE inbetweens
FOUR inbetweens
FIVE inbetweens
SIX inbetweens
SEVEN inbetweens
EIGHT inbetweens
NINE inbetweens
TEN inbetweens

hit by a tremendous force.
hit by a brick, frying pan.
nervous tic, muscle spasm.
dodging a thrown brick.
giving a crisp order (move it!)
a more friendly order (c'mon!)
sees a sportscar he always wanted
trying to get a better look...
searching for something on shelf
considering thoughtfully
stretching a sore muscle

10

12

# **Anticipation**

An action has three parts: anticipation, action, reaction.

Anatomical motivation: a muscle must extend before it can contract.





Prepares audience for action so they know what to expect.

Directs audience's attention.

# Anticipation (cont'd)

Amount of anticipation (combined with timing) can affect perception of speed or weight.





14

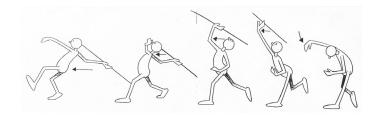
16

13


# **Follow through**

Actions seldom come to an abrupt stop.

Physical motivation: inertia



# Follow through (cont'd)





## Overlapping and secondary action

#### **Overlapping action**

One part intiates ("leads") the move. Others follow in turn.

Hip leads legs, but eyes often lead the head.

Loose parts move slower and drag behind.

Overlaps apply to intentions. Example: settling into the house at night.

- Close the door
- Lock the door
- Take off the coat
- etc...

Each action doesn't come to a complete finish before the next starts.

#### **Secondary action**

An action that emphasizes the main point but is secondary to it.

17

# Straight-ahead vs. pose-to-pose vs. blocking

Straight ahead: proceed from frame to frame without planning where you want to be in ten frames. Can be wild, spontaneous.

Pose-to-pose: Define keyframes and "inbetweens".


Blocking: Computer graphics animators adaptation

- Start key-framing at the top of the hierarchy.
- Refine level by level.
- Keyframes for different parts need not happen at the same time.

18

#### **Arcs**


Avoid straight lines since most things in nature move in arcs.



#### Slow in and slow out

An extreme pose can be emphasized by slowing down as you get to it (and as you leave it).

In practice, many things do not move abruptly but start and stop gradually.







20

# **Exaggeration**

Get to the heart of the idea and emphasize it so the audience can see it.





**Appeal** 

The character must interest the viewer.

It doesn't have to be cute and cuddly.

Design, simplicity, behavior all affect appeal.

Example: Luxo, Jr. is made to appear childlike.

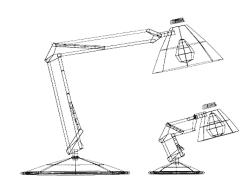


FIGURE 11. Varying the scale of different parts of Dad created the child-like proportions of Luxo Jr.


22

24

child-like proportions of Luxo Jr.

# Appeal (cont'd)

Note: avoid perfect symmetries.



# Appeal (cont'd)

21

Note: avoid perfect symmetries.



