

Building Java Programs

Chapter 5 Lecture 5-2: Random Numbers

reading: 5.1, 5.6







```
int getRandomNumber()
{
    return 4; // chosen by fair dice roll.
    // guaranteed to be random.
}
```

http://xkcd.com/221/

Randomness

- Lack of predictability: don't know what's coming next
- Random process: outcomes do not follow a deterministic pattern (math, statistics, probability)
- Lack of bias or correlation (statistics)
- Relevant in lots of fields
 - Genetic mutations (biology)
 - Quantum processes (physics)
 - Random walk hypothesis (finance)
 - Cryptography (computer science)
 - Game theory (mathematics)
 - Determinism (religion)

Pseudo-Randomness

- Computers generate numbers in a predictable way using a mathematical formula
- Parameters may include current time, mouse position
 - In practice, hard to predict or replicate
- True randomness uses natural processes
 - Atmospheric noise (http://www.random.org/)
 - Lava lamps (patent #5732138)
 - Radioactive decay

The Random class

- A Random object generates pseudo-random numbers.
 - Class Random is found in the java.util package. import java.util.*;

Method name	Description
nextInt()	returns a random integer
nextInt(max)	returns a random integer in the range [0, max)
	in other words, 0 to max-1 inclusive
nextDouble()	returns a random real number in the range [0.0, 1.0)

Example:

```
Random rand = new Random();
int randomNumber = rand.nextInt(10);  // 0-9
```

Generating random numbers

Common usage: to get a random number from 1 to N

```
int n = rand.nextInt(20) + 1; // 1-20 inclusive
```

To get a number in arbitrary range [min, max] inclusive:

```
name.nextInt(size of range) + min
```

Where size of range is (max - min + 1)

Example: A random integer between 4 and 10 inclusive:

```
int n = rand.nextInt(7) + 4;
```

Random questions

Given the following declaration, how would you get:

```
Random rand = new Random();
```

A random number between 1 and 47 inclusive?

```
int random1 = rand.nextInt(47) + 1;
```

A random number between 23 and 30 inclusive?

```
int random2 = rand.nextInt(8) + 23;
```

A random even number between 4 and 12 inclusive?

```
int random3 = rand.nextInt(5) * 2 + 4;
```

Random and other types

- nextDouble method returns a double between 0.0 1.0
 - Example: Get a random GPA value between 1.5 and 4.0: double randomGpa = rand.nextDouble() * 2.5 + 1.5;
- Any set of possible values can be mapped to integers
 - code to randomly play Rock-Paper-Scissors:

```
int r = rand.nextInt(3);
if (r == 0) {
    System.out.println("Rock");
} else if (r == 1) {
    System.out.println("Paper");
} else { // r == 2
    System.out.println("Scissors");
}
```

Random question

 Write a program that simulates rolling of two 6-sided dice until their combined result comes up as 7.

```
2 + 4 = 6
3 + 5 = 8
5 + 6 = 11
1 + 1 = 2
4 + 3 = 7
You won after 5 tries!
```

Random answer

```
// Rolls two dice until a sum of 7 is reached.
import java.util.*;
public class Dice {
    public static void main(String[] args) {
        Random rand = new Random();
        int tries = 0;
        int sum = 0;
        while (sum != 7) {
            // roll the dice once
            int roll1 = rand.nextInt(6) + 1;
            int roll2 = rand.nextInt(6) + 1;
            sum = roll1 + roll2;
            System.out.println(roll1 + " + " + roll2 + " = " + sum);
            tries++;
        System.out.println("You won after " + tries + " tries!");
```

Point objects

- Java has a class of objects named Point.
 - They store two values, an (x, y) pair, in a single variable.
 - They have useful methods we can call in our programs.
 - To use Point, you must write:

```
import java.awt.*;
```

• Two ways to construct a Point object:

```
Point name = new Point(x, y);
Point name = new Point(); // the origin (0, 0)
```

Examples:

```
Point p1 = new Point(5, -2);
Point p2 = new Point();
```

Point data and methods

• Data stored in each Point object:

Field name	Description	
X	the point's x-coordinate	
У	the point's y-coordinate	

• Methods of each Point object:

Method name	Description
distance(p)	how far away the point is from point p
setLocation(X, Y)	sets the point's x and y to the given values
translate(dx, dy)	adjusts the point's x and y by the given amounts

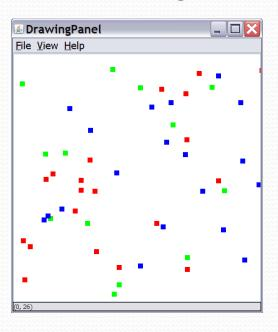
Random drawing question

- Write a program that draws 100x100 rectangles at random (x, y) positions within a 500x500 DrawingPanel.
- The rectangles' color should be randomly chosen between red, green, and blue.
- Print how far away the upper left corner of the rectangle is from the middle of the screen

Random drawing question

- Modify the rectangle program to draw randomly placed/ colored 10x10 rectangles until it draws 20 red ones.
 - Break up your program using static methods.
 - Print a line of output each time a red rectangle is drawn:

```
Drew red #1 at (120, 312)
Drew red #2 at (285, 337)
Drew red #3 at (410, 251)
Drew red #4 at (15, 372)
Drew red #5 at (61, 248)
```



 Make the DrawingPanel animate by calling its sleep method between each rectangle drawn.

Random question

- Write a program that plays an adding game.
 - Ask user to solve random adding problems with 2-5 numbers.
 - The user gets 1 point for a correct answer, 0 for incorrect.
 - The program stops after 3 incorrect answers.

$$4 + 10 + 3 + 10 = 27$$

 $9 + 2 = 11$
 $8 + 6 + 7 + 9 = 25$
Wrong! The answer was 30
 $5 + 9 = 13$
Wrong! The answer was 14
 $4 + 9 + 9 = 22$
 $3 + 1 + 7 + 2 = 13$
 $4 + 2 + 10 + 9 + 7 = 42$
Wrong! The answer was 32
You earned 4 total points.

Random answer

```
// Asks the user to do adding problems and scores them.
import java.util.*;
public class AddingGame {
    public static void main(String[] args) {
        Scanner console = new Scanner(System.in);
        Random rand = new Random();
        // play until user gets 3 wrong
        int points = 0;
        int wrong = 0;
        while (wrong < 3) {</pre>
            int result = play(console, rand); // play one game
            if (result == 0) {
                wrong++;
            } else {
                points++;
        System.out.println("You earned " + points + " total points.");
```

Random answer 2

// Builds one addition problem and presents it to the user. // Returns 1 point if you get it right, 0 if wrong. public static int play(Scanner console, Random rand) { // print the operands being added, and sum them int operands = rand.nextInt(4) + 2;int sum = rand.nextInt(10) + 1; System.out.print(sum); for (int i = 2; $i \le operands$; i++) { int n = rand.nextInt(10) + 1;sum += n;System.out.print(" + " + n); System.out.print(" = "); // read user's guess and report whether it was correct int guess = console.nextInt(); if (quess == sum) { return 1; } else { System.out.println("Wrong! The answer was " + total); return 0;