CSE 143 Lecture 7

Stacks and Queues

slides created by Marty Stepp

http://www.cs.washington.edu/143/

Runtime Efficiency (13.2)

- efficiency: A measure of the use of computing resources by code.
 - can be relative to speed (time), memory (space), etc.
 - most commonly refers to run time
- Assume the following:
 - Any single Java statement takes the same amount of time to run.
 - A method call's runtime is measured by the total of the statements inside the method's body.
 - A loop's runtime, if the loop repeats N times, is N times the runtime of the statements in its body.

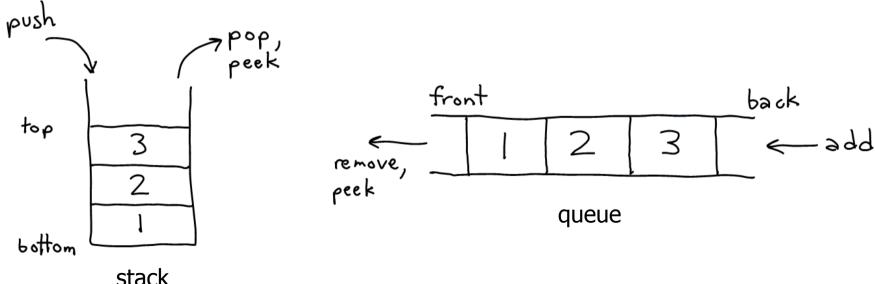
ArrayList methods

Which operations are most/least efficient, and why?

add(value)	appends value at end of list	
add(index, value)	inserts given value at given index, shifting subsequent values right	
clear()	removes all elements of the list	
indexOf(value)	returns first index where given value is found in list (-1 if not found)	
get (index)	returns the value at given index	
remove(index)	re (index) removes/returns value at given index, shifting subsequent values left	
set(index, value)	replaces value at given index with given value	
size()	returns the number of elements in list	
toString()	returns a string representation of the list such as "[3, 42, -7, 15]"	

Stacks and queues

- Sometimes it is good to have a collection that is less powerful, but is optimized to perform certain operations very quickly.
- Today we will examine two specialty collections:
 - stack: Retrieves elements in the reverse of the order they were added.
 - queue: Retrieves elements in the same order they were added.



Abstract data types (ADTs)

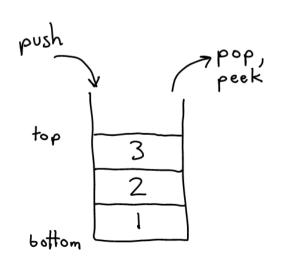
- abstract data type (ADT): A specification of a collection of data and the operations that can be performed on it.
 - Describes what a collection does, not how it does it
- We don't know exactly how a stack or queue is implemented, and we don't need to.
 - We just need to understand the idea of the collection and what operations it can perform.

(Stacks are usually implemented with arrays; queues are often implemented using another structure called a linked list.)

Stacks

- **stack**: A collection based on the principle of adding elements and retrieving them in the opposite order.
 - Last-In, First-Out ("LIFO")
 - The elements are stored in order of insertion,
 but we do not think of them as having indexes.
 - The client can only add/remove/examine the last element added (the "top").

- basic stack operations:
 - push: Add an element to the top.
 - pop: Remove the top element.
 - peek: Examine the top element.



Stacks in computer science

- Programming languages and compilers:
 - method calls are placed onto a stack (call=push, return=pop)
 - compilers use stacks to evaluate expressions

method3	return var local vars parameters
method2	return var local vars parameters
method1	return var local vars parameters

- Matching up related pairs of things:
 - find out whether a string is a palindrome
 - examine a file to see if its braces { } and other operators match
 - convert "infix" expressions to "postfix" or "prefix"
- Sophisticated algorithms:
 - searching through a maze with "backtracking"
 - many programs use an "undo stack" of previous operations

Class Stack

Stack< E >()	constructs a new stack with elements of type E
push (value)	places given value on top of stack
pop()	removes top value from stack and returns it; throws EmptyStackException if stack is empty
peek()	returns top value from stack without removing it; throws EmptyStackException if stack is empty
size()	returns number of elements in stack
isEmpty()	returns true if stack has no elements

- Stack has other methods, but we forbid you to use them.

Stack limitations/idioms

Remember: You cannot loop over a stack in the usual way.

```
Stack<Integer> s = new Stack<Integer>();

for (int i = 0; i < s.size(); i++) {
    do something with s.get(i);
}</pre>
```

- Instead, you must pull contents out of the stack to view them.
 - common idiom: Removing each element until the stack is empty.

```
while (!s.isEmpty()) {
    do something with s.pop();
}
```

Exercise

Consider an input file of exam scores in reverse ABC order:

Yeilding	Janet	87
White	Steven	84
Todd	Kim	52
Tashev	Sylvia	95

Write code to print the exam scores in ABC order using a stack.

– What if we want to further process the exams after printing?

What happened to my stack?

- Suppose we're asked to write a method max that accepts a Stack of integers and returns the largest integer in the stack.
 - The following solution is seemingly correct:

```
// Precondition: s.size() > 0
public static void max(Stack<Integer> s) {
   int maxValue = s.pop();
   while (!s.isEmpty()) {
      int next = s.pop();
      maxValue = Math.max(maxValue, next);
   }
   return maxValue;
}
```

– The algorithm is correct, but what is wrong with the code?


What happened to my stack?

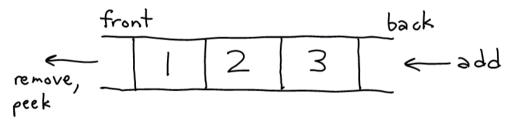
- The code destroys the stack in figuring out its answer.
 - To fix this, you must save and restore the stack's contents:

```
public static void max(Stack<Integer> s) {
    Stack<Integer> backup = new Stack<Integer>();
    int maxValue = s.pop();
    backup.push(maxValue);
    while (!s.isEmpty()) {
        int next = s.pop();
        backup.push(next);
        maxValue = Math.max(maxValue, next);
    while (!backup.isEmpty()) {
        s.push(backup.pop());
    return maxValue;
```

Queues

- queue: Retrieves elements in the order they were added.
 - First-In, First-Out ("FIFO")
 - Elements are stored in order of insertion but don't have indexes.
 - Client can only add to the end of the queue, and can only examine/remove the front of the queue.





- basic queue operations:
 - add (enqueue): Add an element to the back.
 - remove (dequeue): Remove the front element.
 - peek: Examine the top element.

Queues in computer science

Operating systems:

- queue of print jobs to send to the printer
- queue of programs / processes to be run
- queue of network data packets to send

Programming:

- modeling a line of customers or clients
- storing a queue of computations to be performed in order

Real world examples:

- people on an escalator or waiting in a line
- cars at a gas station (or on an assembly line)

Programming with Queues

add(value)	places given value at back of queue
remove()	removes value from front of queue and returns it; throws a NoSuchElementException if queue is empty
peek()	returns front value from queue without removing it; returns null if queue is empty
size()	returns number of elements in queue
isEmpty()	returns true if queue has no elements

```
Queue<Integer> q = new LinkedList<Integer>();
q.add(42);
q.add(-3);
q.add(17);  // front [42, -3, 17] back
System.out.println(q.remove());  // 42
```

- IMPORTANT: When constructing a queue you must use a new LinkedList object instead of a new Queue object.
 - This has to do with a topic we'll discuss later called *interfaces*.

Queue idioms

As with stacks, must pull contents out of queue to view them.

```
while (!q.isEmpty()) {
    do something with q.remove();
}
```

another idiom: Examining each element exactly once.

```
int size = q.size();
for (int i = 0; i < size; i++) {
    do something with q.remove();
    (including possibly re-adding it to the queue)
}</pre>
```

Why do we need the size variable?

Mixing stacks and queues

- We often mix stacks and queues to achieve certain effects.
 - Example: Reverse the order of the elements of a queue.

```
Queue<Integer> q = new LinkedList<Integer>();
q.add(1);
q.add(2);
q.add(3);
                            // [1, 2, 3]
Stack<Integer> s = new Stack<Integer>();
while (!q.isEmpty()) {
                            // Q -> S
    s.push(q.remove());
                        // S -> Q
while (!s.isEmpty()) {
    q.add(s.pop());
System.out.println(q);
                            // [3, 2, 1]
```

Exercise

- Modify our exam score program so that it reads the exam scores into a queue and prints the queue.
 - Next, filter out any exams where the student got a score of 100.
 - Then perform your previous code of reversing and printing the remaining students.
 - What if we want to further process the exams after printing?

Exercises

 Write a method stutter that accepts a queue of integers as a parameter and replaces every element of the queue with two copies of that element.

```
- front [1, 2, 3] back
becomes
front [1, 1, 2, 2, 3, 3] back
```

- Write a method mirror that accepts a queue of strings as a parameter and appends the queue's contents to itself in reverse order.
 - front [a, b, c] back
 becomes
 front [a, b, c, c, b, a] back

Exercise

• A *postfix expression* is a mathematical expression but with the operators written after the operands rather than before.

```
1 + 1 becomes 1 1 + 1 + 2 * 3 + 4 becomes 1 2 3 * + 4 +
```

- Write a method postfixEvaluate that accepts a postfix expression string, evaluates it, and returns the result.
 - All operands are integers; legal operators are + and *

```
postFixEvaluate("1 2 3 * + 4 +") returns 11
```

- The algorithm: Use a stack
 - When you see operands, push them.
 - When you see an operator, pop the last two operands, apply the operator, and push the result onto the stack.
 - When you're done, the one remaining stack element is the result.