Web Programming Step by Step

Lecture 5
Floating and Positioning
Reading: 4.3 - 4.5

Except where otherwise noted, the contents of this presentation are Copyright 2009 Marty Stepp and Jessica Miller.



4.3: Floating Elements

- 4.1: Styling Page Sections
- 4.2: Introduction to Layout
- 4.3: Floating Elements
- 4.4: Sizing and Positioning

The CSS float property (reference) (4.3.1)

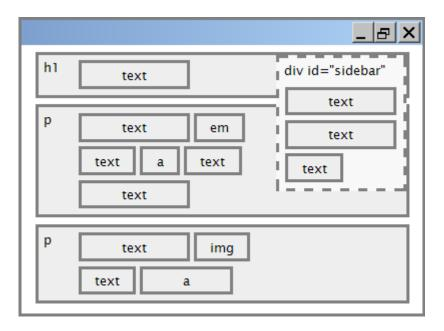
```
img.headericon {
    float: right; width: 130px;
}

Borat Sagdiyev (born July 30, 1972) is a fictional Kazakhstani journalist played by British-Jewish comedian Sacha Baron Cohen. He is the main character portrayed in the controversial and successful film Borat: Cultural Learnings of America for Make Benefit Glorious ...
```

property	description
float	side to hover on; can be left, right, or none (default)

• removed from normal document flow; underlying text wraps around as necessary

Floating elements diagram



Common float bug: missing width

I am not floating, no width

I am floating right, no width

I am not floating, 45% width

I am floating right, 45% width

- often floating block elements must have a width property value
 - if no width is specified, the floating element may occupy 100% of the page width, so no content can wrap around it

The clear property (4.3.2)

Homestar Runner is a Flash animated Internet cartoon. It mixes surreal humour with references to 1980s and 1990s pop culture, notably video games, classic television and popular music.



My Homestar Runner Fan Site

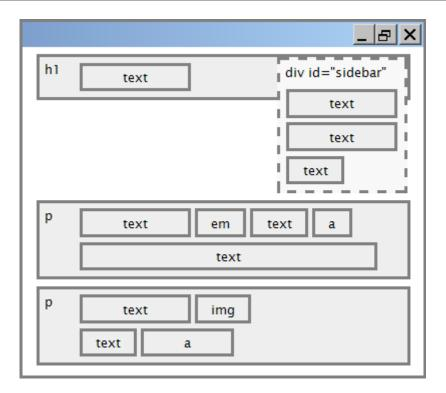
output

r	property	description	
C	clear	disallows floating elements from overlapping this element; can be left, right, or none (default)	

Clear diagram

```
div#sidebar { float: right; }
p { clear: right; }

CSS
```



4.4: Sizing and Positioning

- 4.1: Styling Page Sections
- 4.2: Introduction to Layout
- 4.3: Floating Elements
- 4.4: Sizing and Positioning

The position property (examples) (4.4.2)

```
div#ad {
   position: fixed;
   right: 10%;
   top: 45%;
}

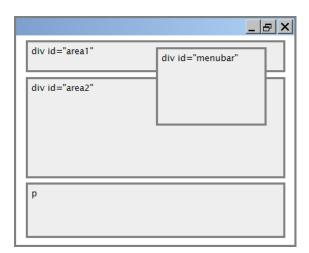
CSS
```

property	value	description Here I am	
	static	default position	
nogition	relative	offset from its normal static position	
position	absolute	a fixed position within its containing element	
	fixed	a fixed position within the browser window	
top, bottom, left, right	positions of box's corners		

Absolute positioning

```
#sidebar {
   position: absolute;
   left: 400px;
   top: 50px;
}
```

- removed from normal flow (like floating ones)
- positioned relative to the block element containing them (assuming that block also uses absolute or relative positioning)
- actual position determined by top, bottom, left, right values
- should often specify a width property as well

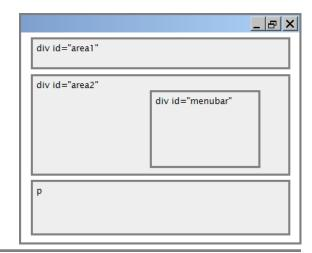


Relative positioning

#area2 { position: relative; }

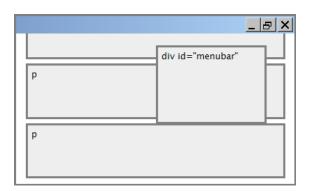
CSS

- absolute-positioned elements are normally positioned at an offset from the corner of the overall web page
- to instead cause the absolute element to position itself relative to some other element's corner, wrap the absolute element in an element whose position is relative



Fixed positioning

- removed from normal flow (like floating ones)
- positioned relative to the browser window
 - even when the user scrolls the window, element will remain in the same place



Alignment vs. float vs. position

- 1. if possible, lay out an element by aligning its content
 - horizontal alignment: text-align
 - set this on a block element; it aligns the content within it (not the block element itself)
 - o vertical alignment: vertical-align
 - set this on an inline element, and it aligns it vertically within its containing element
- 2. if alignment won't work, try floating the element
- 3. if floating won't work, try positioning the element
 - o absolute/fixed positioning are a last resort and should not be overused

Details about inline boxes

- size properties (width, height, min-width, etc.) are ignored for inline boxes
- margin-top and margin-bottom are ignored, but margin-left and margin-right are not
- the containing block box's text-align property controls horizontal position of inline boxes within it
 - o text-align does not align block boxes within the page
- each inline box's vertical-align property aligns it vertically within its block box

The vertical-align property

property	description
vertical-align	specifies where an inline element should be aligned vertically, with respect to other content on the same line within its block element's box

can be top, middle, bottom, baseline (default), sub,
 super, text-top, text-bottom, or a length value or %
 baseline means aligned with bottom of non-hanging letters



vertical-align example

Don't be sad! Turn that frown

upside down!



Smiling burns calories, you



Anyway, look at this cute puppy; isn't he adorable! So cheer up, and have a nice

output

Common bug: space under image

```
<img src="images/smiley.png" alt="smile" />

HTML
```



- \bullet red space under the image, despite padding and margin of 0
- this is because the image is vertically aligned to the baseline of the paragraph (not the same as the bottom)
- setting vertical-align to bottom fixes the problem (so does setting line-height to 0px)