



### □ defect — mistake committed by a human as seen as a problem in the code □ failure — visible error: program violates its specification □ root cause — core issue that led to the defect □ [One set of definitions — there are others] □ Debugging starts when a failure is observed □ During any phase of testing or in the field







### First defense: Impossible by design

- In the language
  - □ Java makes memory overwrite errors impossible
- □ In the protocols/libraries/modules
  - □ TCP/IP guarantees that data is not reordered
  - BigInteger guarantees that there is no overflow
- □ In self-imposed conventions
  - Banning recursion prevents infinite recursion/insufficient stack – although it may push the problem elsewhere
  - □ Immutable data structure guarantees behavioral equality
  - □ Caution: You must maintain the discipline

CSE 331 Autumn 2011

### Second defense: Correctness

- Get things right the first time
  - □ Think before you code. Don't code before you think!
  - If you're making lots of easy-to-find defects, you're also making hard-to-find defects don't use the compiler as crutch
  - Especially true, when debugging is going to be hard
  - □ Concurrency, real-time environment, no access to customer environment,
  - Simplicity is key
    - Modularity
      - Divide program into chunks that are easy to understand

    - Use abstract data types with well-defined interfaces
       Use defensive programming; avoid rep exposure
    - - Write specs for all modules, so that an explicit, well-defined contract exists between each module and its clients

### Strive for simplicity

- "There are two ways of constructing a software desian:
- One way is to make it so simple that there are obviously no deficiencies, and
- the other way is to make it so complicated that there are no obvious deficiencies.

The first method is far more difficult."

"Debugging is twice as hard as writing the code in the first place. Therefore, if you write the code as cleverly as possible, you are, by definition, not smart enough to debug it."



Sir Anthony Hoare



Brian Kerniahan

### Third defense: Immediate visibility

- □ If we can't prevent errors, we can try to localize them to a small part of the program
  - □ Assertions: catch errors early, before they contaminate and are perhaps masked by further computation
  - □ Unit testing: when you test a module in isolation, you can be confident that any error you find is due to a defect in that unit (unless it's in the test driver)
  - $\hfill \square$  Regression testing: run tests as often as possible when changing code. If there is a failure, chances are there's a mistake in the code you just changed
- □ When localized to a single method or small module, defects can usually be found simply by studying the program text

CSE 331 Autumn 2011

### Benefits of immediate visibility

- □ The key difficulty of debugging is to find the defect: the code fragment responsible for an observed
  - □ A method may return an erroneous result, but be itself error-free, if there is prior corruption of representation
- □ The earlier a problem is observed, the easier it is to fix
  - Frequently checking the rep invariant helps
- □ General approach: fail-fast
  - Check invariants, don't just assume them
  - □ Don't (usually) try to recover from errors it may just mask

CSE 331 Autumn 2011

### Don't hide errors

```
// k is guaranteed to be present in a
int i = 0;
while (true) {
  if (a[i]==k) break;
```

- □ This code fragment searches an array a for a value k.
  - □ Value is guaranteed to be in the array
  - What if that guarantee is broken (by a defect)?
- □ Temptation: make code more "robust" by not failing

### Don't hide errors

```
// k is guaranteed to be present in a
int i = 0;
while (i<a.length) {
  if (a[i]==k) break;
□ Now at least the loop will always terminate
  ■ But it is no longer guaranteed that a[i]==k
  ■ If other code relies on this, then problems arise later
```

defect and the failure

### Don't hide errors

```
// k is guaranteed to be present in a
int i = 0;
while (i<a.length) {
  if (a[i]==k) break;
assert (i=a.length) : "key not found";
```

- Assertions let us document and check invariants.
  - Abort/debug program as soon as problem is detected: turn an error into a failure
- But the assertion is not checked until we use the data, which might be a long time after the original error
  - "why isn't the key in the array?"

CSE 331 Autumn 2011

### Checks In Production Code

□ Should you include assertions and checks in production

□ This makes it harder to see the link between the

- Yes: stop program if check fails don't want to take chance program will do something wrong
- No: may need program to keep going, maybe defect does not have such bad consequences (the failure is acceptable)
- □ Correct answer depends on context!
- □ Ariane 5 program halted because of overflow in unused value, exception thrown but not handled until top level, rocket crashes... [although the full story is more complicated]

CSE 331 Autumn 2011

### Regression testing

□ Whenever you find and fix a defect

Do you want a lecture aression testina?

- Add a test for it
- Re-run all your tests
- □ Why is this a good idea?
  - Often reintroduce old defects while fixing new ones
  - Helps to populate test suite with good tests
  - □ If a defect happened once, it could well happen again
- □ Run regression tests as frequently as you can afford to
  - Automate the process
  - □ Make concise test suites, with few superfluous tests

CSE 331 Autumn 2011

### Last resort: debugging

- □ Defects happen people are imperfect
  - □ Industry average: 10 defects per 1000 lines of code ("kloc")
- Defects that are not immediately localizable happen
  - □ Found during integration testing
  - Or reported by user
- □ The cost of finding and fixing an error usually goes up by an order of magnitude for each lifecycle phase it passes through
- □ step 1 Clarify symptom (simplify input), create test
- □ step 2 Find and understand cause, create better test
- □ step 3 Fix
- □ step 4 Rerun all tests

CSE 331 Autumn 2011

### The debugging process

- □ step 1 find a small, repeatable test case that produces the failure (may take effort, but helps clarify the defect, and also gives you something for regression)
  - Don't move on to next step until you have a repeatable test
- □ step 2 narrow down location and proximate cause
- □ Study the data / hypothesize / experiment / repeat
- □ May change the code to get more information
- □ Don't move on to next step until you understand the cause
- □ step 3 fix the defect
  - □ Is it a simple typo, or design flaw? Does it occur elsewhere?
- □ step 4 add test case to regression suite
  - □ Is this failure fixed? Are any other new failures introduced?

### Debugging and the scientific method

- Debugging should be systematic
  - □ Carefully decide what to do flailing can be an instance of an epic fail
  - Keep a record of everything that you do
  - □ Don't get sucked into fruitless avenues
- □ Formulate a hypothesis
- Design an experiment
- □ Perform the experiment
- □ Adjust your hypothesis and continue



### Reducing input size example

// returns true iff sub is a substring of full
// (i.e. iff there exists A,B s.t.full=A+sub+B)

boolean contains(String full, String sub);

- User bug report
  - □ It con't find the string "very happy" within:

    "Fáilte, you are very welcome! Hi Seán! I am very very happy to see you all."
- Less than ideal responses
  - See accented characters, panic about not having thought about unicode, and go diving for your Java texts to see how that is handled
  - □ Try to trace the execution of this example
- □ Better response: simplify/clarify the symptom

CSE 331 Autumn 2011

### Reducing absolute input size

- □ Find a simple test case by divide-and-conquer
- □ Pare test down can't find "very happy" within
- "Fáilte, you are very welcome! Hi Seán! I am very very happy to see you all."
  - "I am very very happy to see you all."
  - "very very happy"
- □ Can find "very happy" within
  - "very happy"
- □ Can't find "ab" within "aab"

CSE 331 Autumn 2011

### Reducing relative input size

- Sometimes it is helpful to find two almost identical test cases where one gives the correct answer and the other does not
  - □ Can't find "very happy" within
    - "I am very very happy to see you all."
  - □ Can find "very happy" within
    - "I am very happy to see you all."

CSE 331 Autumn 2011

### General strategy: simplify


- □ In general: find simplest input that will provoke failure
  - Usually not the input that revealed existence of the defect
- Start with data that revealed defect
  - □ Keep paring it down (binary search "by you" can help)
  - □ Often leads directly to an understanding of the cause
- $\hfill\square$  When not dealing with simple method calls
  - □ The "test input" is the set of steps that reliably trigger the failure
  - Same basic idea

CSE 331 Autumn 2011

### Localizing a defect

- Take advantage of modularity
  - □ Start with everything, take away pieces until failure goes
  - $f\square$  Start with nothing, add pieces back in until failure appears
- □ Take advantage of modular reasoning
  - □ Trace through program, viewing intermediate results
- $\hfill\Box$  Binary search speeds up the process
  - Error happens somewhere between first and last statement
  - □ Do binary search on that ordered set of statements

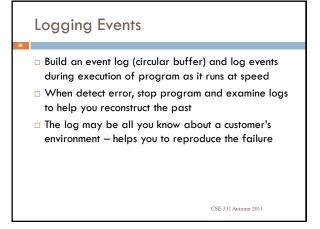
### binary search on buggy code public class MotionDetector { private boolean first = true no problem yet private Matrix prev = new Matrix(); public Point apply(Matrix current) { if (first) { prev = current; Check Matrix motion = new Matrix(); at half-way point getDifference(prev,current,motion); applyThreshold(motion,motion,10); labelImage (motion, motion); Hist hist = getHistogram(motion); int top = hist.getMostFrequent(); applyThreshold(motion,motion,top,top); Point result = getCentroid(motion); prev.copy(current); problem exists return result;



# Detecting Bugs in the Real World Real Systems Large and complex (duh!) Collection of modules, written by multiple people Complex input Many external interactions Non-deterministic Replication can be an issue Infrequent failure Instrumentation eliminates the failure Defects cross abstraction barriers Large time lag from corruption (defect) to detection (failure)



# Debugging In Harsh Environments - Failure is nondeterministic, difficult to reproduce - Can't print or use debugger - Can't change timing of program (or defect/failure depends on timing)



### Tricks for Hard Bugs Rebuild system from scratch, or restart/reboot Find the bug in your build system or persistent data structures Explain the problem to a friend Make sure it is a bug — program may be working correctly and you don't realize it! Minimize input required to exercise bug (exhibit failure) Add checks to the program Minimize distance between error and detection/failure Use binary search to narrow down possible locations Use logs to record events in history

