



CSE332: Data Abstractions Lecture 25: Amortized Analysis

Dan Grossman Spring 2012

Amortized

- Recall our plain-old stack implemented as an array that doubles its size if it runs out of room
 - How can we claim push is O(1) time if resizing is O(n) time?
 - We can't, but we can claim it's an O(1) amortized operation
- What does amortized mean?
- When are amortized bounds good enough?
- · How can we prove an amortized bound?

Will just do two simple examples

- Text has more sophisticated examples and proof techniques
- Idea of how amortized describes average cost is essential

Spring 2012

CSE332: Data Abstractions

Amortized Complexity

If a sequence of M operations takes O(M f(n)) time, we say the amortized runtime is O(f(n))

Amortized bound: worst-case guarantee over sequences of operations

- Example: If any n operations take O(n), then amortized O(1)
- Example: If any n operations take $O(n^3)$, then amortized $O(n^2)$
- The worst case time per operation can be larger than f (n)
 - For example, maybe f (n) =1, but the worst-case is n
- But the worst-case for any sequence of M operations is O(M f(n))

Amortized guarantee ensures the average time per operation for any sequence is $O(\mathbf{f}(\mathbf{n}))$

Spring 2012 CSE332: Data Abstractions

"Building Up Credit"

- Can think of preceding "cheap" operations as building up "credit" that can be used to "pay for" later "expensive" operations
- Because any sequence of operations must be under the bound, enough "cheap" operations must come first
 - Else a prefix of the sequence would violate the bound

Spring 2012 CSE332: Data Abstractions

Example #1: Resizing stack

From lecture 1: A stack implemented with an array where we double the size of the array if it becomes full

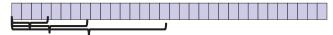
Claim: Any sequence of push/pop/isEmpty is amortized O(1)

Need to show any sequence of \mathbf{M} operations takes time $O(\mathbf{M})$

- Recall the non-resizing work is O(M) (i.e., M*O(1))
- The resizing work is proportional to the total number of element copies we do for the resizing
- So it suffices to show that:

After ${\bf M}$ operations, we have done < ${\bf 2M}$ total element copies (So number of copies per operation is bounded by a constant)

Amount of copying



After M operations, we have done < 2M total element copies

Let n be the size of the array after M operations

- Then we have done a total of:

$$n/2 + n/4 + n/8 + ...$$
 INITIAL_SIZE < n element copies

 Because we must have done at least enough push operations to cause resizing up to size n:

 $M \ge n/2$

- So

 $2M \ge n > number of element copies$

Spring 2012 CSE332: Data Abstractions 5 Spring 2012 CSE332: Data Abstractions

Other approaches

- If array grows by a constant amount (say 1000), operations are not amortized O(1)
 - After $O(\mathbf{M})$ operations, you may have done $\Theta(\mathbf{M}^2)$ copies
- If array shrinks when 1/2 empty, operations are not amortized O(1)
 - Terrible case: pop once and shrink, push once and grow, pop once and shrink, ...
- · If array shrinks when 3/4 empty, it is amortized O(1)
 - Proof is more complicated, but basic idea remains: by the time an expensive operation occurs, many cheap ones occurred

Spring 2012 CSE332: Data Abstractions

Example #2: Queue with two stacks

A clever and simple queue implementation using only stacks

```
class Queue<E> {
 Stack<E> in = new Stack<E>();
Stack<E> out = new Stack<E>();
void enqueue(E x) { in.push(x); }
E dequeue(){
  if(out.isEmpty()) {
     while(!in.isEmpty()) {
       out.push(in.pop());
   return out.pop();
```

enqueue: A, B, C C В A in out

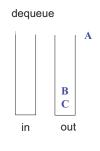
Spring 2012

CSE332: Data Abstractions

Example #2: Queue with two stacks

A clever and simple queue implementation using only stacks

```
class Queue<E> {
 Stack<E> in = new Stack<E>();
 Stack<E> out = new Stack<E>();
 void enqueue(E x) { in.push(x); }
E dequeue(){
   if(out.isEmpty()) {
     while(!in.isEmpty()) {
       out.push(in.pop());
   return out.pop();
```



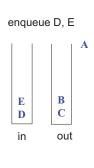
Spring 2012

CSE332: Data Abstractions

Example #2: Queue with two stacks

A clever and simple queue implementation using only stacks

```
class Queue<E> {
 Stack<E> in = new Stack<E>();
 Stack<E> out = new Stack<E>();
void enqueue(E x) { in.push(x); }
E dequeue(){
  if(out.isEmpty()) {
     while(!in.isEmpty()) {
       out.push(in.pop());
   return out.pop();
```



Spring 2012

class Queue<E> {

E dequeue(){

CSE332: Data Abstractions

Example #2: Queue with two stacks

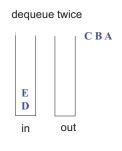
A clever and simple queue implementation using only stacks

10

Example #2: Queue with two stacks

A clever and simple queue implementation using only stacks

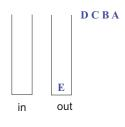
```
class Oueue<E> {
 Stack<E> in = new Stack<E>();
 Stack<E> out = new Stack<E>();
 void enqueue(E x) { in.push(x); }
E dequeue(){
   if(out.isEmpty()) {
     while(!in.isEmpty()) {
       out.push(in.pop());
   }
   return out.pop();
```



11

CSE332: Data Abstractions

dequeue again



Spring 2012

Stack<E> in = new Stack<E>();

Stack<E> out = new Stack<E>();

while(!in.isEmpty()) {

out.push(in.pop());

if(out.isEmpty()) {

return out.pop();

void enqueue(E x) { in.push(x); }

Spring 2012 CSE332: Data Abstractions 12

Correctness and usefulness

- If x is enqueued before y, then x will be popped from in later than y and therefore popped from out sooner than y
 - So it is a queue
- Example:
 - Wouldn't it be nice to have a queue of t-shirts to wear instead of a stack (like in your dresser)?
 - So have two stacks
 - in: stack of t-shirts go after you wash them
 - · out: stack of t-shirts to wear
 - if out is empty, reverse in into out

Spring 2012

CSE332: Data Abstractions

13

Analysis

- dequeue is not O(1) worst-case because out might be empty and in may have lots of items
- But if the stack operations are (amortized) O(1), then any sequence of gueue operations is amortized O(1)
 - The total amount of work done per element is 1 push onto
 in, 1 pop off of in, 1 push onto out, 1 pop off of out
 - When you reverse n elements, there were n earlier O(1) enqueue operations to average with

Spring 2012

CSE332: Data Abstractions

14

Amortized useful?

- When the average per operation is all we care about (i.e., sum over all operations), amortized is perfectly fine
 - This is the usual situation
- If we need every operation to finish quickly (e.g., in a concurrent setting), amortized bounds are too weak
- While amortized analysis is about averages, we are averaging cost-per-operation on worst-case input
 - Contrast: Average-case analysis is about averages across possible inputs. Example: if all initial permutations of an array are equally likely, then quicksort is O(n log n) on average even though on some inputs it is O(n²))

Not always so simple

- · Proofs for amortized bounds can be much more complicated
- Example: Splay trees are dictionaries with amortized O(log n) operations
 - No extra height field like AVL trees
 - See Chapter 4.5
- For more complicated examples, the proofs need much more sophisticated invariants and "potential functions" to describe how earlier cheap operations build up "energy" or "money" to "pay for" later expensive operations
 - See Chapter 11
- But complicated proofs have nothing to do with the code!

Spring 2012 CSE332: Data Abstractions 15

Spring 2012 CSE332: Data Abstractions 16