CSE 332 Autumn 2023 Lecture 20: ForkJoin

Nathan Brunelle

http://www.cs.uw.edu/332

A Programming Assumption Reconsidered

- So far:
 - Programs run by executing one line of code at a time in the order written
 - Called Sequential Programming
- Removing this assumptions creates challenges and opportunities
 - Programming: Divide computation across several parallel threads, then coordinate (synchronize) across them.
 - Algorithms: This parallel processing can speed up computation by increasing
 throughput (operations done per unit time)
 - Data Structures: May need to support **concurrent** access (multiple parallel processes attempting to use it at once)

Why Parallelism?

- Pre 2005:
 - Processors "naturally" got faster at an exponential rate (~2x faster every ~2 years)
- Since 2005:
 - Some components cannot be improved in the same way due to limitations of physics
 - Solution: increase computing speed by just adding more processors

What to do with the extra processors?

• Time Slicing:

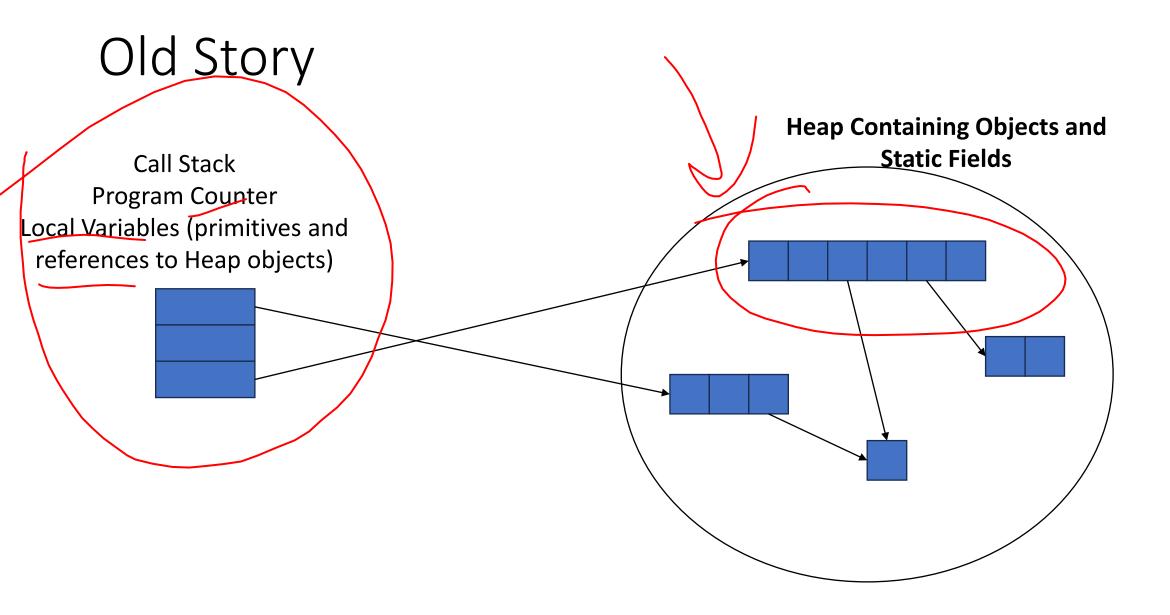
- Your computer is always keeping track of multiple things at once
 - running the OS, rendering the display, running Powerpoint, autosaving a document, etc.
 - Multiple processors allow for the multiple tasks to be spread across them, so each processor dedicates more time to each one
- Parallelism (our focus):
 - Multiple processors collaborate on the same task.

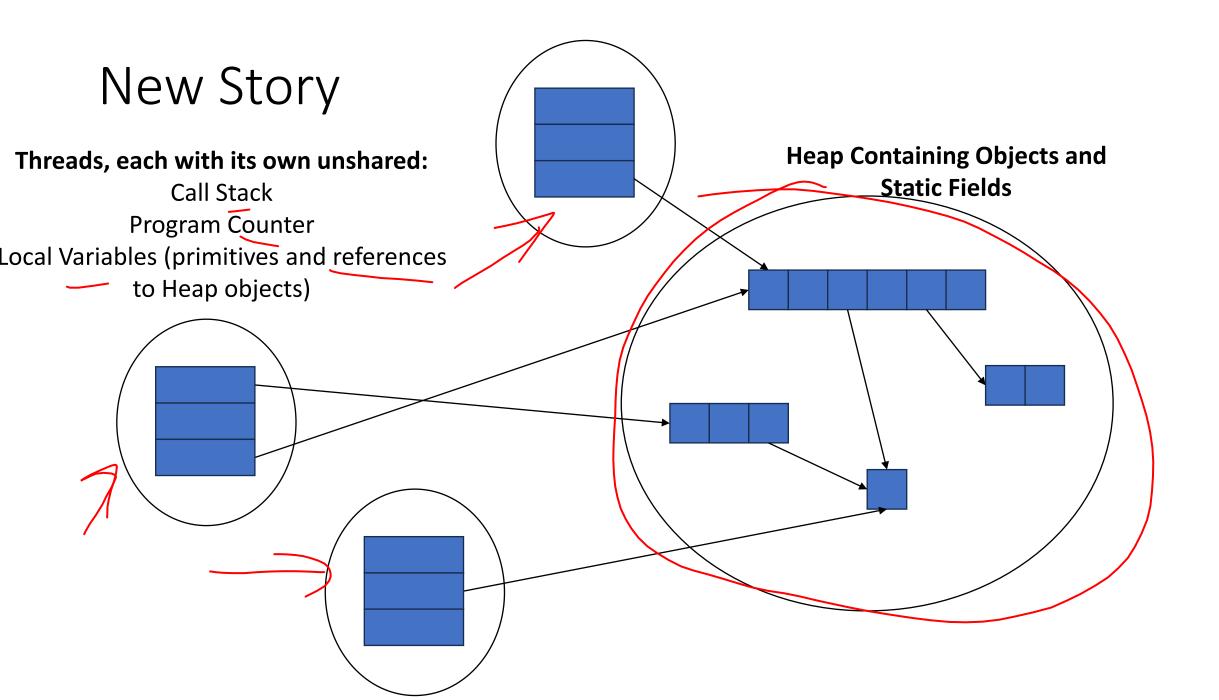
Parallelism Vs. Concurrency (with Potatoes)

- Sequential:
 - The task is completed by just one processor doing one thing at a time
 - There is one cook who peels all the potatoes
- Parallelism:
 - One task being completed by may threads
 - Recruit several cooks to peel a lot of potatoes faster
- Concurrency:
 - Parallel tasks using a shared resource
 - Several cooks are making their own recipes, but there is only 1 oven

New Story of Code Execution

- Old Story:
 - One program counter (current statement executing)
 - One call stack (with each stack frame holding local variables)
 - Objects in the heap created by memory allocation (i.e., new)
 - (nothing to do with data structure called a heap)
- New Story:
 - Collection of threads each with its own:
 - Program Counter
 - Call Stack
 - Local Variables
 - References to objects in a shared heap





Needs from Our Programming Language

- A way to create multiple things running at once
 - Threads
- Ways to share memory
 - References to common objects
- Ways for threads to synchronize
 - For now, just wait for other threads to finish their work

Parallelism Example (not real code)

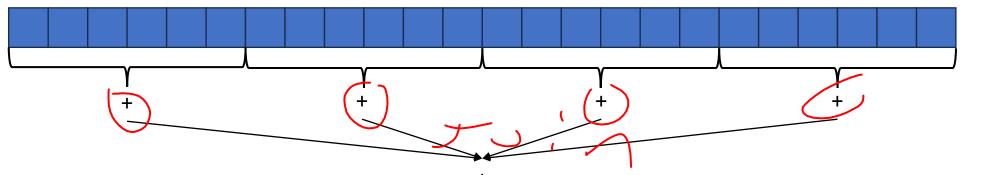
• Goal: Find the sum of an array • Idea: 4 processors will each find the sum of one quarter of the array, then int sum(int[] arr){ we can add up those 4 results res = new int[4]; len = arr.length; 🛀 **FORALL(i=0; i < 4; i++)** { //parallel iterations res[i] = sumRange(arr,i*len/4,(i+1)*len/4); } return res[0]+res[1]+res[2]+res[3]; int sumRange(int[] arr, int lo, int hi) { result = 0;Note: This FORALL construct does not exist, for(j=lo; j < hi; j++) but it's similar to how we'll actually do it. result += arr[j]; return result;

Java.lang.Thread

- To run a new thread:
 - 1. Define a subclas **C** φf java.lang.Thread, overriding **run**
 - 2. Create an object of class **C**
 - 3. Call that object's start method
 - start sets off a new thread, using run as its "main"
- Calling **run** directly causes the program to execute **run** sequentially

Back to Summing an Array

- Goal: Find the sum of an array
- Idea: 4 threads each find the sum of one quarter of the array
- Process:
 - Create 4 thread objects, each given a portion of the work
 - Call start() on each thread object to run it in parallel
 - Wait for threads to finish using join()
 - Add together their 4 answers for the final result



First Attempt (part 1, defining Thread Object)

```
class SumThread extends java.lang.Thread {
      int lo; // fields, assigned in the constructor
      int hi; // so threads know what to do.
      int[] arr;
      int ans = 0; // result
```

public void run() { //override must have this type
 for(int i=lo; i < hi; i++)
 ans += arr[i];</pre>

First Attempt (part 2, Creating Thread Objects)

```
int lo, int hi, int[] arr; // fields to know what to do
int ans = 0; // result
SumThread(int[] a, int l, int h) { ... }
public void run(){ ... } // override }
```

First Attempt (part 3, Running Thread Objects)

```
int lo, int hi, int[] arr; // fields to know what to do
int ans = 0; // result
SumThread(int[] a, int l, int h) { ... }
public void run(){ ... } // override }
```

```
int sum(int[] arr){ // can be a static method
int len = arr.length;
int ans = 0;
SumThread[] ts = new SumThread[4];
for(int i=0; i < 4; i++){ // do parallel computations
ts[i] = new SumThread(arr,i*len/4,(i+1)*len/4);
_____ts[i].start(); // start not run}
for(int i=0; i < 4; i++) // combine results
ans += ts[i].ans;
return ans; }
```

First Attempt (part 4, Synchronizing)

```
int lo, int hi, int[] arr; // fields to know what to do
         int ans = 0; // result
         SumThread(int[] a, int l, int h) { ... }
         public void run(){ ... } // override }
int sum(int[] arr){ // can be a static method
         int len = arr.length;
         int ans = 0;
         SumThread[] ts = new SumThread[4];
         for(int i=0; i < 4; i++){ // do parallel computations
                   ts[i] = new SumThread(arr,i*len/4,(i+1)*len/4);
                   ts[i].start(); // start not run}
         for(int i=0; i < 4; i++) // combine results
                   ts[i].join(); // wait for thread to finish!
                   ans += ts[i].ans;
         return ans; }
```

Join

- Causes program to pause until the other thread completes its run method
- Avoids a race condition
 - Without join the other thread's **ans** field may not have its final answer yet

Flaws With this Attempt

```
int sum(int[] arr, int numTs){ // can be a static method
    int len = arr.length;
```

```
int ans = 0;
SumThread[] ts = new SumThread[numTs];
for(int i=0; i < numTs; i++){ // do parallel computations
        ts[i] = new SumThread(arr,i*len/numTs,(i+1)*len/numTs);
        ta[i] start(); // start a st mus)
```

```
ts[i].start(); // start not run}
```

```
for(int i=0; i < numTs; i++) // combine results</pre>
```

```
ts[i].join(); // wait for thread to finish!
ans += ts[i].ans;
```

return ans; }

Different machines have different numbers of processors!

Making the thread count a parameter helps make your program more efficient and reusable across computers

Flaws With this Attempt

- Even If we make the number of threads equal the number of processors, the OS is doing time slicing, so we might not have all processors available right now
- For some problems, not all subproblems will take the same amount of time:
 - E.g. determining whether all integers in an array are prime.

One Potential Solution: More Threads!

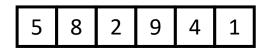
- Identify an "optimal" workload per thread
 - E.g. maybe it's not worth splitting the work if the array is shorter than 1000
- Split the array into chunks using this "sequential Cutoff"
 - numTs = len/SEQ_CUTOFF;

Process is still linear time

Problem: One process is still responsible for summing all len/1000 results

A Better Solution: Divide and Conquer!

 Idea: Each thread checks its problem size. If its smaller than the sequential cutoff, it will sum everything sequentially. Otherwise it will split the problem in half across two separate threads.



Merge Sort

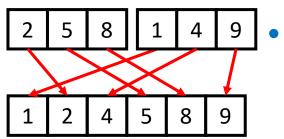
- Base Case:
 - If the list is of length 1 or 0, it's already sorted, so just return it

5 8 2 9 4 1 • **Divide:**

• Split the list into two "sublists" of (roughly) equal length

2 5 8 1 4 9 • **Conquer:**

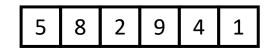
• Sort both lists recursively



5

Combine:

• Merge sorted sublists into one sorted list



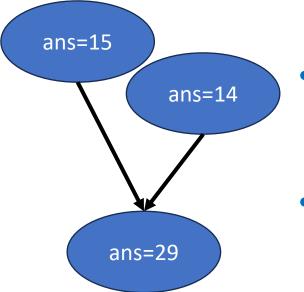
Parallel Sum

5

- Base Case:
 - If the list's length is smaller than the Sequential Cutoff, find the sum sequentially

Divide:

 Split the list into two "sublists" of (roughly) equal length, create a thread to sum each sublist.



9

4

2

8

• Conquer:

• Call start() for each thread

• Combine:


• Sum together the answers from each thread

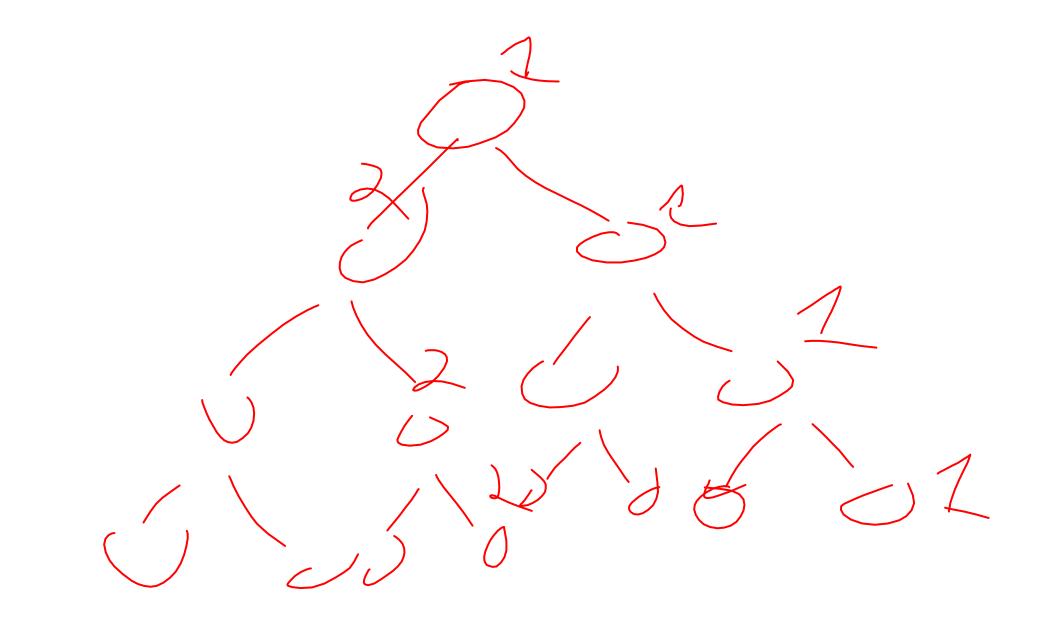
Divide and Conquer with Threads

```
public void run(){ // override
                    if(hi – lo < SEQUENTIAL_CUTOFF) // "base case"
                              for(int i=lo; i < hi; i++) ans += arr[i];</pre>
                    else {
                               SumThread left = new SumThread(arr,lo,(hi+lo)/2); // divide
                               SumThread right= new SumThread(arr,(hi+lo)/2,hi); // divide
                               left.start(); // conquer
                               right.start(); // conquer
                               left.join(); // don't move this up a line – why?
                               right.join();
                               ans = left.ans + right.ans; // combine
int sum(int[] arr){ // just make one thread!
          SumThread t = new SumThread(arr,0,arr.length);
          t.run();
          return t.ans; }
```

Small optimization

 Instead of calling two separate threads for the two subproblems, create one parallel thread (using start) and one sequential thread (using run)





Divide and Conquer with Threads (optimized)

class SumThread extends java.lang.Thread {

return t.ans; }

```
public void run(){ // override
                    if(hi – lo < SEQUENTIAL_CUTOFF) // "base case"
                              for(int i=lo; i < hi; i++) ans += arr[i];
                    else {
                              SumThread left = new SumThread(arr,lo,(hi+lo)/2); // divide
                              SumThread right= new SumThread(arr,(hi+lo)/2,hi); // divide
                              left.start(); // conquer
                             right.run(); // conquer
                              left.join(); // don't move this up a line – why?

//right.join();

                              ans = left.ans + right.ans; // combine
                    }
int sum(int[] arr){ // just make one thread!
          SumThread t = new SumThread(arr,0,arr.length);
          t.run();
```

ForkJoin Framework

 This strategy is common enough that Java (and C++, and C#, and...) provides a library to do it for you!

What you would do in Threads	What to instead in ForkJoin
Subclass Thread	Subclass RecursiveTask <v></v>
Override run	Override compute
Store the answer in a field	Return a V from compute
Call start	Call fork
join synchronizes only	join synchronizes and returns the answer
Call run to execute sequentially	Call compute to execute sequentially
Have a topmost thread and call run	Create a pool and call invoke

Divide and Conquer with ForkJoin

class SumTask extends RecursiveTask {

```
int lo; int hi; int[] arr; // fields to know what to do
SumTask(int[] a, int l, int h) { ... }
protected Integer compute(){// return answer
    if(hi – lo < SEQUENTIAL_CUTOFF) { // base case
        int ans = 0; // local var, not a field
        for(int i=lo; i < hi; i++) {
            ans += arr[i]; return ans; }</pre>
```

else {

```
SumTask left = new SumTask(arr,lo,(hi+lo)/2); // divide
SumTask right= new SumTask(arr,(hi+lo)/2,hi); // divide
left.fork(); // fork a thread and calls compute (conquer)
int rightAns = right.compute(); //call compute directly (conquer)
int leftAns = left.join(); // get result from left
return leftAns + rightAns; // combine
```

Divide and Conquer with ForkJoin (continued)

static final ForkJoinPool POOL = new ForkJoinPool();
int sum(int[] arr){

SumTask task = new SumTask(arr,0,arr.length)

return POOL.invoke(task); // invoke returns the value compute returns

Section Tomorrow

- Working with examples of ForkJoin
- Make sure to bring your laptops!
 - And charge it!