A Timely Question.

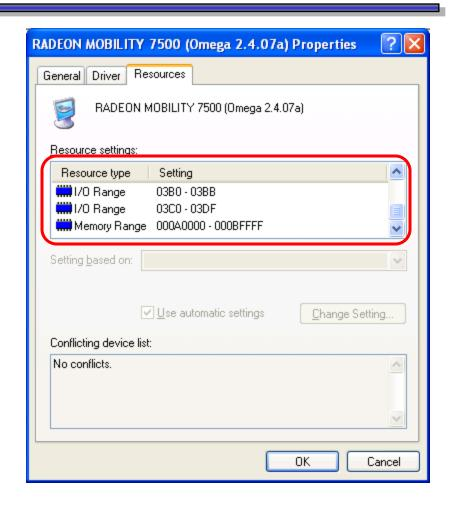
- Most modern operating systems pre-emptively schedule programs.
 - If you are simultaneously running two programs A and B, the O/S will periodically switch between them, as it sees fit.
 - Specifically, the O/S will:
 - Stop A from running
 - Copy A's register values to memory
 - Copy B's register values from memory
 - Start B running
- How does the O/S stop program A?

I/O Programming, Interrupts, and Exceptions

- Most I/O requests are made by applications or the operating system, and involve moving data between a peripheral device and main memory.
- There are two main ways that programs communicate with devices.
 - Memory-mapped I/O
 - Isolated I/O
- There are also several ways of managing data transfers between devices and main memory.
 - Programmed I/O
 - Interrupt-driven I/O
 - Direct memory access
- Interrupt-driven I/O motivates a discussion about:
 - Interrupts
 - Exceptions
 - and how to program them...

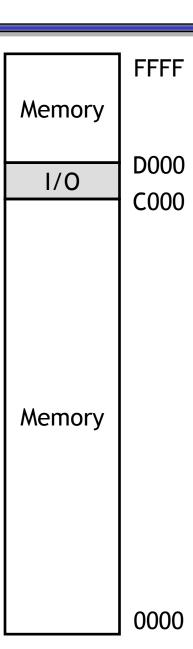
Communicating with devices

- Most devices can be considered as memories, with an "address" for reading or writing.
- Many instruction sets often make this analogy explicit. To transfer data to or from a particular device, the CPU can access special addresses.
- Here you can see a video card can be accessed via addresses 3B0-3BB, 3C0-3DF and A0000-BFFFF.
- There are two ways these addresses can be accessed.

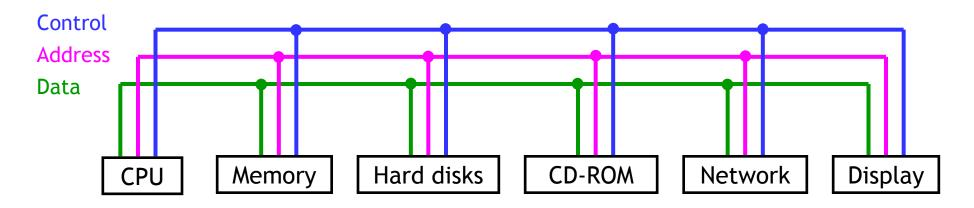


Memory-mapped I/O

- With memory-mapped I/O, one address space is divided into two parts.
 - Some addresses refer to physical memory locations.
 - Other addresses actually reference peripherals.
- For example, an Apple IIe had a 16-bit address bus which could access a whole 64KB of memory.
 - Addresses C000-CFFF in hexadecimal were not part of memory, but were used to access I/O devices.
 - All the other addresses did reference main memory.
- The I/O addresses are shared by many peripherals. In the Apple IIe, for instance, C010 is attached to the keyboard while C030 goes to the speaker.
- Some devices may need several I/O addresses.



Programming memory-mapped I/O

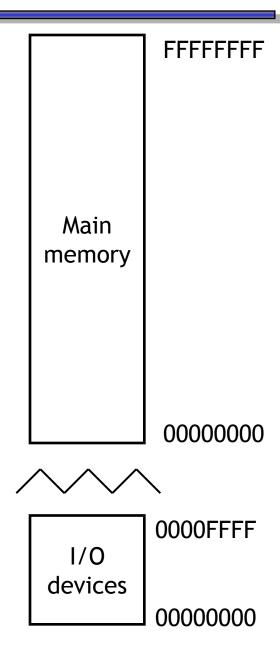


- To send data to a device, the CPU writes to the appropriate I/O address.
 The address and data are then transmitted along the bus.
- Each device has to monitor the address bus to see if it is the target.
 - The Apple IIe main memory ignores any transactions whose address begins with bits 1100 (addresses C000-CFFF).
 - The speaker only responds when C030 appears on the address bus.



Isolated I/O

- Another approach is to support separate address spaces for memory and I/O devices, with special instructions that access the I/O space.
- For instance, 8086 machines have a 32-bit address space.
 - Regular instructions like MOV reference RAM.
 - The special instructions IN and OUT access a separate 64KB I/O address space.



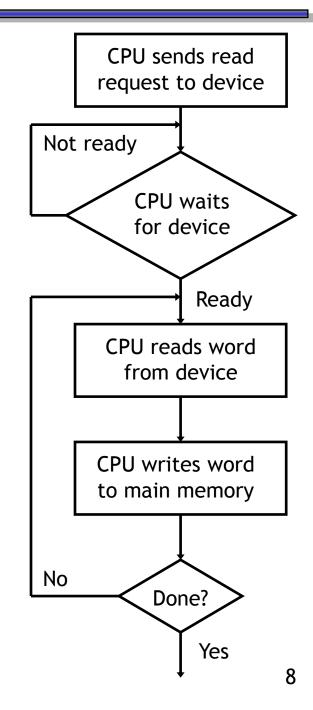
Comparing memory-mapped and isolated I/O

- Memory-mapped I/O with a single address space is nice because the same instructions that access memory can also access I/O devices.
 - For example, issuing MIPS sw instructions to the proper addresses can store data to an external device.
- With isolated I/O, special instructions are used to access devices.
 - This is less flexible for programming.

Transferring data with programmed I/O

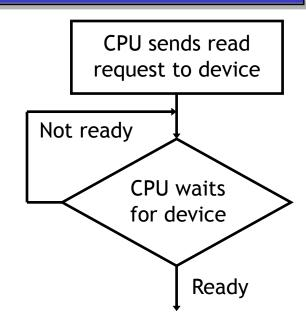
- The second important question is how data is transferred between a device and memory.
- Under programmed I/O, it's all up to a user program or the operating system.
 - The CPU makes a request and then waits for the device to become ready (e.g., to move the disk head).
 - Buses are only 32-64 bits wide, so the last few steps are repeated for large transfers.
- A lot of CPU time is needed for this!
 - If the device is slow the CPU might have to wait a long time—as we will see, most devices are slow compared to modern CPUs.
 - The CPU is also involved as a middleman for the actual data transfer.

(This CPU flowchart is based on one from *Computer Organization and Architecture* by William Stallings.)



Can you hear me now? Can you hear me now?

- Continually checking to see if a device is ready is called polling.
- It's not a particularly efficient use of the CPU.
 - The CPU repeatedly asks the device if it's ready or not.
 - The processor has to ask often enough to ensure that it doesn't miss anything, which means it can't do much else while waiting.
- An analogy is waiting for your car to be fixed.
 - You could call the mechanic every minute,
 but that takes up all your time.
 - A better idea is to wait for the mechanic to call you.



Interrupt-driven I/O

- Interrupt-driven I/O attacks the problem of the processor having to wait for a slow device.
- Instead of waiting, the CPU continues with other calculations. The device interrupts the processor when the data is ready.
- The data transfer steps are still the same as with programmed I/O, and still occupy the CPU.

CPU sends read request to device CPU does other stuff CPU receives interrupt CPU reads word from device CPU writes word to main memory No Done? Yes 10

(Flowchart based on Stallings again.)

Interrupts


- Interrupts are external events that require the processor's attention.
 - Peripherals and other I/O devices may need attention.
 - Timer interrupts to mark the passage of time.
- These situations are not errors.
 - They happen normally.
 - All interrupts are recoverable:
 - The interrupted program will need to be resumed after the interrupt is handled.
- It is the operating system's responsibility to do the right thing, such as:
 - Save the current state.
 - Find and load the correct data from the hard disk
 - Transfer data to/from the I/O device.

Exception handling

- Exceptions are typically errors that are detected within the processor.
 - The CPU tries to execute an illegal instruction opcode.
 - An arithmetic instruction overflows, or attempts to divide by 0.
 - The a load or store cannot complete because it is accessing a virtual address currently on disk
 - we'll talk about virtual memory later in 232.
- There are two possible ways of resolving these errors.
 - If the error is un-recoverable, the operating system kills the program.
 - Less serious problems can often be fixed by the O/S or the program itself.

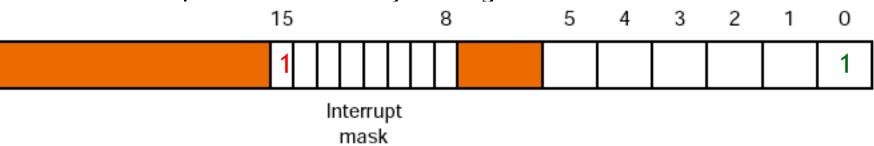
How interrupts/exceptions are handled

- For simplicity exceptions and interrupts are handled the same way.
- When an exception/interrupt occurs, we stop execution and transfer control to the operating system, which executes an "exception handler" to decide how it should be processed.
- The exception handler needs to know two things.
 - The cause of the exception (e.g., overflow or illegal opcode).
 - What instruction was executing when the exception occurred. This
 helps the operating system report the error or resume the program.
- This is another example of interaction between software and hardware, as the cause and current instruction must be supplied to the operating system by the processor.



MIPS Interrupt Programming

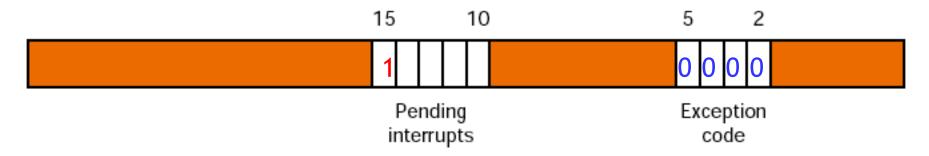
- In order to receive interrupts, the software has to enable them.
 - On a MIPS processor, this is done by writing to the Status register.
 - Interrupts are enabled by setting bit zero.



- MIPS has multiple interrupt levels
 - Interrupts for different levels can be selectively enabled.
 - To receive an interrupt, it's bit in the interrupt mask (bits 8-15 of the Status register) must be set.
 - In the Figure, interrupt level 15 is enabled.

MIPS Interrupt Programming

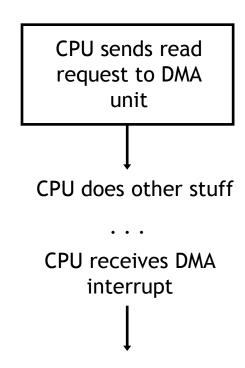
- When an interrupt occurs, the Cause register indicates which one.
 - For an exception, the exception code field holds the exception type.
 - For an interrupt, the exception code field is 0000 and bits will be set for pending interrupts.
 - The register below shows a pending interrupt at level 15



The exception handler is generally part of the operating system.

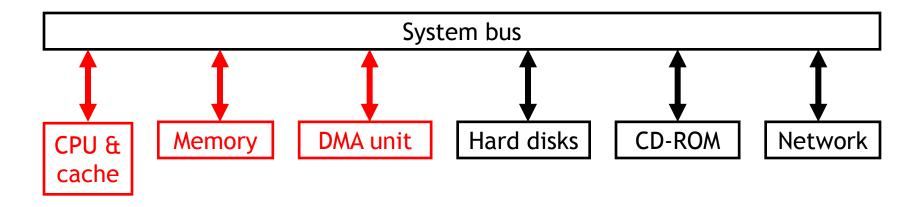
Direct memory access

- One final method of data transfer is to introduce a direct memory access, or DMA, controller.
- The DMA controller is a simple processor which does most of the functions that the CPU would otherwise have to handle.
 - The CPU asks the DMA controller to transfer data between a device and main memory. After that, the CPU can continue with other tasks.
 - The DMA controller issues requests to the right
 I/O device, waits, and manages the transfers
 between the device and main memory.
 - Once finished, the DMA controller interrupts the CPU.



(Flowchart again.)

Main memory problems



- As you might guess, there are some complications with DMA.
 - Since both the processor and the DMA controller may need to access main memory, some form of arbitration is required.
 - If the DMA unit writes to a memory location that is also contained in the cache, the cache and memory could become inconsistent.