Lectures 24-25

Parallelism

In both cases, multiple "things" processed by multiple "functional units"

Pipelining: each thing is broken into a sequence of pieces, where each piece is handled by a different (specialized) functional unit

Parallel processing: each thing is processed entirely by a single functional unit

- We will briefly introduce the key ideas behind parallel processing
 - instruction level parallelism
 - data-level parallelism
 - thread-level parallelism

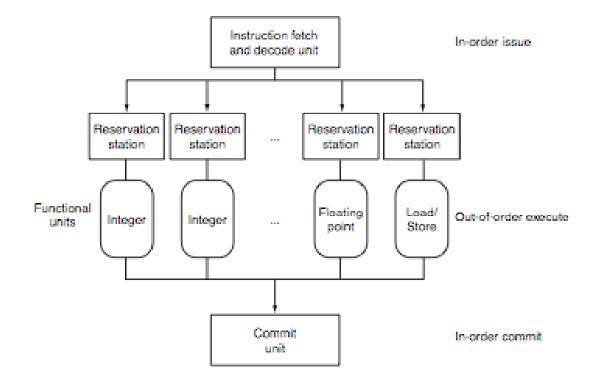
Exploiting Parallelism

- Of the computing problems for which performance is important, many have inherent parallelism
- Best example: computer games
 - Graphics, physics, sound, AI etc. can be done separately
 - Furthermore, there is often parallelism within each of these:
 - Each pixel on the screen's color can be computed independently
 - Non-contacting objects can be updated/simulated independently
 - Artificial intelligence of non-human entities done independently
- Another example: Google queries
 - Every query is independent
 - Google is read-only!!

Parallelism at the Instruction Level

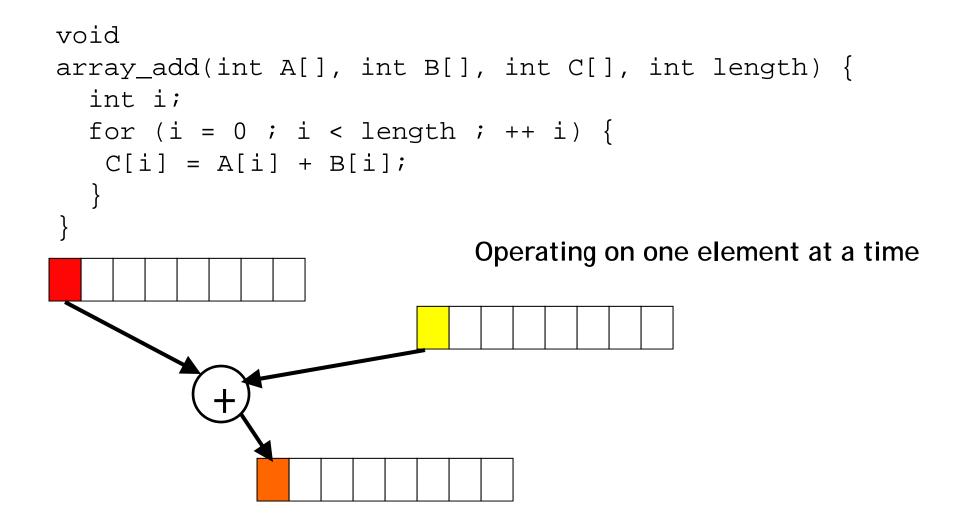
| add or Iw addi sub | \$2 <- \$3, \$4 \$2 <- \$2, \$4 \$6 <- 0(\$4) \$7 <- \$6, 0x5 \$8 <- \$8, \$4 | Dependences? RAW WAW WAR |
|--------------------------------|---|--|
| | | When can we reorder instructions? |
| | | When should we reorder instructions? |
| add or Iw sub addi | \$2 <- \$3, \$4 \$5 <- \$2, \$4 \$6 <- 0(\$4) \$8 <- \$8, \$4 \$7 <- \$6, 0x5 | Surperscalar Processors: Multiple instructions executing in parallel at *same* stage |

OoO Execution Hardware



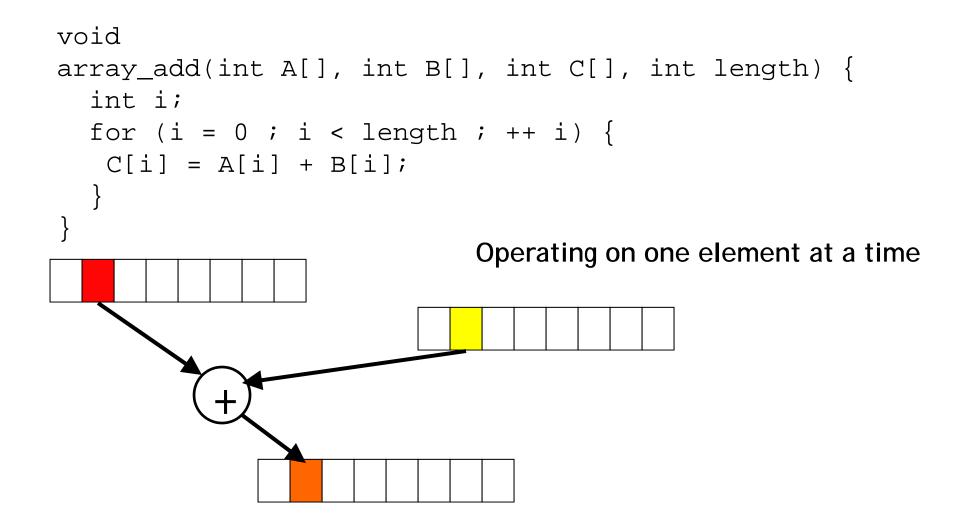
Exploiting Parallelism at the Data Level

Consider adding together two arrays:



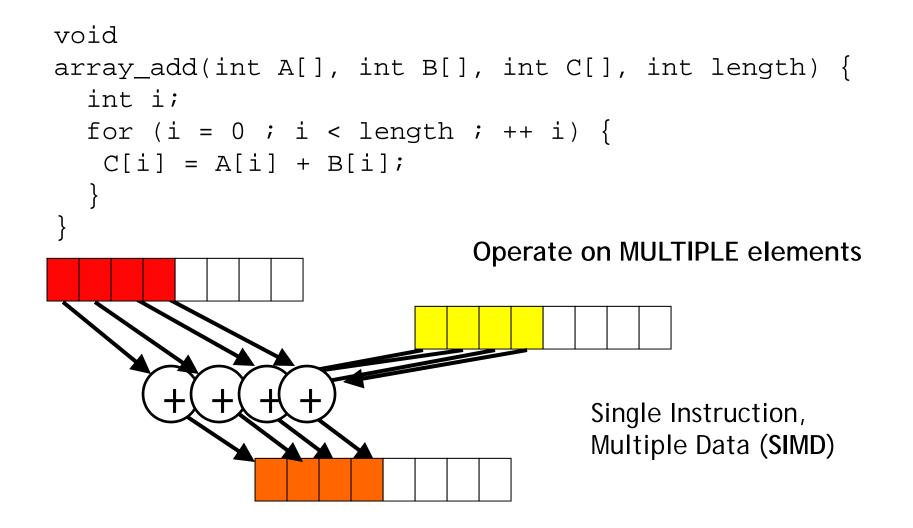
Exploiting Parallelism at the Data Level

• Consider adding together two arrays:



Exploiting Parallelism at the Data Level (SIMD)

• Consider adding together two arrays:



Intel SSE/SSE2 as an example of SIMD

- Added new 128 bit registers (XMM0 XMM7), each can store
 - 4 single precision FP values (SSE)
 4 * 32b
 - 2 double precision FP values (SSE2)
 2 * 64b
 - 16 byte values (SSE2)
 16 * 8b
 - 8 word values (SSE2) 8 * 16b
 - 4 double word values (SSE2)4 * 32b
 - 1 128-bit integer value (SSE2) 1 * 128b

| | 4.0 (32 bits) | 4.0 (32 bits) | 3.5 (32 bits) | -2.0 (32 bits) |
|---|----------------|---------------|---------------|----------------|
| + | -1.5 (32 bits) | 2.0 (32 bits) | 1.7 (32 bits) | 2.3 (32 bits) |
| | 2.5 (32 bits) | 6.0 (32 bits) | 5.2 (32 bits) | 0.3 (32 bits) |

• Not always... a more challenging example:

```
unsigned
sum_array(unsigned *array, int length) {
    int total = 0;
    for (int i = 0 ; i < length ; ++ i) {
        total += array[i];
    }
    return total;
}</pre>
```

Is there parallelism here?

We first need to restructure the code


```
unsigned
sum_array2(unsigned *array, int length) {
 unsigned total, i;
  unsigned temp[4] = \{0, 0, 0, 0\};
  for (i = 0; i < length \& ~0x3; i += 4) {
    temp[0] += array[i];
    temp[1] += array[i+1];
    temp[2] += array[i+2];
    temp[3] += array[i+3];
  }
  total = temp[0] + temp[1] + temp[2] + temp[3];
  for (; i < length ; ++ i) {
    total += array[i];
  return total;
```

Then we can write SIMD code for the hot part

```
unsigned
sum_array2(unsigned *array, int length) {
 unsigned total, i;
 unsigned temp[4] = \{0, 0, 0, 0\};
  for (i = 0; i < length & ~0x3; i += 4) {
    temp[0] += array[i];
   temp[1] += array[i+1];
   temp[2] += array[i+2];
   temp[3] += array[i+3];
  }
  total = temp[0] + temp[1] + temp[2] + temp[3];
  for (; i < length ; ++ i) {
    total += array[i];
 return total;
```

Thread level parallelism: Multi-Core Processors

- Two (or more) complete processors, fabricated on the same silicon chip
- Execute instructions from two (or more) programs/threads at same time



Multi-Cores are Everywhere



Intel Core Duo in Macs, etc.: 2 x86 processors on same chip

XBox360: 3 PowerPC cores

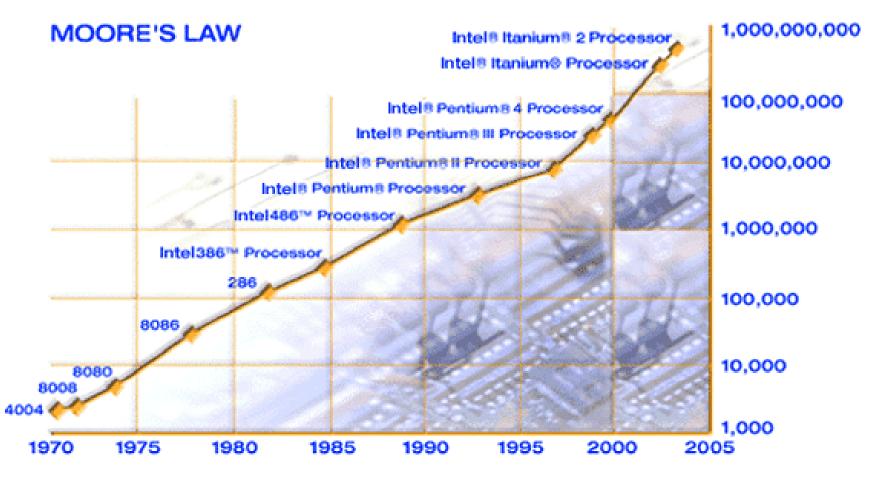




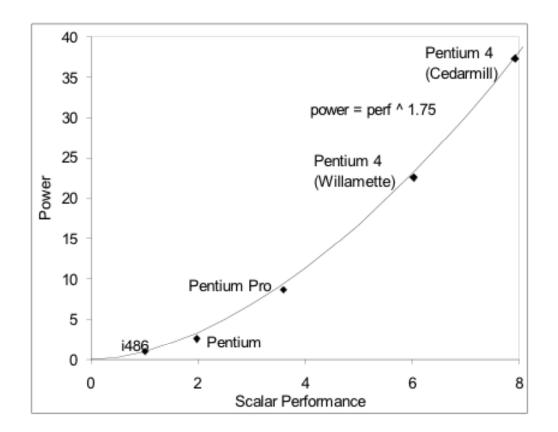
Sony Playstation 3: Cell processor, an asymmetric multi-core with 9 cores (1 general-purpose, 8 special purpose SIMD processors)

Why Multi-cores Now?

• Number of transistors we can put on a chip growing exponentially...



transistors




- But power is growing even faster!!
 - Power has become limiting factor in current chips

As programmers, do we care?

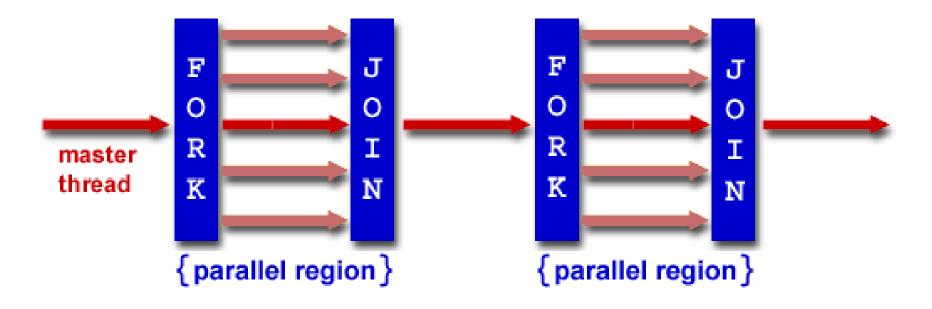
• What happens if we run a program on a multi-core?

```
void
array_add(int A[], int B[], int C[], int length) {
    int i;
    for (i = 0 ; i < length ; ++i) {
        C[i] = A[i] + B[i];
    }
}
```



What if we want a program to run on both processors?

- We have to explicitly tell the machine exactly how to do this
 - This is called parallel programming or concurrent programming
- There are many parallel/concurrent programming models
 - We will look at a relatively simple one: fork-join parallelism
 - In CSE 303, you saw a little about threads and explicit synchronization



Fork/Join Logical Example

1. Fork N-1 threads

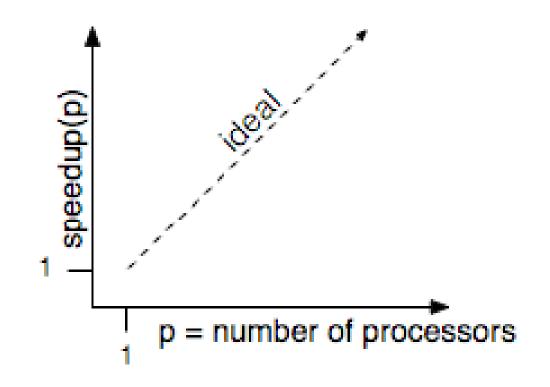
2.Break work into N pieces (and do it) 3. Join (N-1) threads void array_add(int A[], int B[], int C[], int length) { cpu num = fork(N-1);int i; for (i = *cpu_num* ; i < length ; i += *N*) { C[i] = A[i] + B[i];P2 P1 join(); **A**: How good is this with caches? **B**: Memory C:

• Parallel **speedup** measures improvement from parallelization:

speedup(p) =

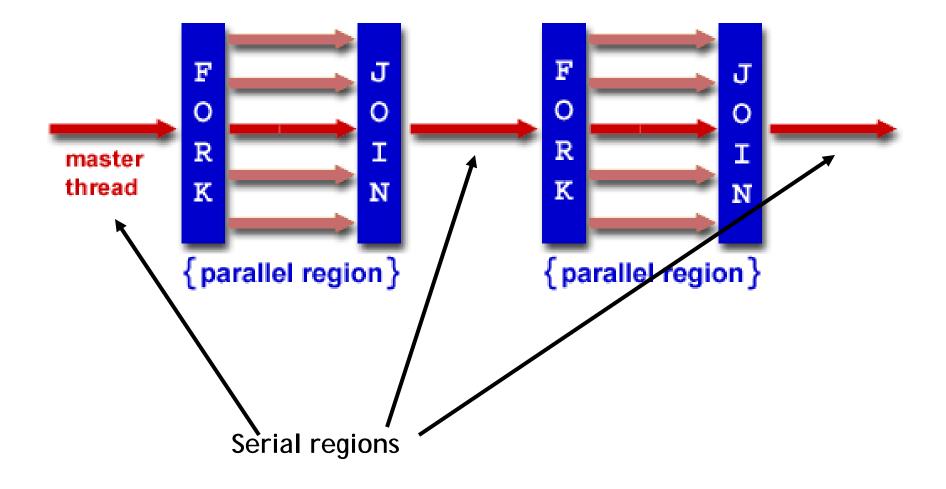
time for best serial version time for version with p processors

• What can we realistically expect?



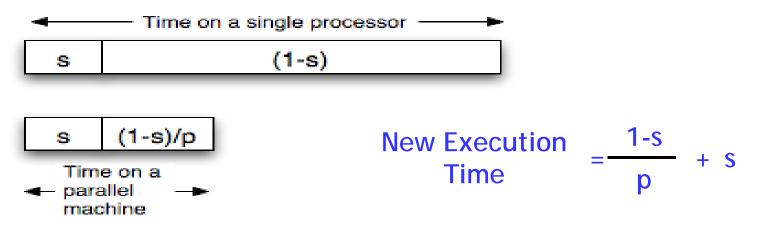
Reason #1: Amdahl's Law

• In general, the whole computation is not (easily) parallelizable



Reason #1: Amdahl's Law

- Suppose a program takes 1 unit of time to execute serially
- A fraction of the program, s, is inherently serial (unparallelizable)



 For example, consider a program that, when executing on one processor, spends 10% of its time in a non-parallelizable region. How much faster will this program run on a 3-processor system?

New Execution
$$= \frac{.9T}{3} + .1T =$$
 Speedup =

• What is the maximum speedup from parallelization?

Reason #2: Overhead

```
void
array_add(int A[], int B[], int C[], int length) {
    cpu_num = fork(N-1);
    int i;
    for (i = cpu_num ; i < length ; i += N) {
        C[i] = A[i] + B[i];
    }
    join();
}
```

— Forking and joining is not instantaneous

- Involves communicating between processors
- May involve calls into the operating system
 - Depends on the implementation

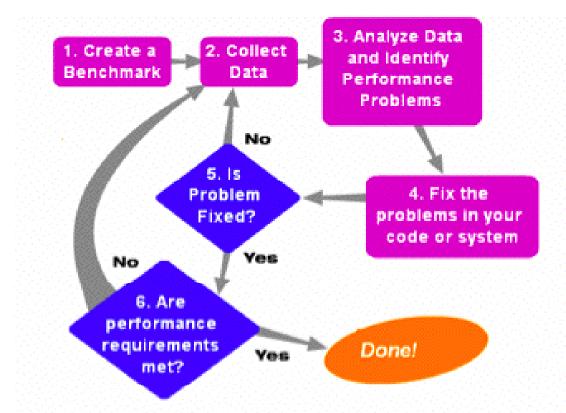
New Execution
Time =
$$\frac{1-s}{P}$$
 + s + overhead(P)

Programming Explicit Thread-level Parallelism

- As noted previously, the programmer must specify how to parallelize
- But, want path of least effort
- Division of labor between the Human and the Compiler
 - Humans: good at expressing parallelism, bad at bookkeeping
 - Compilers: bad at finding parallelism, good at bookkeeping
- Want a way to take serial code and say "Do this in parallel!" without:
 - Having to manage the synchronization between processors
 - Having to know a priori how many processors the system has
 - Deciding exactly which processor does what
 - Replicate the private state of each thread
- OpenMP: an industry standard set of compiler extensions
 - Works very well for programs with structured parallelism.

Performance Optimization

- Until you are an expert, first write a working version of the program
- Then, and only then, begin tuning, first collecting data, and iterate
 - Otherwise, you will likely optimize what doesn't matter



"We should forget about small efficiencies, say about 97% of the time: premature optimization is the root of all evil." -- Sir Tony Hoare

Using tools to do instrumentation

- Two GNU tools integrated into the GCC C compiler
- Gprof: The GNU profiler
 - Compile with the -pg flag
 - This flag causes gcc to keep track of which pieces of source code correspond to which chunks of object code and links in a profiling signal handler.
 - Run as normal; program requests the operating system to periodically send it signals; the signal handler records what instruction was executing when the signal was received in a file called gmon.out
 - Display results using gprof command
 - Shows how much time is being spent in each function.
 - Shows the calling context (the path of function calls) to the hot spot.

Example gprof output

| Each sample counts as 0.01 seconds. | | | | | | |
|-------------------------------------|-----------|---------|----------|--------|--------|-----------------|
| % C. | umulative | self | | self | total | |
| time | seconds | seconds | calls | s/call | s/call | name |
| 81.89 | 4.16 | 4.16 | 37913758 | 0.00 | 0.00 | cache_access |
| 16.14\ | 4.98 | 0.82 | 1 | 0.82 | 5.08 | sim_main |
| 1.38 | \ 5.05 | 0.07 | 6254582 | 0.00 | 0.00 | update_way_list |
| 0.59 | \ 5.08 | 0.03 | 1428644 | 0.00 | 0.00 | dl1_access_fn |
| 0.00 | \ 5.08 | 0.00 | 711226 | 0.00 | 0.00 | dl2_access_fn |
| 0.00 | \ 5.08 | 0.00 | 256830 | 0.00 | 0.00 | yylex |
| | | | | | | |

Over 80% of time spent in one function

Provides calling context (main calls sim_main calls cache_access) of hot spot

| index | % time | self | children | called | name |
|-------|--------|------|----------|------------------|--|
| | | 0.82 | 4.26 | 1/1 | main [2] |
| [1] | 100.0 | 0.82 | 4.26 | 1 | sim_main [1] |
| | | 4.18 | 0.07 3 | 6418454/36484188 | <pre>cache_access <cycle 1=""> [4]</cycle></pre> |
| | | 0.00 | 0.01 | 10/10 | sys_syscall [9] |
| | | 0.00 | 0.00 | 2935/2967 | mem_translate [16] |
| | | 0.00 | 0.00 | 2794/2824 | mem_newpage [18] |

Using tools for instrumentation (cont.)

- Gprof didn't give us information on where in the function we were spending time. (cache_access is a big function; still needle in haystack)
- Gcov: the GNU coverage tool
 - Compile/link with the -fprofile-arcs -ftest-coverage options
 - Adds code during compilation to add counters to every control flow edge (much like our by hand instrumentation) to compute how frequently each block of code gets executed.
 - Run as normal
 - For each xyz.c file an xyz.gdna and xyz.gcno file are generated
 - Post-process with gcov xyz.c
 - Computes execution frequency of each line of code
 - Marks with ##### any lines not executed
 - Useful for making sure that you tested your whole program

Example gcov output

```
Code never executed
 14282656:
           540:
                  if (cp->hsize) {
                      int hindex = CACHE_HASH(cp, tag);
            541:
    #####
            542:
        -:
            543:
                      for (blk=cp->sets[set].hash[hindex];
    #####:
           544:
                           blk;
        -:
        -: 545:
                           blk=blk->hash next)
        -: 546:
   #####: 547:
                              if (blk->tag == tag && (blk->status & CACHE_BLK_VALID))
   #####: 548:
                                  qoto cache hit;
        -: 549:
        -: 550:
                  } else {
        -: 551:
                     /* linear search the way list */
753030193:
          552:
                      for (blk=cp->sets[set].way_head;
          553:
                           blk;
        -:
        -: 554:
                           blk=blk->way_next)
751950759: 555:
                              if (blk->tag == tag && (blk->status & CACHE BLK VALID))
738747537:
          556:
                                  goto cache_hit;
            557:
            558:
```

Loop executed over 50 interations on average (751950759/14282656)

Summary

- Multi-core is having more than one processor on the same chip.
 - Soon most PCs/servers and game consoles will be multi-core
 - Results from Moore's law and power constraint
- Exploiting multi-core requires parallel programming
 - Automatically extracting parallelism too hard for compiler, in general.
 - But, can have compiler do much of the bookkeeping for us
 - OpenMP
- Fork-Join model of parallelism
 - At parallel region, fork a bunch of threads, do the work in parallel, and then join, continuing with just one thread
 - Expect a speedup of less than P on P processors
 - Amdahl's Law: speedup limited by serial portion of program
 - Overhead: forking and joining are not free