Lecture 23

I/O, Interrupts, exceptions

A Timely Question.

- Most modern operating systems pre-emptively schedule programs.
 - If you are simultaneously running two programs A and B, the O/S will periodically switch between them, as it sees fit.
 - Specifically, the O/S will:
 - Stop A from running
 - Copy A's register values to memory
 - Copy B's register values from memory
 - Start B running
- How does the O/S stop program A?

I/O Programming, Interrupts, and Exceptions

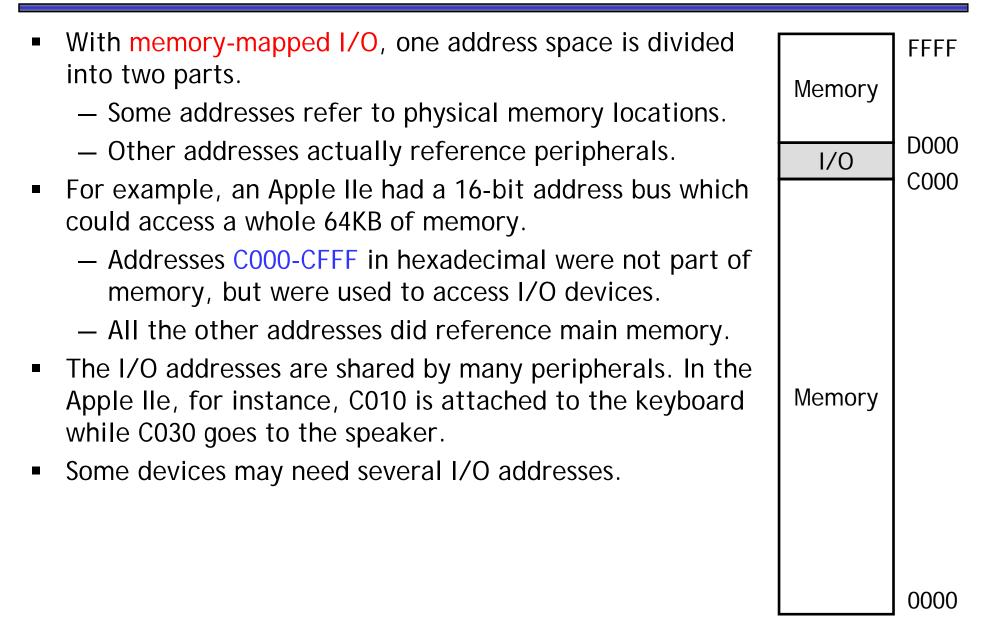
- Most I/O requests are made by applications or the operating system, and involve moving data between a peripheral device and main memory.
- There are two main ways that programs communicate with devices.
 - Memory-mapped I/O
 - Isolated I/O
- There are also several ways of managing data transfers between devices and main memory.
 - Programmed I/O
 - Interrupt-driven I/O
 - Direct memory access
- Interrupt-driven I/O motivates a discussion about:
 - Interrupts
 - Exceptions
 - and how to program them...

Communicating with devices

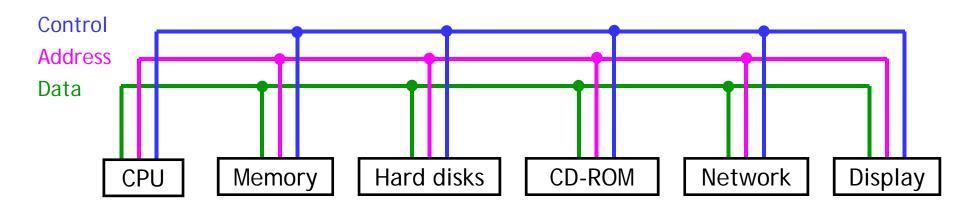
- Most devices can be considered as memories, with an "address" for reading or writing.
- Many instruction sets often make this analogy explicit. To transfer data to or from a particular device, the CPU can access special addresses.
- Here you can see a video card can be accessed via addresses 3B0-3BB, 3C0-3DF and A0000-BFFFF.
- There are two ways these addresses can be accessed.

RADEON MOBILITY 7500 (Omega 2.4.07a) Properties 🛛 ? 🔀
General Driver Resources
RADEON MOBILITY 7500 (Omega 2.4.07a)
Resource settings:
Resource type Setting
I/O Range 03B0 - 03BB I/O Range 03C0 - 03DF Memory Range 000A0000 - 000BFFFF
Setting <u>b</u> ased on:
✓ Use automatic settings
Conflicting device list:
No conflicts.
OK Cancel

Memory-mapped I/O



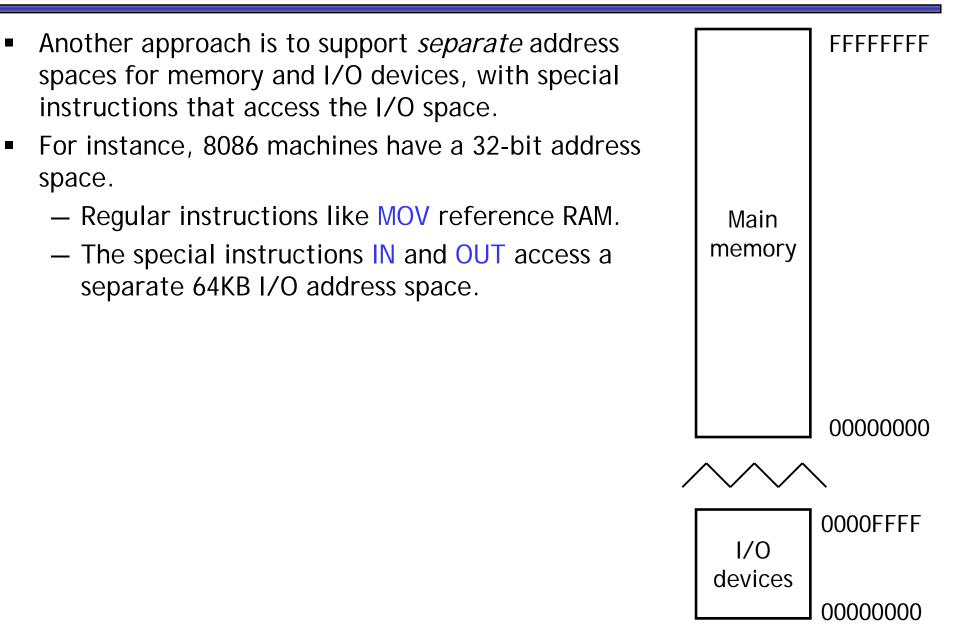
Programming memory-mapped I/O



- To send data to a device, the CPU writes to the appropriate I/O address. The address and data are then transmitted along the bus.
- Each device has to monitor the address bus to see if it is the target.
 - The Apple IIe main memory ignores any transactions whose address begins with bits 1100 (addresses C000-CFFF).
 - The speaker only responds when C030 appears on the address bus.



Isolated I/O



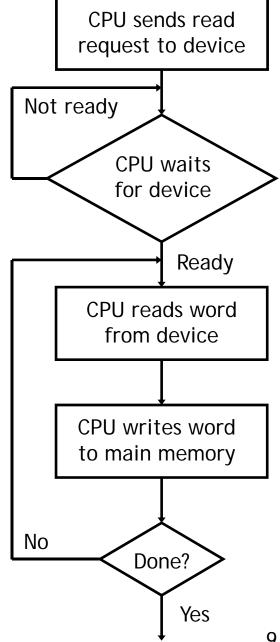
Comparing memory-mapped and isolated I/O

- Memory-mapped I/O with a single address space is nice because the same instructions that access memory can also access I/O devices.
 - For example, issuing MIPS sw instructions to the proper addresses can store data to an external device.
- With isolated I/O, special instructions are used to access devices.
 - This is less flexible for programming.
 - May have advantages for bandwidth/throughput (memory and I/O busses separate)

Transferring data with programmed I/O

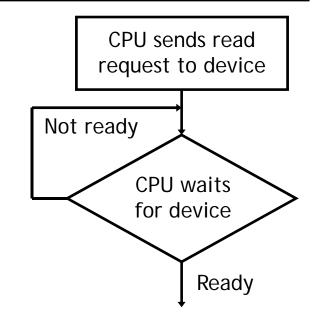
- The second important question is how data is transferred between a device and memory.
- Under programmed I/O, it's all up to a user program or the operating system.
 - The CPU makes a request and then waits for the device to become ready (e.g., to move the disk head).
 - Buses are only 32-64 bits wide, so the last few steps are repeated for large transfers.
- A lot of CPU time is needed for this!
 - If the device is slow the CPU might have to wait a long time—as we will see, most devices are slow compared to modern CPUs.
 - The CPU is also involved as a middleman for the actual data transfer.

(This CPU flowchart is based on one from *Computer*) Organization and Architecture by William Stallings.)



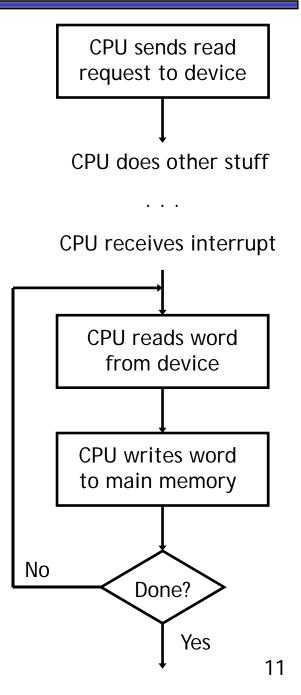
Can you hear me now? Can you hear me now?

- Continually checking to see if a device is ready is called polling.
- It's not a particularly efficient use of the CPU.
 - The CPU repeatedly asks the device if it's ready or not.
 - The processor has to ask often enough to ensure that it doesn't miss anything, which means it can't do much else while waiting.
- An analogy is waiting for your car to be fixed.
 - You could call the mechanic every minute, but that takes up all your time.
 - A better idea is to wait for the mechanic to call you.



Interrupt-driven I/O

- Interrupt-driven I/O attacks the problem of the processor having to wait for a slow device.
- Instead of waiting, the CPU continues with other calculations. The device interrupts the processor when the data is ready.
- The data transfer steps are still the same as with programmed I/O, and still occupy the CPU.



(Flowchart based on Stallings again.)

Interrupts

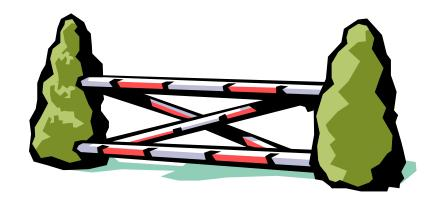
- Interrupts are external events that require the processor's attention.
 - Peripherals and other I/O devices may need attention.
 - Timer interrupts to mark the passage of time.
- These situations are not errors.
 - They happen normally.
 - All interrupts are recoverable:
 - The interrupted program will need to be resumed after the interrupt is handled.
- It is the operating system's responsibility to do the right thing, such as:
 - Save the current state.
 - Find and load the correct data from the hard disk
 - Transfer data to/from the I/O device.

Exception handling

- Exceptions are typically errors that are detected within the processor.
 - The CPU tries to execute an illegal instruction opcode.
 - An arithmetic instruction overflows, or attempts to divide by 0.
 - The a load or store cannot complete because it is accessing a virtual address currently on disk
 - Virtual Memory!
- There are two possible ways of resolving these errors.
 - If the error is un-recoverable, the operating system kills the program.
 - Less serious problems can often be fixed by the O/S or the program itself.

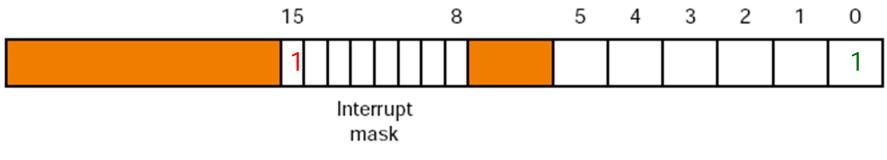
How interrupts/exceptions are handled

- For simplicity exceptions and interrupts are handled the same way.
- When an exception/interrupt occurs, we stop execution and transfer control to the operating system, which executes an "exception handler" to decide how it should be processed.
- The exception handler needs to know two things.
 - The cause of the exception (e.g., overflow or illegal opcode).
 - What instruction was executing when the exception occurred. This helps the operating system report the error or resume the program.
- This is another example of interaction between software and hardware, as the cause and current instruction must be supplied to the operating system by the processor.



MIPS Interrupt Programming

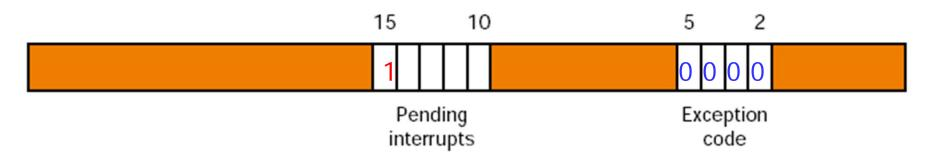
- In order to receive interrupts, the software has to enable them.
 - On a MIPS processor, this is done by writing to the Status register.
 - Interrupts are enabled by setting bit zero.



- MIPS has multiple interrupt levels
 - Interrupts for different levels can be selectively enabled.
 - To receive an interrupt, its bit in the interrupt mask (bits 8-15 of the Status register) must be set.
 - In the Figure, interrupt level 15 is enabled.

MIPS Interrupt Programming

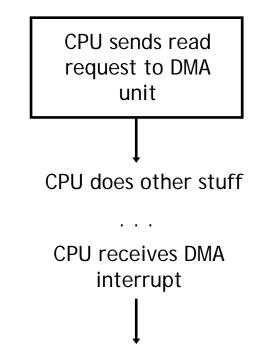
- When an interrupt occurs, the Cause register indicates which one.
 - For an exception, the exception code field holds the exception type.
 - For an interrupt, the exception code field is 0000 and bits will be set for pending interrupts.
 - The register below shows a pending interrupt at level 15



• The exception handler is generally part of the operating system.

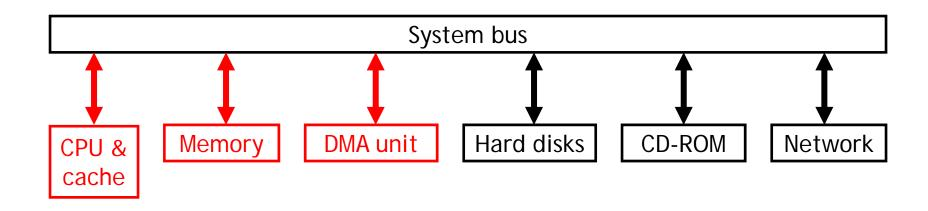
Direct memory access

- One final method of data transfer is to introduce a direct memory access, or DMA, controller.
- The DMA controller is a simple processor which does most of the functions that the CPU would otherwise have to handle.
 - The CPU asks the DMA controller to transfer data between a device and main memory. After that, the CPU can continue with other tasks.
 - The DMA controller issues requests to the right I/O device, waits, and manages the transfers between the device and main memory.
 - Once finished, the DMA controller interrupts the CPU.



(Flowchart again.)

Main memory problems



- As you might guess, there are some complications with DMA.
 - Since both the processor and the DMA controller may need to access main memory, some form of arbitration is required.
 - Who is the "bus master" at any given time?
 - If the DMA unit writes to a memory location that is also contained in the cache, the cache and memory could become inconsistent.
 - Can be done automatically by the cache controller, or by explicit CPU instructions invalidating part of the cache, or ...