CSE 401 – Compilers

LR Parsing
Hal Perkins
Winter 2010

Agenda

- LR Parsing
- Table-driven Parsers
- Parser States
- Shift-Reduce and Reduce-Reduce conflicts

LR(1) Parsing

- We'll look at LR(1) parsers
 - Left to right scan, Rightmost derivation, 1 symbol lookahead
 - Almost all practical programming languages have an LR(1) grammar
 - LALR(1), SLR(1), etc. subsets of LR(1)
 - LALR(1) can parse most real languages, tables are more compact, and is used by YACC/Bison/ CUP/etc.



Bottom-Up Parsing

- Idea: Read the input left to right
- Whenever we've matched the right hand side of a production, reduce it to the appropriate non-terminal and add that non-terminal to the parse tree
- The upper edge of this partial parse tree is known as the *frontier*



Example

Grammar

Bottom-up Parse

$$S ::= aAB e$$

$$A ::= Abc \mid b$$

$$B ::= d$$

a b b c d e



Details

- The bottom-up parser reconstructs a reverse rightmost derivation
- Given the rightmost derivation

$$S => \beta_1 => \beta_2 => \dots => \beta_{n-2} => \beta_{n-1} => \beta_n = W$$

the parser will first discover $\beta_{n-1} => \beta_n$, then $\beta_{n-2} => \beta_{n-1}$, etc.

- Parsing terminates when
 - ullet β_1 reduced to S (start symbol, success), or
 - No match can be found (syntax error)



How Do We Parse with This?

- Key: given what we've already seen and the next input symbol, decide what to do.
- Choices:
 - Perform a reduction
 - Look ahead further
- Can reduce $A=>\beta$ if both of these hold:
 - $A = > \beta$ is a valid production
 - $A = > \beta$ is a step in *this* rightmost derivation
- This is known as a shift-reduce parser



Sentential Forms

- If $S = >^* \alpha$, the string α is called a *sentential* form of the of the grammar
- In the derivation $S = > \beta_1 = > \beta_2 = > \dots = > \beta_{n-2} = > \beta_{n-1} = > \beta_n = W$ each of the β_i are sentential forms
- A sentential form in a rightmost derivation is called a right-sentential form (similarly for leftmost and left-sentential)



Handles

- Informally, a substring of the tree frontier that matches the right side of a production
 - Even if $A::=\beta$ is a production, β is a handle only if it matches the frontier at a point where $A::=\beta$ was used in that derivation
 - β may appear in many other places in the frontier without being a handle for that particular production



Handles (cont.)

• Formally, a *handle* of a right-sentential form γ is a production $A := \beta$ and a position in γ where β may be replaced by A to produce the previous right-sentential form in the rightmost derivation of γ



Handle Examples

In the derivation

$$S =$$
 $ABe =$ $Ade =$ $Abcde =$ $Abcde =$

- abbcde is a right sentential form whose handle is A::=b at position 2
- a Abcde is a right sentential form whose handle is A::= Abc at position 4
 - Note: some books take the left of the match as the position



- Key Data structures
 - A stack holding the frontier of the tree
 - A string with the remaining input



Shift-Reduce Parser Operations

- Reduce if the top of the stack is the right side of a handle A::=β, pop the right side β and push the left side A.
- Shift push the next input symbol onto the stack
- Accept announce success
- Error syntax error discovered

S ::= aABe

 $A ::= Abc \mid b$

B := d



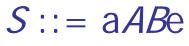
Shift-Reduce Example

Stack	Input	<u>Action</u>		
\$	abbcde\$	shift		



How Do We Automate This?

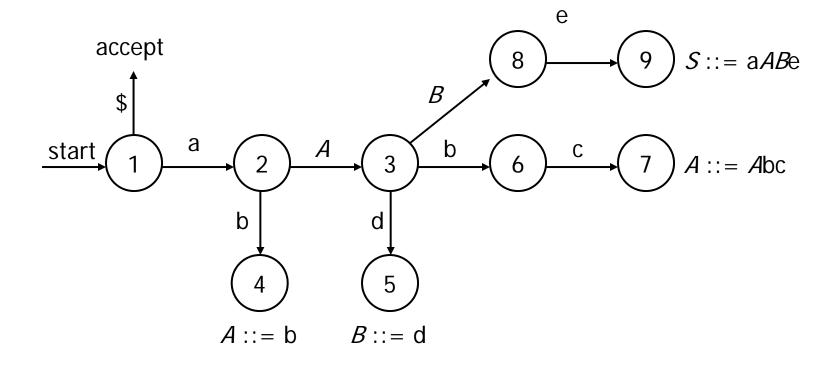
- Def. Viable prefix a prefix of a rightsentential form that can appear on the stack of the shift-reduce parser
 - Equivalent: a prefix of a right-sentential form that does not continue past the rightmost handle of that sentential form
- Idea: Construct a DFA to recognize viable prefixes given the stack and remaining input
 - Perform reductions when we recognize them



 $A ::= Abc \mid b$



DFA for prefixes of B := d



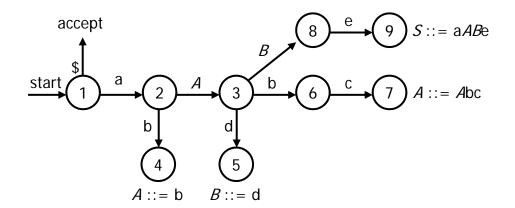


S ::= aABe

 $A ::= Abc \mid b$

B := d

Stack \$ Input abbcde\$





Observations

- Way too much backtracking
 - We want the parser to run in time proportional to the length of the input
- Where the heck did this DFA come from anyway?
 - From the underlying grammar
 - We'll defer construction details for now



Avoiding DFA Rescanning

- Observation: after a reduction, the contents of the stack are the same as before except for the new non-terminal on top
 - Scanning the stack will take us through the same transitions as before until the last one
 - If we record state numbers on the stack, we can go directly to the appropriate state when we pop the right hand side of a production from the stack

Stack

Change the stack to contain pairs of states and symbols from the grammar

$$s_0 X_1 s_1 X_2 s_2 ... X_n s_n$$

- State s₀ represents the accept state
 - (Not always added depends on particular presentation)

 Observation: in an actual parser, only the state numbers need to be pushed, since they implicitly contain the symbol information, but for explanations it's clearer to use both.



Encoding the DFA in a Table

- A shift-reduce parser's DFA can be encoded in two tables
 - One row for each state
 - action table encodes what to do given the current state and the next input symbol
 - goto table encodes the transitions to take after a reduction



Actions (1)

- Given the current state and input symbol, the main possible actions are
 - si shift the input symbol and state i onto the stack (i.e., shift and move to state i)
 - rj reduce using grammar production j
 - The production number tells us how many <symbol, state> pairs to pop off the stack

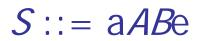


Actions (2)

- Other possible action table entries
 - accept
 - blank no transition syntax error
 - A LR parser will detect an error as soon as possible on a left-to-right scan
 - A real compiler needs to produce an error message, recover, and continue parsing when this happens

Goto

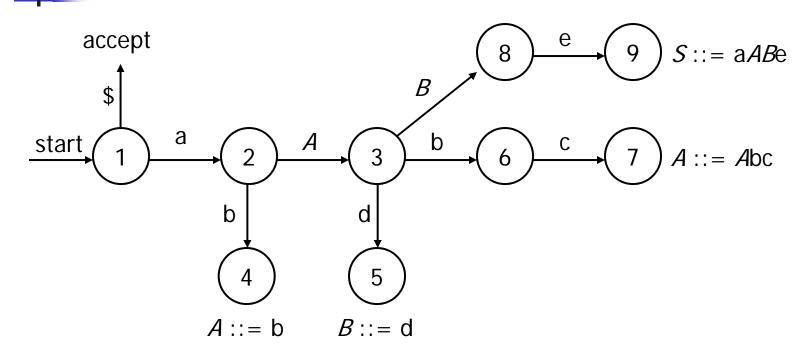
- When a reduction is performed, <symbol, state> pairs are popped from the stack revealing a state uncovered_s on the top of the stack
- goto[uncovered_s, A] is the new state to push on the stack when reducing production A ::= β (after popping β and revealing state uncovered_s on top)



 $A ::= Abc \mid b$



Reminder: DFA for B::= d



1.
$$S := aABe$$

2.
$$A ::= Abc$$

3.
$$A := b$$

4.
$$B := d$$

ID	Parse	Tahl	for
LI	rai 3c	Iau	IUI

State		action					goto		
	а	b	С	d	е	\$	Α	В	S
1	s2					acc			g1
2		s4					g3		
3		s6		s5				g8	
4	r3	r3	r3	r3	r3	r3			
5	r4	r4	r4	r4	r4	r4			
6			s7						
7	r2	r2	r2	r2	r2	r2			
8					s9				
9	r1	r1	r1	r1	r1	r1			

LR Parsing Algorithm (1)

```
word = scanner.getToken();
while (true) {
    s = top of stack;
    if (action[s, word] = si) {
        push word; push i (state);
        word = scanner.getToken();
    } else if (action[s, word] = rj) {
        pop 2 * length of right side of
            production j (2*|β|);
        uncovered_s = top of stack;
        push left side A of production j;
        push state goto[uncovered_s, A];
    }
```

```
} else if (action[s, word] = accept ) {
    return;
} else {
    // no entry in action table
    report syntax error;
    halt or attempt recovery;
}
```

1.
$$S ::= aABe$$

2.
$$A := Abc$$

3.
$$A := b$$

4.
$$B := d$$

Stack

\$

Input abbcde\$

S	action					goto			
	а	b	С	d	е	\$	Α	В	S
1	s2					ac			g1
2		s4					g3		
3		s6		s5				g8	
4	r3	r3	r3	r3	r3	r3			
5	r4	r4	r4	r4	r4	r4			
6			s7						
7	r2	r2	r2	r2	r2	r2			
8					s9				
9	r1	r1	r1	r1	r1	r1			



LR States

- Idea is that each state encodes
 - The set of all possible productions that we could be looking at, given the current state of the parse, and
 - Where we are in the right hand side of each of those productions

-

Items

- An item is a production with a dot in the right hand side
- Example: Items for production A ::= XY

$$A ::= .XY$$

$$A ::= X.Y$$

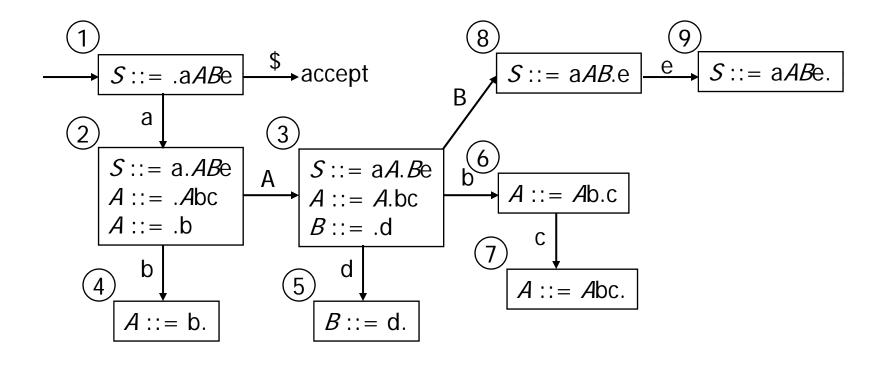
$$A ::= XY$$

Idea: The dot represents a position in the production



$$S := aABe$$

 $A := Abc \mid b$





Problems with Grammars

- Grammars can cause problems when constructing a LR parser
 - Shift-reduce conflicts
 - Reduce-reduce conflicts



Shift-Reduce Conflicts

- Situation: both a shift and a reduce are possible at a given point in the parse (equivalently: in a particular state of the DFA)
- Classic example: if-else statement
 S::= ifthen S | ifthen S else S

Parser States for 2. S::= ifthen Selse S

- 1. S := ifthen S

S ::= .ifthen SS ::= .ifthen S else Sifthen S ::= ifthen . SS ::= ifthen . S else SS S := ifthen S. S ::= ifthen S.else Selse S ::= ifthen S else . S

- State 3 has a shiftreduce conflict
 - Can shift past else into state 4 (s4)
 - Can reduce (r1) S := ifthen S

(Note: other S := .ifthenitems not included in states 2-4 to save space)



Solving Shift-Reduce Conflicts

- Fix the grammar
 - Done in Java reference grammar, others
- Use a parse tool with a "longest match" rule – i.e., if there is a conflict, choose to shift instead of reduce
 - Does exactly what we want for if-else case
 - Guideline: a few shift-reduce conflicts are fine, but be sure they do what you want



Reduce-Reduce Conflicts

- Situation: two different reductions are possible in a given state
- Contrived example

$$S := A$$

$$S := B$$

$$A ::= X$$

$$B ::= X$$



Parser States for

1.
$$S := A$$

2.
$$S := B$$

3.
$$A ::= x$$

4.
$$B := X$$

 State 2 has a reduce-reduce conflict (r3, r4)



- These normally indicate a serious problem with the grammar.
- Fixes
 - Use a different kind of parser generator that takes lookahead information into account when constructing the states
 - Most practical tools use this information
 - Fix the grammar

Another Reduce-Reduce Conflict

 Suppose the grammar separates arithmetic and boolean expressions

```
expr ::= aexp | bexp
aexp ::= aexp * aident | aident
bexp ::= bexp && bident | bident
aident ::= id
bident ::= id
```

This will create a reduce-reduce conflict



Covering Grammars

- A solution is to merge aident and bident into a single non-terminal (or use id in place of aident and bident everywhere they appear)
- This is a *covering grammar*
 - Includes some programs that are not generated by the original grammar
 - Use the type checker or other static semantic analysis to weed out illegal programs later



Coming Attractions

- Constructing LR tables
 - We'll present a simple version (SLR(0)) in lecture, then talk about extending it to LR(1)
- LL parsers and recursive descent
- Continue reading ch. 3