Synchronization Part 2

CSE 410, Spring 2004 Computer Systems

http://www.cs.washington.edu/education/courses/410/04sp/

21-May-2004

cse410-24-synchronization-p2 © 2004 University of Washington

Readings and References

• Reading

- » Chapter 7, Sections 7.4 through 7.7, *Operating System Concepts*, Silberschatz, Galvin, and Gagne
- Other References
 - » The Java Tutorial, Synchronizing Threads
 - » http://java.sun.com/docs/books/tutorial/essential/threads/multithreaded.html

Shared Stack

```
void Stack::Push(Item *item) {
    item->next = top;
    top = item;
}
```

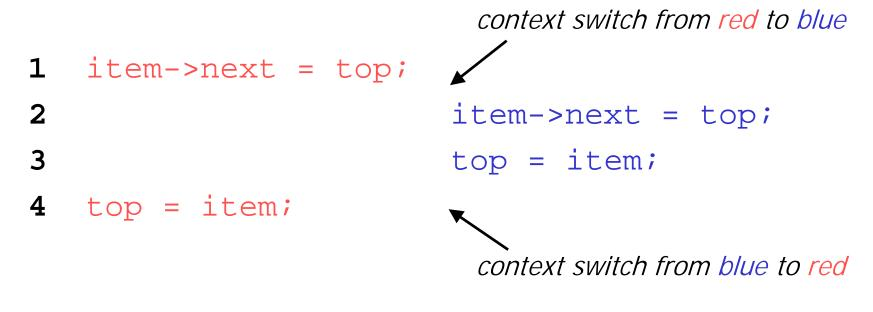
- Suppose two threads, red and blue, share this code and a Stack s
- The two threads both operate on s

```
» each calls s->Push(...)
```

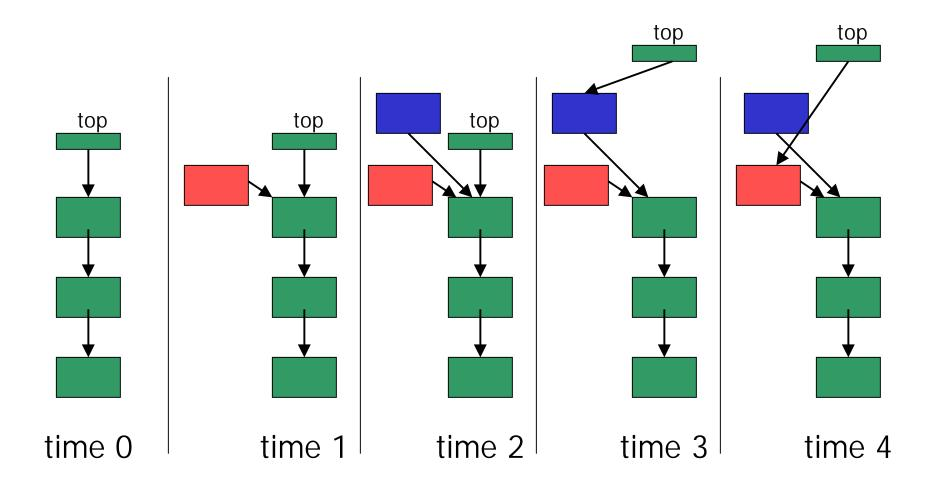
• Execution is interleaved by context switches

Stack Example

• Now suppose that a context switch occurs at an "inconvenient" time, so that the actual execution order is



Disaster Strikes



Shared Stack Solution

• How do we fix this using locks?

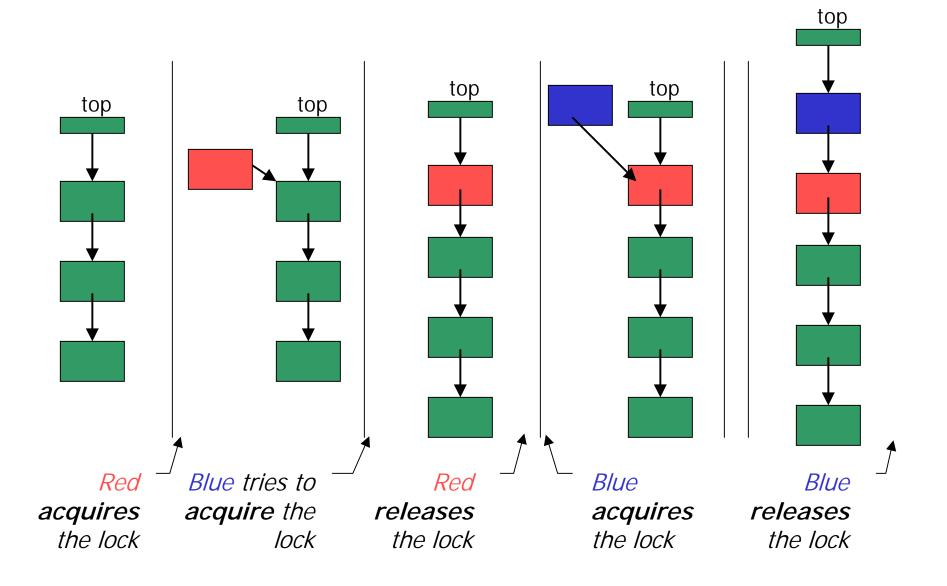
```
void Stack::Push(Item *item) {
    lock->Acquire();
    item->next = top;
    top = item;
    lock->Release();
}
```

Correct Execution

• Only one thread can hold the lock

```
lock->Acquire();
item->next = top;
top = item;
lock->Release();
item->next = top;
top = item;
lock->Release();
```

Correct Execution



How can Pop *wait for* a Stack item?

Synchronized stack using locks

```
Stack::Push(Item * item) {
    Item * Stack::Pop() {
        lock->Acquire();
        push item on stack
        lock->Release();
    }
        return item;
    }
```

- This works okay if we don't want to wait inside Pop and can just return <no data available>
 - » in order to wait we want to go to sleep inside the critical section
 - » other threads won't be able to run because Pop holds the lock
 - » **condition variables** make it possible to go to sleep inside a critical section, by releasing the lock and going to sleep in one **atomic** operation

Monitors

- Monitor: a lock and condition variables
- Key addition is the ability to inexpensively and reliably wait for a condition change
- Can be implemented as a separate class
 - » The class contains code and private data
 - » Since the data is private, only monitor code can access it
 - » Only one thread is allowed to run in the monitor at a time
- Can be implement directly in other classes using locks and condition variables

Condition Variables

- A condition variable is a queue of threads waiting for something inside a critical section
- There are three operations
 - » Wait()--release lock & go to sleep (atomic); reacquire lock upon awakening
 - » Signal()--wake up a waiting thread, if any
 - » Broadcast()--wake up all waiting threads
- A thread must hold the lock when doing condition variable operations

Stack with Condition Variables

Pop can now wait for something to be pushed onto the stack

```
Stack::Push(Item *item) {
    lock->Acquire();
    push item on stack
    condition->signal( lock );
    lock->Release();
    }
    pop item from stack
    lock->Release();
    }
}
```

Synchronization in Win2K/XP

- Windows has locks (known as mutexes)
 - » CreateMutex--returns a handle to a new mutex
 - » WaitForSingleObject--acquires the mutex
 - » ReleaseMutex--releases the mutex
- Windows has condition variables (known as events)
 - » CreateEvent--returns a handle to a new event
 - » WaitForSingleObject--waits for the event to happen
 - » SetEvent--signals the event, waking up one waiting thread

Synchronization in Java

- Java has locks (on any object)
 - » The Java platform associates a lock with every object that has synchronized code
 - » A method or a code block {...} can be synchronized
 - » The lock is acquired before the block is entered and released when the block is exited
- Java has condition variables (wait lists)
 - » The Object class defines wait(), notify(), notifyAll() methods
 - » By inheritance, all objects of all classes have those methods