#### Introduction to Database Systems CSE 444

Lecture 2: SQL

#### Announcements

- Project 1 is posted on class website
  - Due in two weeks (11 pm)
  - Remember: time goes by very fast! Start early!
- Have you logged in to the database yet?
  - If not, do it now and report any problems!
  - Accessing SQL Server
    - Host: IISQLSRV.cs.washington.edu
    - Authentication: SQL Server Authentication
    - User: your\_uwnetid
    - Password:
    - Change your password !

# Outline

- Data in SQL
- Simple Queries in SQL (6.1)
- Queries with more than one relation (6.2)
- Subqueries (6.3)

# Structured Query Language (SQL)

- Data Definition Language (DDL)
  - Create/alter/delete tables and their attributes
  - Later lectures...
- Data Manipulation Language (DML)
  - Query one or more tables discussed next !
  - Insert/delete/modify tuples in tables

	able name 	Attr	ribute names	
	<b>PName</b>	Price	Category	Manufacturer
	Gizmo	\$19.99	Gadgets	GizmoWorks
	Powergizmo	\$29.99	Gadgets	GizmoWorks
	SingleTouch	\$149.99	Photography	Canon
	MultiTouch	\$203.99	Household	Hitachi
Tup	les or rows	CSE 444 - Summe	er 2010	5

# Data Types in SQL

#### Atomic types

- Character strings: CHAR(20), VARCHAR(50)
  - Can be of fixed or variable length
- Numbers: INT, BIGINT, SMALLINT, FLOAT
- Others: MONEY, DATETIME, ...
- Record (aka tuple)
  - Has atomic attributes
- Table (relation)
  - A set of tuples

Book Sec. 2.3.2

# Simple SQL Query

Product	PName	Price	Category	Manufacturer
	Gizmo	\$19.99	Gadgets	GizmoWorks
	Powergizmo	\$29.99	Gadgets	GizmoWorks
	SingleTouch	\$149.99	Photography	Canon
	MultiTouch	\$203.99	Household	Hitachi
SELECT *				
FROM Product				
WHERE category='Gad	dgets'		$\checkmark$	
	PName	Price	Category	Manufacturer
"a a la ati a m?"	Gizmo	\$19.99	Gadgets	GizmoWorks
("selection")	Powergizmo	\$29.99	Gadgets	GizmoWorks

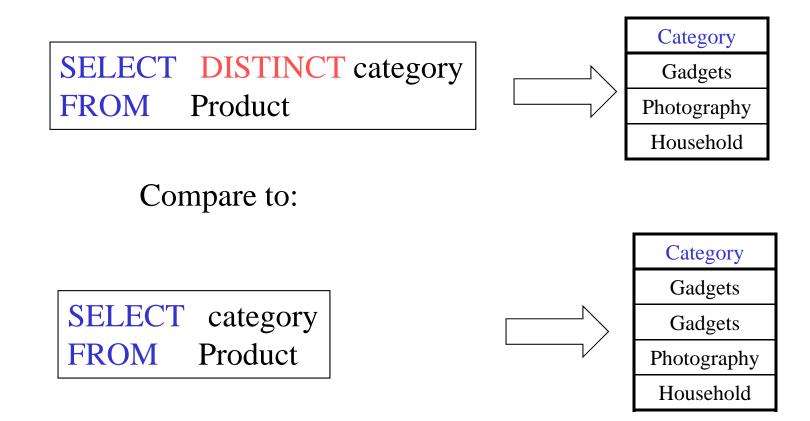
# Simple SQL Query

Product	PName	Pric	e Cate	egory	Manufacturer			
	Gizmo	\$19.9	99 Gao	lgets	GizmoWorks			
	Powergizmo	\$29.9	99 Gao	lgets	GizmoWorks			
	SingleTouch	\$149.	99 Photo	graphy	Canon			
	MultiTouch	\$203.	99 Hous	sehold	Hitachi			
SELECTPName, Price, ManufacturerFROMProductWHEREPrice > 100								
	PN	Name	Price	Manu	facturer			
"selection" and	Singl	leTouch	\$149.99	Ca	anon			
"projection"	Mult	tiTouch	\$203.99	Hi	tachi			

## Details

- SQL is case insensitive
  - SELECT = Select = select = sEleCt (but please don't do that)
  - Product = product
  - BUT 'Seattle' ≠ 'seattle' (in general)
- Constants must use single quotes
  - 'abc' yes
  - "abc" no

# **Eliminating Duplicates**



# Ordering the Results

SELECT pname, price, manufacturer
FROM Product
WHERE category='gadgets' AND price > 10
ORDER BY price, pname

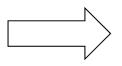
Ties are broken by the second attribute on the ORDER BY list, etc.

Ordering is ascending, unless you specify the DESC keyword.

PName	Price	Category	Manufacturer
Gizmo	\$19.99	Gadgets	GizmoWorks
Powergizmo	\$29.99	Gadgets	GizmoWorks
SingleTouch	\$149.99	Photography	Canon
MultiTouch	\$203.99	Household	Hitachi

SELECTDISTINCT categoryFROMProductORDER BY category

SELECTCategoryFROMProductORDER BYPName



SELECTDISTINCT categoryFROMProductORDER BY PName

# Keys and Foreign Keys

Company

	<u>CName</u>	StockPrice	Country
Key	GizmoWorks	25	USA
	Canon	65	Japan
	Hitachi	15	Japan

#### Product

 $\left( \right)$ 

PName	Price	Category	Manufacturer —	Foreign
Gizmo	\$19.99	Gadgets	GizmoWorks	key
Powergizmo	\$29.99	Gadgets	GizmoWorks	ney /
SingleTouch	\$149.99	Photography	Canon	
MultiTouch	\$203.99	Household	Hitachi	13

# Joins

Product (<u>pname</u>, price, category, manufacturer) Company (<u>cname</u>, stockPrice, country)

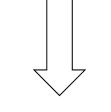
Find all products under \$200 manufactured in Japan; return their names and prices. Join between Product and Company FROM Product, Company WHERE Manufacturer=CName AND Country='Japan' AND Price <= 200

# Joins

Ploduct				_	Company		
PName	Price	Category	Manufacturer		Cname	StockPrice	Country
Gizmo	\$19.99	Gadgets	GizmoWorks		GizmoWorks	25	LISA
Powergizmo	\$29.99	Gadgets	GizmoWorks		Canon	65	Japan
SingleTouch	\$149.99	Photography	Canon		Hitachi	15	Japan
MultiTouch	\$203.99	Household	Hitachi				

SELECTPName, PriceFROMProduct, CompanyWHEREManufacturer=CName AND Country='Japan'<br/>AND Price <= 200</th>

Product



PName	Price
SingleTouch	\$149.99

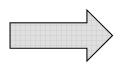
## **Tuple Variables**

Person(<u>pname</u>, address, worksfor) Company(<u>cname</u>, address)

SELECTDISTINCT pname, addressFROMPerson, CompanyWHEREworksfor = cname

SELECTDISTINCT Person.pname, Company.addressFROMPerson, Company

WHERE Person.worksfor = Company.cname



SELECTDISTINCT x.pname, y.addressFROMPerson AS x, Company AS yWHEREx.worksfor = y.cname

Which

address ?

# In Class

Product (<u>pname</u>, price, category, manufacturer) Company (<u>cname</u>, stockPrice, country)

Find all Chinese companies that manufacture products in the 'toy' category

SELECT cname FROM WHERE

# In Class

Product (<u>pname</u>, price, category, manufacturer) Company (<u>cname</u>, stockPrice, country)

Find all Chinese companies that manufacture products both in the 'electronic' and 'toy' categories

SELECT cname

FROM

WHERE

# Meaning (Semantics) of SQL Queries

SELECT  $a_1, a_2, ..., a_k$ FROM  $R_1 AS x_1, R_2 AS x_2, ..., R_n AS x_n$ WHERE Conditions

Answer = {}  
for 
$$x_1$$
 in  $R_1$  do  
for  $x_2$  in  $R_2$  do  
.....  
for  $x_n$  in  $R_n$  do  
if Conditions  
then Answer = Answer  $\cup \{(a_1,...,a_k)\}$   
return Answer

## Using the Formal Semantics

What do these queries compute ?

SELECT DISTINCT R.A FROM R, S WHERE R.A=S.A

Returns  $R \cap S$ 

SELECT DISTINCT R.A FROM R, S, T WHERE R.A=S.A OR R.A=T.A

Returns  $R \cap (S \cup T)$ if  $S \neq \emptyset$  and  $T \neq \emptyset$ else returns  $\emptyset$ 

# Joins Introduce Duplicates

Product (<u>pname</u>, price, category, manufacturer) Company (<u>cname</u>, stockPrice, country)

Find all countries that manufacture some product in the 'Gadgets' category.

SELECTCountryFROMProduct, CompanyWHEREManufacturer=CName AND Category='Gadgets'

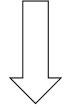
#### Joins Introduce Duplicates

#### Product

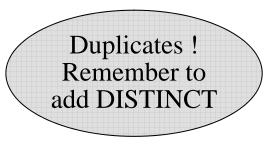
C	om	npa	nv
~	~ ~ ~	-p	

Name	Price	Category	Manufacturer		Cname	StockPrice	Country	
Gizmo	\$19.99	Gadgets	GizmoWorks		GizmoWorks	25	USA	
Powergizmo	\$29.99	Gadgete	GizmoWorks			Canon	65	Japan
SingleTouch	\$149.99	Photography	Canon			Hitachi	15	Japan
MultiTouch	\$203.99	Household	Hitachi			<u>l</u>	1	

SELECTCountryFROMProduct, CompanyWHEREManufacturer=CName AND Category='Gadgets'







# Subqueries

- A subquery is a SQL query nested inside a larger query
- Such inner-outer queries are called nested queries
- A subquery may occur in:
  - A SELECT clause
  - A FROM clause
  - A WHERE clause

Rule of thumb: avoid writing nested queries when possible; keep in mind that sometimes it's impossible

# 1. Subqueries in SELECT

Product (pname, price, cid) Company(cid, cname, city)

For each product return the city where it is manufactured

SELECT X.pname, (SELECT Y.city FROM Company Y WHERE Y.cid=X.cid) FROM Product X

What happens if the subquery returns more than one city ?

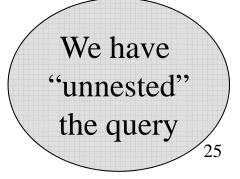
# 1. Subqueries in SELECT

Product (pname, price, cid) Company(cid, cname, city)

Whenever possible, don't use a nested queries:

SELECT pname, (SELECT city FROM Company WHERE Company.cid=Product.cid) FROM Product

> SELECT pname, city FROM Product, Company WHERE Product.cid=Company.cid



# 1. Subqueries in SELECT

Product (pname, price, cid) Company(cid, cname, city)

Compute the number of products made in by each company

SELECT DISTINCT C.cname, (SELECT count(\*) FROM Product P WHERE P.cid=C.cid) FROM Company C

Better: we can unnest by using a GROUP BY (next lecture)

## 2. Subqueries in FROM

Product (pname, price, cid) Company(cid, cname, city)

Find all products whose prices is > 20 and < 30

SELECT P.pname FROM (SELECT \* FROM Product WHERE price > 20) as P WHERE P.price < 30

Unnest this query !

Product (pname, price, cid) Company(cid, cname, city) Existential quantifiers

Find all companies that make <u>some</u> products with price < 100

Using EXISTS: SELECT DISTINCT C.cname FROM Company C WHERE EXISTS (SELECT \* FROM Product P WHERE C.cid – P.cid and P.price < 100)

Product (pname, price, cid) Company(cid, cname, city) Existential quantifiers

Find all companies that make <u>some</u> products with price < 100

Using IN SELECT DISTINCT C.cname FROM Company C

FROM Company C WHERE C.cid IN (SELECT P.cid FROM Product P WHERE P.price < 100)

Product (pname, price, cid) Company(cid, cname, city) Existential quantifiers

Find all companies that make <u>some</u> products with price < 100

Using ANY: SELECT DISTINCT C.cname FROM Company C WHERE 100 > ANY (SELECT price FROM Product P WHERE P.cid – C.cid)

Product (pname, price, cid) Company(cid, cname, city) Existential quantifiers

Find all companies that make <u>some</u> products with price < 100

Now let's unnest it:

SELECT DISTINCT C.cnameFROMCompany C, Product PWHEREC.cid= P.cid and P.price < 100</th>

Existential quantifiers are easy ! ©

Product (pname, price, cid) Company(cid, cname, city) Universal quantifiers

Find all companies that make <u>only</u> products with price < 100

same as:

Find all companies whose products <u>all</u> have price < 100

Universal quantifiers are hard !  $\otimes$ 

1. Find *the other* companies: i.e. s.t. <u>some</u> product  $\geq 100$ 

SELECT DISTINCT C.cname FROM Company C WHERE C.cid IN (SELECT P.cid FROM Product P WHERE P.price >= 100)

2. Find all companies s.t. <u>all</u> their products have price < 100

SELECT DISTINCT C.cname FROM Company C WHERE C.cid NOT IN (SELECT P.cid FROM Product P WHERE P.price >= 100)

Product (pname, price, cid) Company(cid, cname, city) Universal quantifiers

Find all companies that make <u>only</u> products with price < 100

Using EXISTS: SELECT DISTINCT C.cname FROM Company C WHERE NOT EXISTS (SELECT \* FROM Product P WHERE P.cid – C.cid and P.price >– 100)

Product (pname, price, cid) Company(cid, cname, city) Universal quantifiers

Find all companies that make <u>only</u> products with price < 100

Using ALL: SELECT DISTINCT C.cname FROM Company C WHERE 100 > ALL (SELECT price FROM Product P WHERE P.cid – C.cid)

## Question for Database Fans and their Friends

• Can we unnest the *universal quantifier* query ?

#### Monotone Queries

- A query Q is monotone if:
  - Whenever we add tuples to one or more of the tables...
  - ... the answer to the query cannot contain fewer tuples
- <u>Fact</u>: all unnested queries are monotone
  - Proof: using the "nested for loops" semantics
- <u>Fact</u>: Query with universal quantifier is not monotone
- <u>Consequence</u>: we cannot unnest a query with a universal quantifier

## Queries that must be nested

- Queries with universal quantifiers or with negation
- The drinkers-bars-beers example next
- This is a famous example from textbook on databases by Ullman

## The drinkers-bars-beers example

Likes(drinker, beer) Frequents(drinker, bar) Serves(bar, beer)

Challenge: write these in SQL

Find drinkers that frequent some bar that serves some beer they like.

x:  $\exists y. \exists z. Frequents(x, y) \land Serves(y, z) \land Likes(x, z)$ 

Find drinkers that frequent only bars that serves some beer they like.

x:  $\forall y. Frequents(x, y) \Rightarrow (\exists z. Serves(y,z) \land Likes(x,z))$ 

Find drinkers that frequent some bar that serves only beers they like.

x:  $\exists y. Frequents(x, y) \land \forall z.(Serves(y,z) \Rightarrow Likes(x,z))$ 

Find drinkers that frequent <u>only</u> bars that serves <u>only</u> beer they like.

x:  $\forall y. Frequents(x, y) \Rightarrow \forall z.(Serves(y,z) \Rightarrow Likes(x,z))$