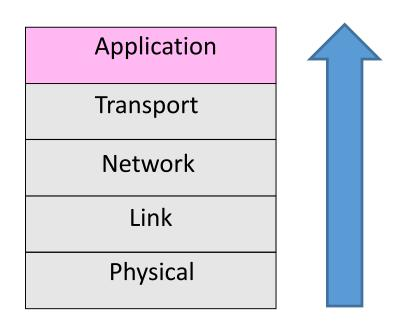
Applications!

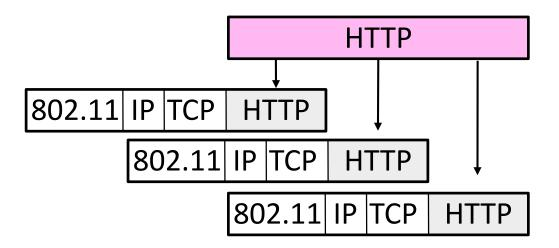
Where we are in the Course

- Application layer protocols are often part of "app"
 - But don't need a GUI, e.g., DNS



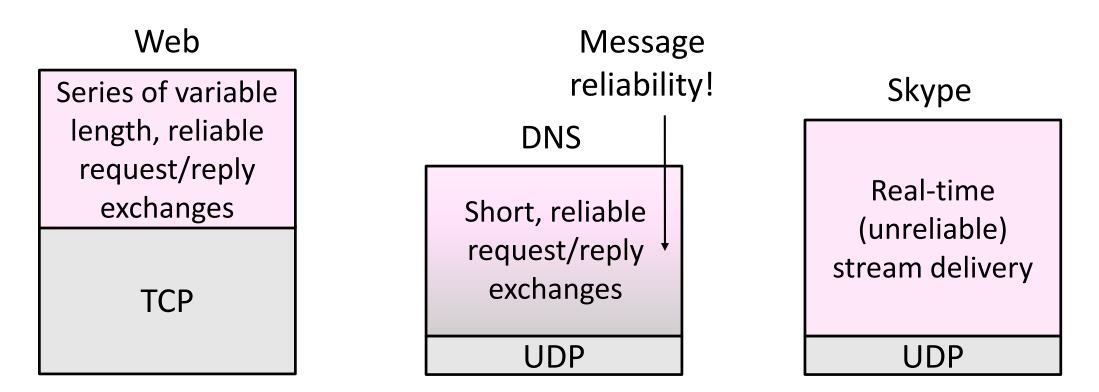
Recall

- Application layer messages are often split over multiple packets
 - Or may be aggregated in a packet ...



Application Communication Needs

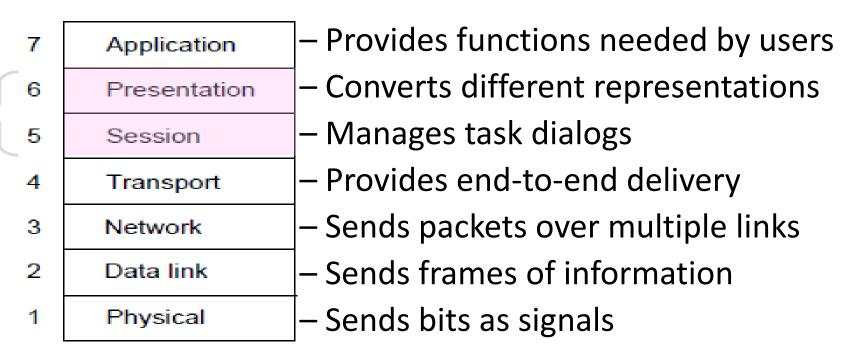
• Vary widely; must build on Transport services



OSI Session/Presentation Layers

• Remember this? Two relevant concepts ...

Considered part of the application, not strictly layered!



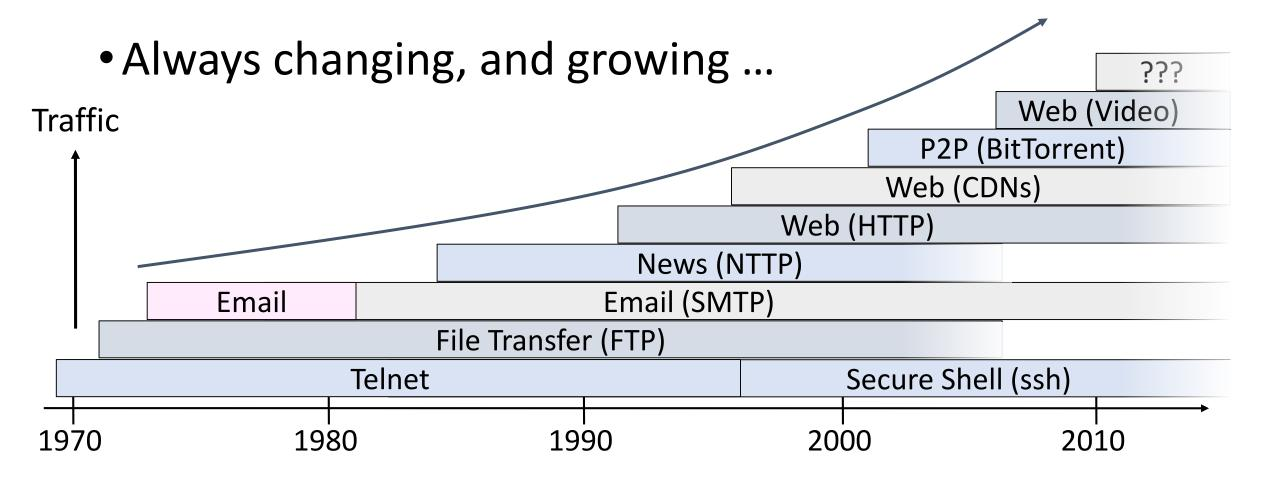
Session Concept

- A session is a series of related network interactions in support of an application task
 - Often informal, not explicit
- Examples:
 - Web page fetches multiple resources
 - Skype call involves audio, video, chat

Presentation Concept

- Apps need to identify the type of content, and encode it for transfer
 - These are Presentation functions
- Examples:
 - Media (MIME) types, e.g., image/jpeg, identify content type
 - Transfer encodings, e.g., gzip, identify the encoding of content
 - Application headers are often simple and readable versus packed for efficiency

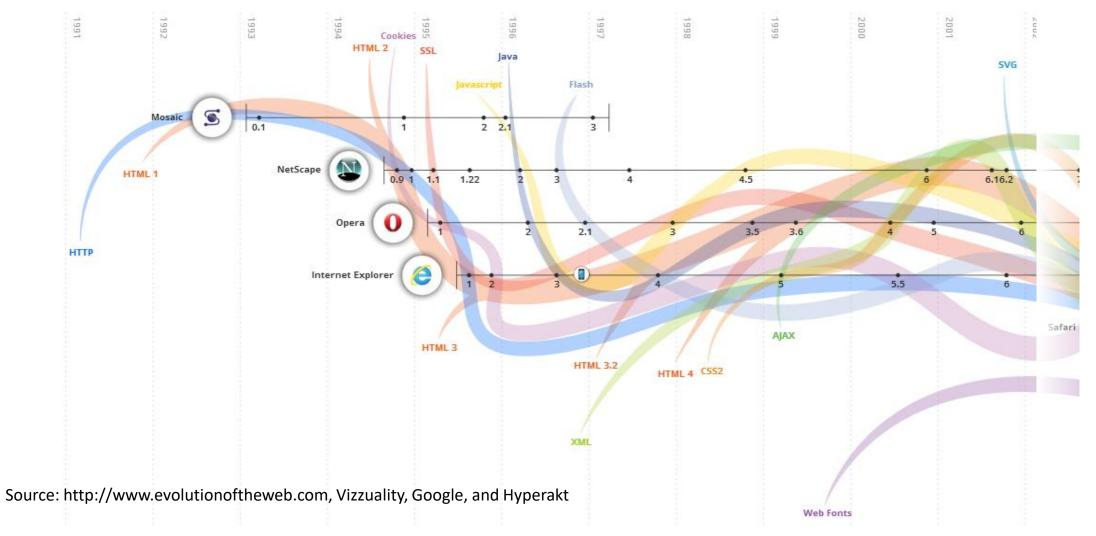
Evolution of Internet Applications

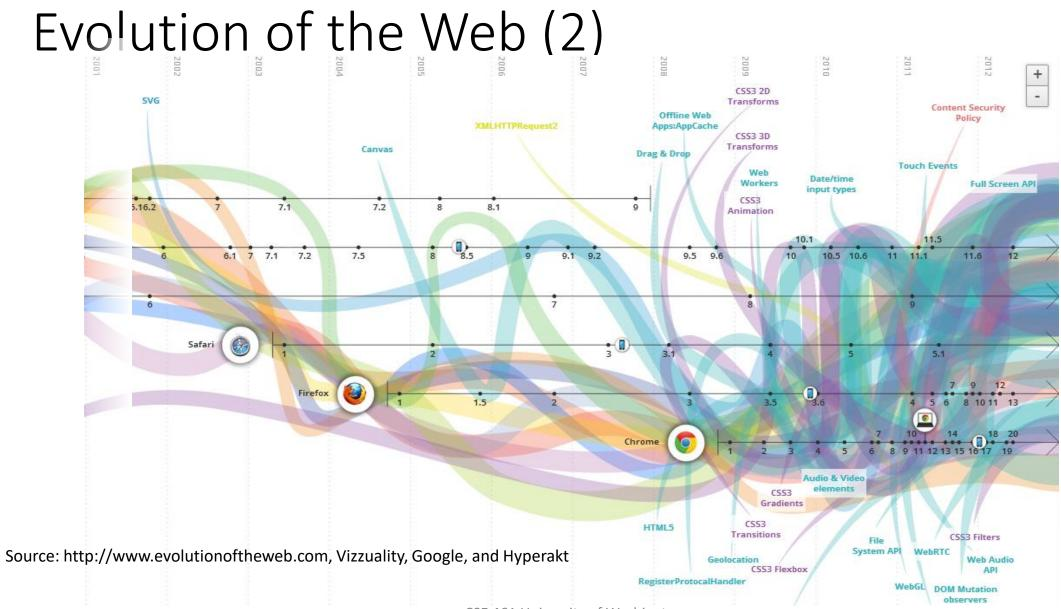


Evolution of Internet Applications (2)

- For a peek at the state of the Internet:
 - Akamai's State of the Internet Report (quarterly)
 - Cisco's Visual Networking Index
 - Mary Meeker's Internet Report
- Robust Internet growth, esp. video, wireless, mobile, cats
 - Most (70%) traffic is video (expected 82% by 2022)
 - Mobile traffic overtakes desktop (2016)
 - 15% of traffic is cats (2013)
 - Growing attack traffic from China, also U.S. and Russia

Evolution of the Web

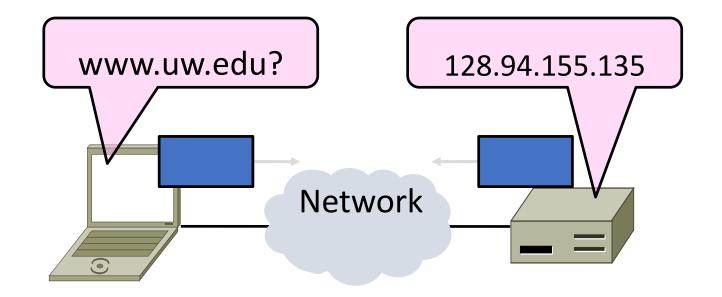




Domain Name System



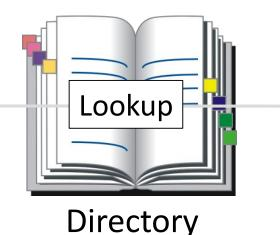
• Human-readable host names, and more



Names and Addresses

- <u>Names</u> are higher-level identifiers for resources
- Addresses are lower-level locators for resources
 - Multiple levels, e.g. full name \rightarrow email \rightarrow IP address \rightarrow Ethernet addr
- <u>Resolution</u> (or lookup) is mapping a name to an address

Name, e.g. "Andy Tanenbaum," or "flits.cs.vu.nl"



Address, e.g. "Vrijie Universiteit, Amsterdam" or IPv4 "130.30.27.38"

Before the DNS – HOSTS.TXT

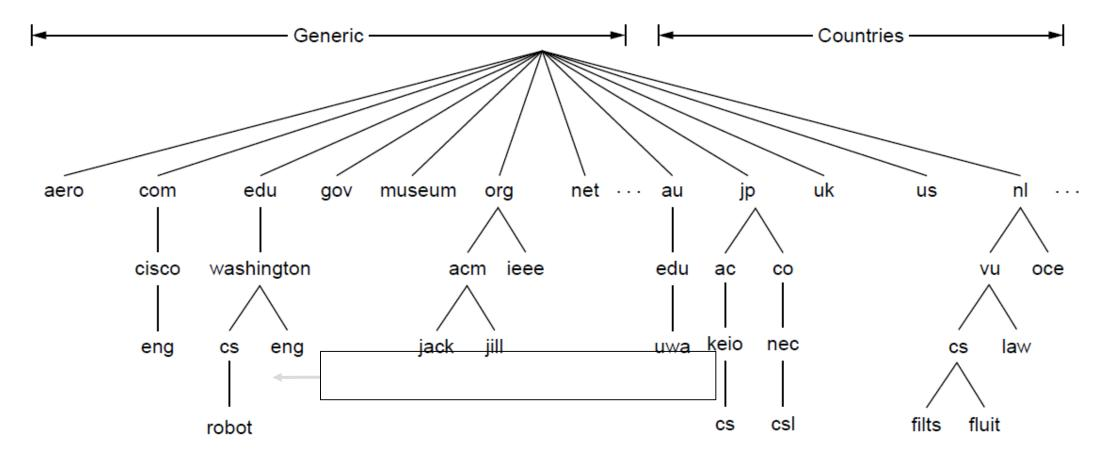
- Directory was a file HOSTS.TXT regularly retrieved for all hosts from a central machine at the NIC (Network Information Center)
- Names were initially flat, became hierarchical (e.g., lcs.mit.edu) ~85
- Not manageable or efficient as the ARPANET grew ...

DNS

- A naming service to map between host names and their IP addresses (and more)
 - www.uwa.edu.au \rightarrow 130.95.128.140
- Goals:
 - Easy to manage (esp. with multiple parties)
 - Efficient (good performance, few resources)
- Approach:
 - Distributed directory based on a hierarchical namespace
 - Automated protocol to tie pieces together

DNS Namespace

• Hierarchical, starting from "." (dot, typically omitted)

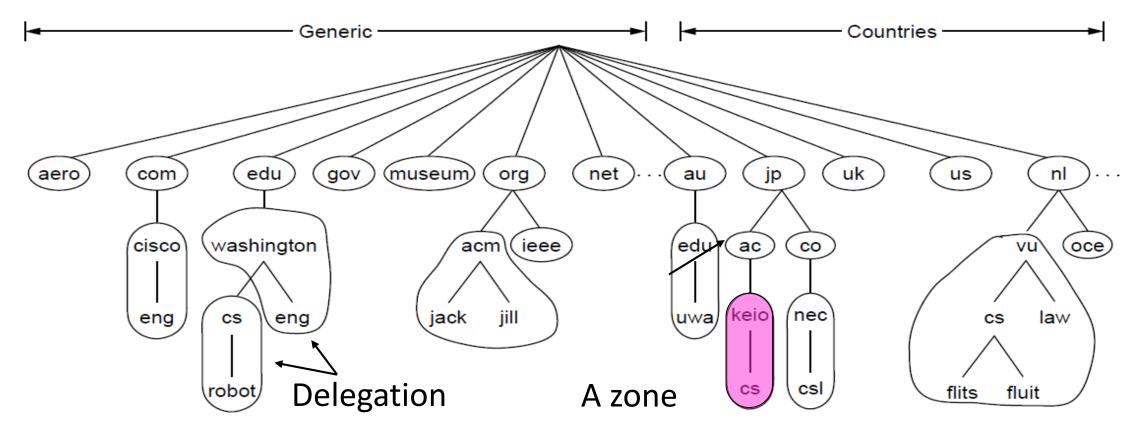


TLDs (Top-Level Domains)

- Run by ICANN (Internet Corp. for Assigned Names and Numbers)
 - Starting in '98; naming is financial, political, and international
- 700+ generic TLDs
 - Initially .com, .edu , .gov., .mil, .org, .net
 - Unrestricted (.com) vs Restricted (.edu)
 - Added regions (.asia, .kiwi), Brands (.apple), Sponsored (.aero) in 2012
- ~250 country code TLDs
 - Two letters, e.g., ".au", plus international characters since 2010
 - Widely commercialized, e.g., .tv (Tuvalu)
 - Many domain hacks, e.g., instagr.am (Armenia), kurti.sh (St. Helena)

DNS Zones

• A <u>zone</u> is a contiguous portion of the namespace



DNS Zones (2)

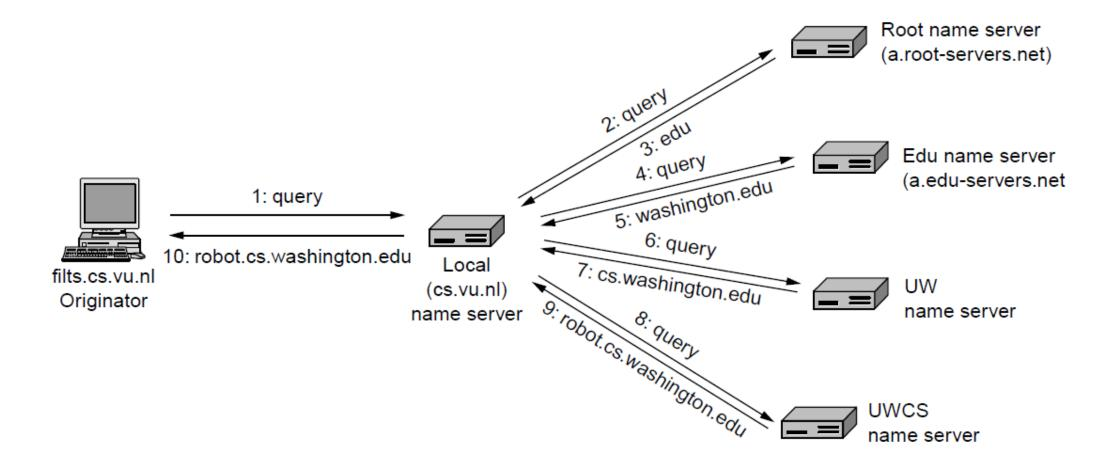
- Zones are the basis for distribution
 - EDU Registrar administers .edu
 - UW administers washington.edu
 - CSE administers cs.washington.edu
- Each zone has a <u>nameserver</u> to contact for information about it
 - Zone must include contacts for delegations, e.g., .edu knows nameserver for washington.edu

DNS Resolution

- DNS protocol lets a host resolve any host name (domain) to IP address
- If unknown, can start with the root nameserver and work down zones
- Let's see an example first ...

DNS Resolution (2)

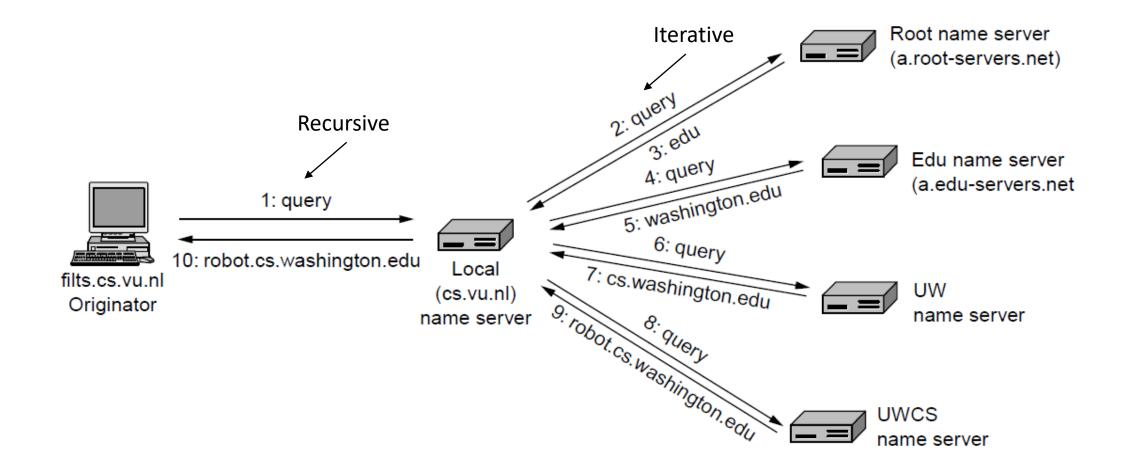
flits.cs.vu.nl resolves robot.cs.washington.edu



Iterative vs. Recursive Queries

- Recursive query
 - Nameserver resolves and returns final answer
 - E.g., flits \rightarrow local nameserver
- Iterative (Authoritative) query
 - Nameserver returns answer or who to contact for answer
 - E.g., local nameserver \rightarrow all others

Iterative vs. Recursive Queries (2)



Iterative vs. Recursive Queries (3)

- Recursive query
 - Lets server offload client burden (simple resolver) for manageability
 - Lets server cache results for a pool of clients
- Iterative query
 - Lets server "file and forget"
 - Easy to build high load servers

Local Nameservers

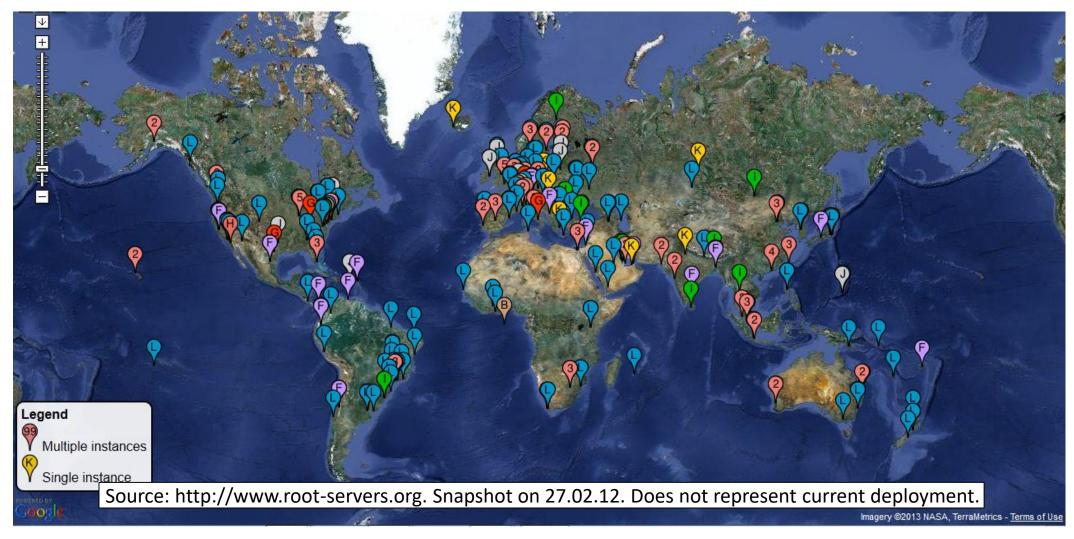
- Local nameservers often run by IT (enterprise, ISP)
 - But may be your host or AP
 - Or alternatives e.g., Google public DNS (8.8.8.8) Cloudflare's public DNS (1.1.1.1)
- Clients need to be able to contact local nameservers
 - Typically configured via DHCP

Root Nameservers

- Root (dot) is served by 13 server names
 - a.root-servers.net to m.root-servers.net
 - All nameservers need root IP addresses
 - Handled via configuration file (named.ca)
- There are >250 distributed server instances
 - Highly reachable, reliable service
 - Most servers are reached by <u>IP anycast</u> (Multiple locations advertise same IP! Routes take client to the closest one.)
 - Servers are IPv4 and IPv6 reachable

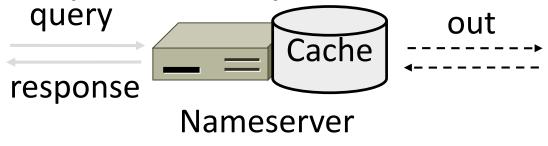
GO TO ROOT-SERVERS.ORG

Root Server Deployment



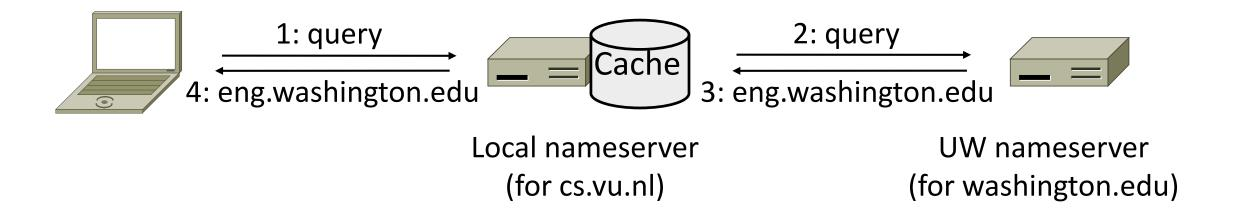
Caching

- Resolution latency needs to be low
- URLs don't have much churn
- Cache query/responses to answer future queries immediately
 - Including partial (iterative) answers
 - Responses carry a TTL for caching



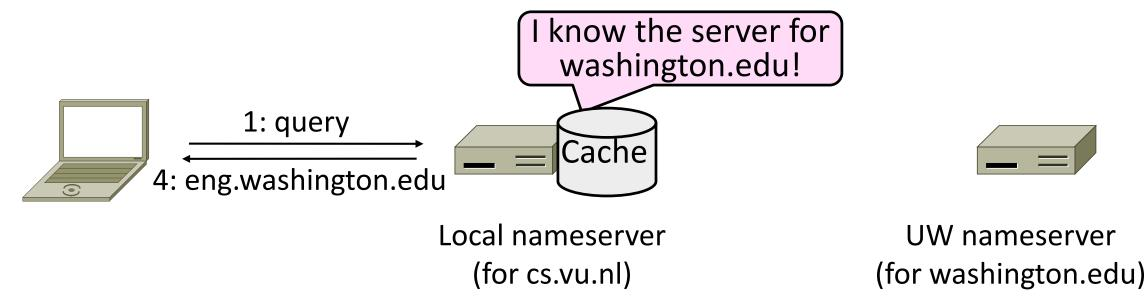


flits.cs.vu.nl looks up and stores eng.washington.edu



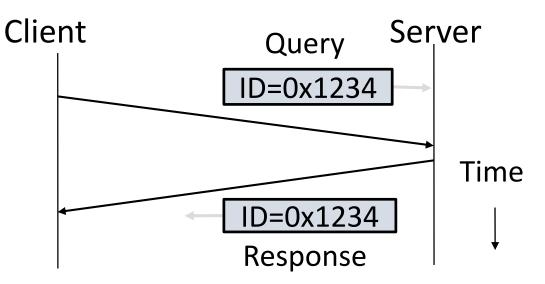


flits.cs.vu.nl now directly resolves eng.washington.edu



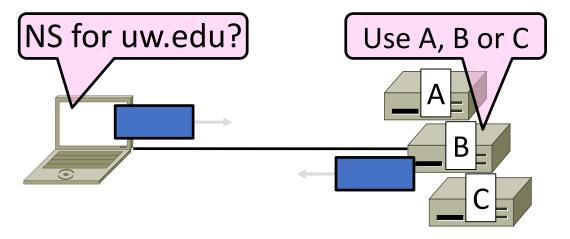
DNS Protocol

- Query and response messages
 - Built on UDP messages, port 53
 - ARQ for reliability; server is stateless!
 - Messages linked by a 16-bit ID field



DNS Protocol (2)

- Service reliability via replicas
 - Run multiple nameservers for domain
 - Return the list; clients use one answer
 - Helps distribute load too



DNS Resource Records

 A zone is comprised of DNS resource records that give information for its domain names

Туре	Meaning
SOA	Start of authority, has key zone parameters
A	IPv4 address of a host
AAAA ("quad A")	IPv6 address of a host
CNAME	Canonical name for an alias
MX	Mail exchanger for the domain
NS	Nameserver of domain or delegated subdomain

DNS Resource Records (2)

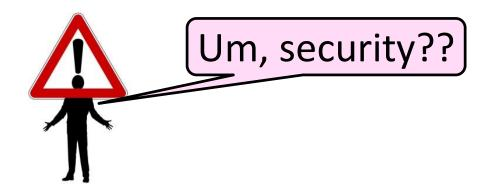
; Authoritative data for cs.vu.nl							
cs.vu.nl.	86400	IN	SOA	star boss (9527,7200	,7200,241920,86400)		
cs.vu.nl.	86400	IN	MX	1 zephyr			
cs.vu.nl.	86400	IN	MX	2 top	N 1		
cs.vu.nl.	86400	IN	NS	star	- Name server		
stor	86400	IN	А	130.37.56.205			
star	86400 86400	IN	A	130.37.20.10			
zephyr					IP addresses		
top	86400	IN	A	130.37.20.11	-		
WWW	86400	IN	CNAME	star.cs.vu.nl	of computers		
ftp	86400	IN	CNAME	zephyr.cs.vu.nl	I		
flits	86400	IN	А	130.37.16.112			
flits	86400	IN	A	192.31.231.165			
flits	86400	IN	MX	1 flits			
flits	86400	IN	MX	2 zephyr			
flits	86400	IN	MX	3 top			
rowboat		IN	А	130.37.56.201			
		IN	MX	1 rowboat			
		IN	MX	2 zephyr	Mail gateways		
little-sister		IN	A	130.37.62.23			
laserjet		IN	А	192.31.231.216			
laserjet		IN	A	192.31.231.216			

Start of Authority

DIG DEMO

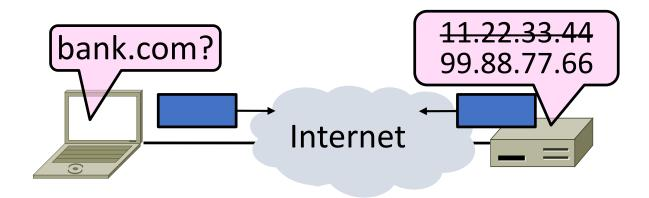
DNS Security

- Security is a major issue
 - Compromise redirects to wrong site!
 - Not part of initial protocols ..
- DNSSEC (DNS Security Extensions)
 - Mostly deployed



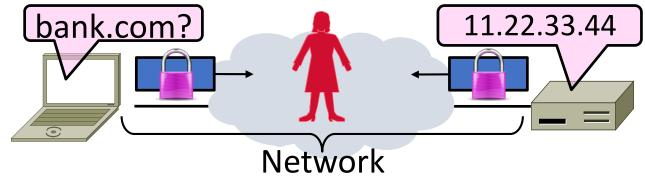
Goal and Threat Model

- Naming is a crucial Internet service
 - Binds host name to IP address
 - Wrong binding can be disastrous...



Goal and Threat Model (2)

- Goal is to secure the DNS so that the returned binding is correct
 - Integrity/authenticity vs confidentiality
- Attacker can tamper with messages on the network



DNS Spoofing

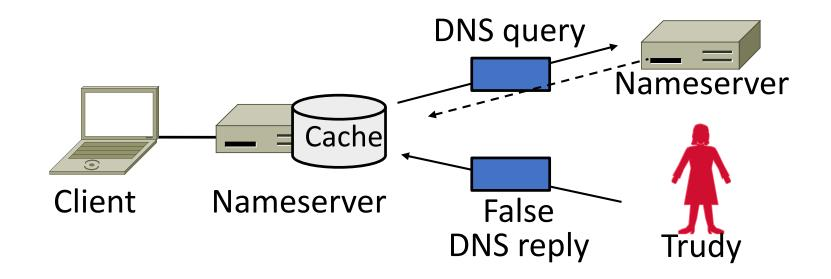
• Hang on – how can attacker corrupt the DNS?

DNS Spoofing

- Hang on how can attacker corrupt the DNS?
- Can trick nameserver into caching the wrong binding
 - By using the DNS protocol itself
 - This is called <u>DNS spoofing</u>

DNS Spoofing (2)

- To spoof, Trudy returns a fake DNS response that appears to be true
 - Fake response contains bad binding



DNS Spoofing (3)

- Lots of questions!
 - 1. How does Trudy know when the DNS query is sent and what it is for?
 - 2. How can Trudy supply a fake DNS reply that appears to be real?
 - 3. What happens when the real DNS reply shows up?
- There are solutions to each issue ...

DNS Spoofing (4)

1. How does Trudy know when the query is sent and what it is for?

DNS Spoofing (5)

1. How does Trudy know when the query is sent and what it is for?

- Trudy can make the query herself!
 - Nameserver works for many clients
 - Trudy is just another client

DNS Spoofing (6)

2. How can Trudy supply a fake DNS reply that appears to be real?

DNS Spoofing (7)

- 2. How can Trudy supply a fake DNS reply that appears to be real?
- A bit more difficult. DNS checks:
 - Reply is from authoritative nameserver (e.g., .com)
 - Reply ID that matches the request
 - Reply is for outstanding query
- (Nothing about content though ...)

DNS Spoofing (8)

- 2. How can Trudy supply a fake DNS reply that appears to be real?
- Example Technique:
 - 1. Put IP of authoritative nameserver as the source IP ID is 16 bits (64K)
 - 2. Send reply right after query
 - 3. Send many guesses! (Or if a counter, sample to predict.)
- Good chance of succeeding!

DNS Spoofing (8)

3. What happens when real DNS reply shows up?

DNS Spoofing (9)

3. What happens when real DNS reply shows up?

- Likely not be a problem
 - There is no outstanding query after fake reply is accepted
 - So real reply will be discarded

DNSSEC (DNS Security Extensions)

- Extends DNS with new record types
 - RRSIG for digital signatures of records
 - DNSKEY for public keys for validation
 - DS for public keys for delegation
 - First version in '97, revised by '05
- Deployment requires software upgrade at both client and server
 - Root servers upgraded in 2010
 - Followed by uptick in deployment

DNSSEC (DNS Security Extensions)

Extends DNS with new record types
RRSIG for digital signatures of records
DNSKEY for public keys for validation
DS for public keys for validation?

• First version in '97, revised by '05

- Deployment requires software upgrade at both client and server
 - Root servers upgraded in 2010
 - Followed by uptick in deployment

Security

Inside 'Operation Black Tulip': DigiNotar hack analysed

CA systems falsely told Iranians they were secure

By John Leyden 6 Sep 2011 at 14:01

28 🖵 🛛 SHARE 🔻

The Google webmail of as many as 300,000 Iranians may have been intercepted using fraudulently issued security certificates made after a hack against Dutch certificate authority outfit DigiNotar, according to the preliminary findings of an official report into the megahack.

Fox-IT, the security consultancy hired to examine the breach against DigiNotar, reveals that DigiNotar was hacked on or around 6 June – a month before hackers begun publishing rogue certificates.

Between 10 July and 20 July hackers used compromised access to DigiNotar's systems to issue rogue 531 SSL certificate for Google and other domains, including Skype, Mozilla add-ons, Microsoft update and others. DigiNotar only began revoking rogue certificates on 19 July and waited more than a month after this to go public. The fake *.google.com



f SHARE

WTWEET

Subject Public Key Info: Public Key Algorithm: rsaEncryption

RSA Public Key: (2048 bit)

Modulus (2048 bit):

Threat Research

Global DNS Hijacking Campaign: DNS Record Manipulation at Scale

January 10, 2019 | by Muks Hirani, Sarah Jones, Ben Read



Introduction

FireEye's Mandiant Incident Response and Intelligence teams have identified a wave of DNS hijacking that has affected dozens of domains belonging to government, telecommunications and internet infrastructure entities across the Middle East and North Africa, Europe and North America. While we do not currently link this activity to any tracked group, initial research suggests the actor or actors responsible have a nexus to Iran. This campaign has targeted victims across the globe on an almost unprecedented scale, with a high degree of success. We have been tracking this activity for several months, mapping and understanding the innovative tactics, techniques and procedures (TTPs) deployed by the attacker. We have also worked closely with victims, security organizations, and law enforcement agencies where possible to reduce the impact of the attacks and/or prevent further compromises.

While this campaign employs some traditional tactics, it is differentiated from other Iranian activity we have seen by leveraging DNS hijacking at scale. The attacker uses this technique for their initial foothold, which can then be exploited in a variety of ways. In this blog post, we detail the three different ways we have seen DNS records be manipulated to enable victim compromises. Technique 1, involving the creation of a Let's Encrypt certificate and changing the A record, was previously documented by Cisco's TALOS team. The activity described in their blog post is a subset of the activity we have observed.

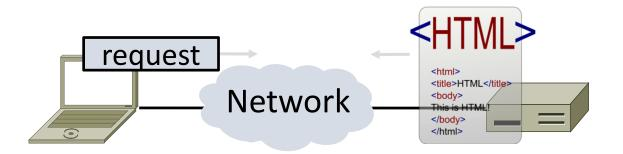
Initial Research Suggests Iranian Sponsorship

Attribution analysis for this activity is ongoing. While the DNS record manipulations described in this post are noteworthy and sophisticated, they may not be exclusive to a single threat actor as the activity spans disparate timeframes, infrastructure, and service providers.

HTTP

HTTP, (HyperText Transfer Protocol)

• Basis for fetching Web pages



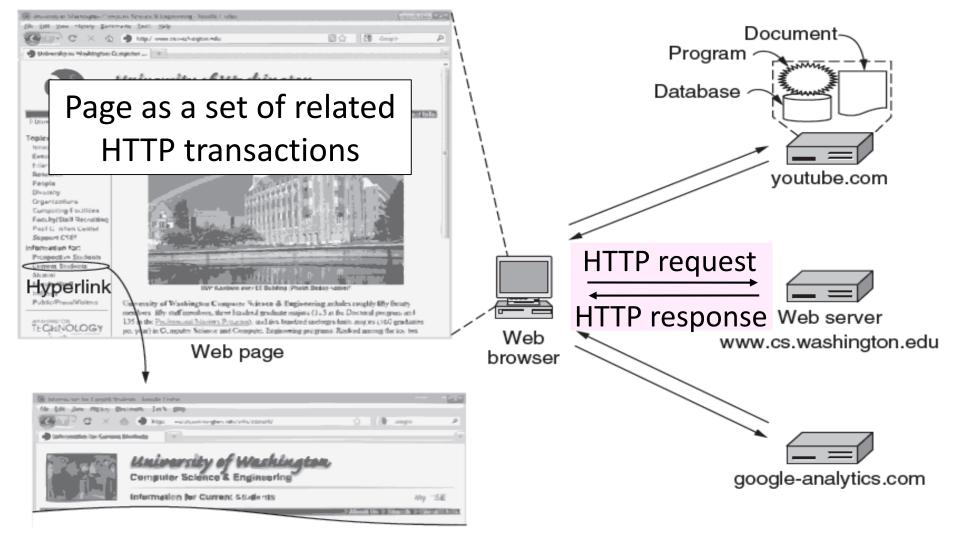
Sir Tim Berners-Lee (1955–)

- Inventor of the Web
 - Dominant Internet app since mid 90s
 - He now directs the W3C
- Developed Web at CERN in '89
 - Browser, server and first HTTP
 - Popularized via Mosaic ('93), Netscape
 - First WWW conference in '94 ...



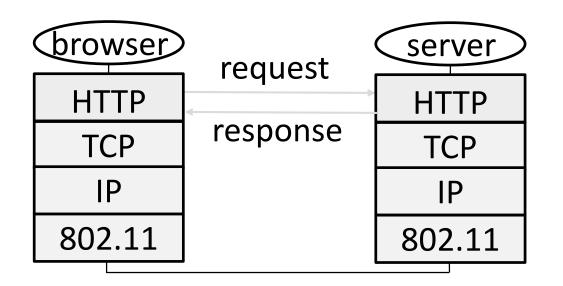
Source: By Paul Clarke, CC-BY-2.0, via Wikimedia Commons

Web Context



Web Protocol Context

- HTTP is a request/response protocol for fetching Web resources
 - Runs on TCP, typically port 80
 - Part of browser/server app



Fetching a Web page with HTTP

• Start with the page URL (Uniform Resource Locator): http://en.wikipedia.org/wiki/Vegemite

Protocol Server Page on server

- Steps:
 - Resolve the server to IP address (DNS)
 - Set up TCP connection to the server
 - Send HTTP request for the page
 - (Await HTTP response for the page)
 - Execute/fetch embedded resources/render
 - Clean up any idle TCP connections

HTML

HTML

- Hypertext Markup Language (HTML)
 - Uses Extensible Markup Language (XML) to build a markup language for web content
 - Key innovation was the "hyperlink", an HTML element linking to other HTML elements using URLs
 - Also includes Cascading Style Sheets (CSS) for maintaining look-and-feel across a domain
 - Specific standards have been the subject of many "browser wars"

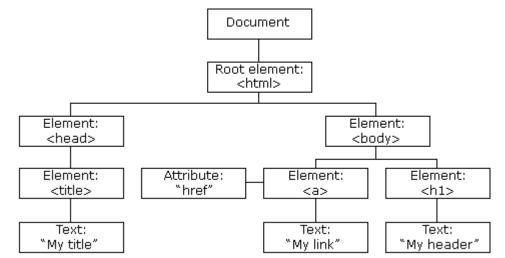


DOM (Document Object Model)

- Base primitive for web browsers interacting with HTML
- Use HTML (XML) to create a tree of elements
- Javascript code is embedded in the page and modifies the DOM based on:

CSE 461 University of Washington

- User actions
- Asynchronous Javascript
- Other server-side actions



DOM Example

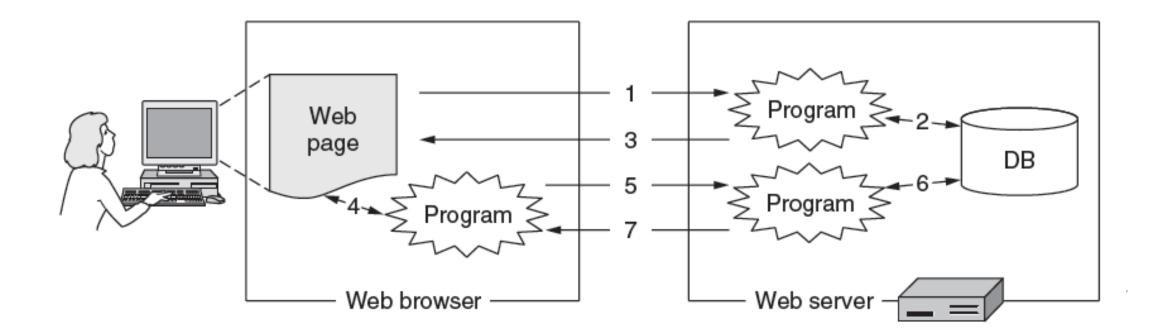
```
<!DOCTYPE html>
<html>
<head>
        <link rel="stylesheet" href="styles.css">
        </head>
        <body>
<hl>This is a heading</hl>
        This is a paragraph.
</body>
```

DOM Examples

Go to browser and show DOM

Static vs Dynamic Web pages

- Static is just static files, e.g., image
- Dynamic has ongoing computation of some kind
 e.g., Javascript on client, PHP on server, or both

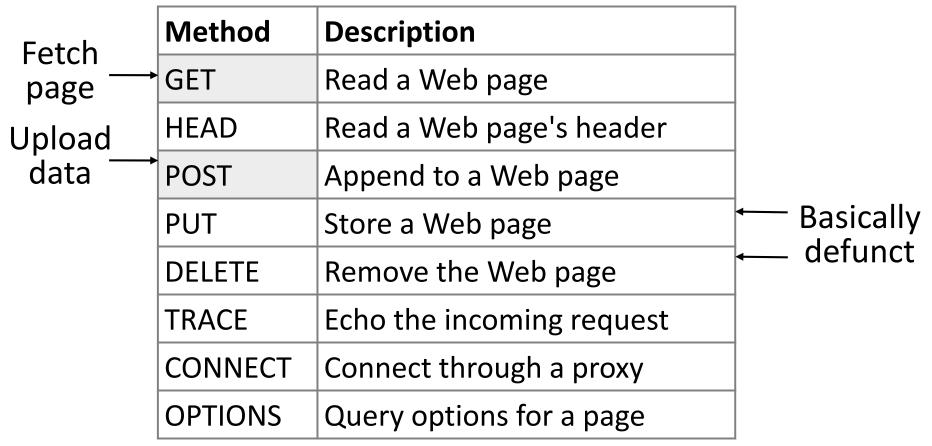


HTTP Protocol

- Originally a simple protocol, with many options added over time
 - Text-based commands, headers
- Try it yourself:
 - As a "browser" fetching a URL
 - Run "telnet en.wikipedia.org 80"
 - Type "GET /wiki/Vegemite HTTP/1.0" to server followed by a blank line
 - Server will return HTTP response with the page contents (or other info)

HTTP Protocol (2)

Commands used in the request



HTTP Protocol (3)

Codes returned with the response

	Code	Meaning	Examples
	1xx	Information	100 = server agrees to handle client's request
Yes! →	2xx	Success	200 = request succeeded; 204 = no content
			present
	Зхх	Redirection	301 = page moved; 304 = cached page still valid
	4xx	Client error	403 = forbidden page; 404 = page not found
	5xx	Server error	500 = internal server error; 503 = try again later

Representational State Transfer (REST)

- Using HTTP for general network services
- An ideal for design of HTTP-based APIs
 - Called RESTful APIs
- 5 Core Tenants:
 - (1) Uniform Interface and (2) Client/Server
 - (3) Stateless (no state on server)
 - (4) Cachable (individual urls can be cached)
 - (5) Layered (no visibility under REST hood

Representational State Transfer (REST)

- RESTful Interfaces use HTTP to provide a variety of other media (e.g., JSON)
 - For example, GET will always be *safe* and change nothing

HTTP methods							
Uniform Resource Locator (URL)	GET	PUT	POST	DELETE			
Collection, such as http://api.example.com/reso urces/	List the URIs and perhaps other details of the collection's members.	Replace the entire collection with another collection.	Create a new entry in the collection. The new entry's URI is assigned automatically and is usually returned by the operation. ^[17]	Delete the entire collection.			
Element, such as http://api.example.com/reso urces/item17	Retrieve a representation of the addressed member of the collection, expressed in an appropriate Internet media type.	Replace the addressed member of the collection, or if it does not exist, create it.	Not generally used. Treat the addressed member as a collection in its own right and create a new entry within it. ^[17]	Delete the addressed member of the collection.			

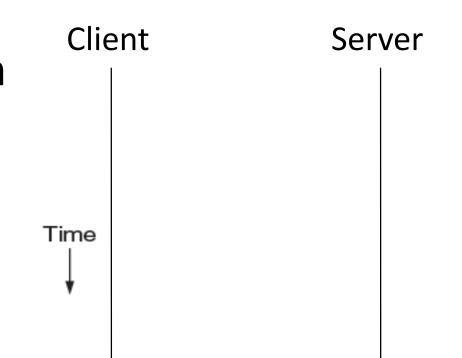
HTTP Performance

PLT (Page Load Time)

- PLT was the key measure of web performance
 - From click until user sees page
 - Small increases in PLT decrease sales
- PLT depends on many factors
 - Structure of page/content
 - HTTP (and TCP!) protocol
 - Network RTT and bandwidth

Early Performance

- HTTP/1.0 used one TCP connection to fetch one web resource
 - Made HTTP very easy to build
 - But gave fairly poor PLT ...

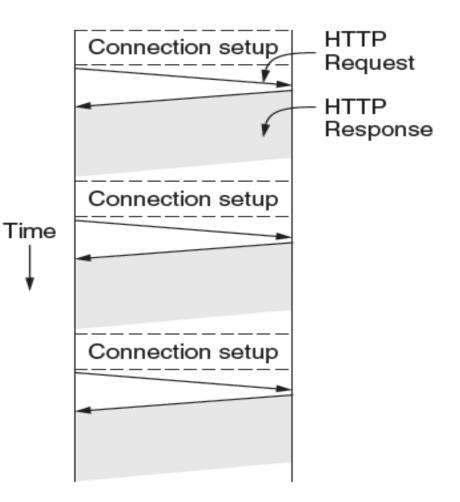


Remember: DOM Example

```
<!DOCTYPE html>
<html>
<head>
<link rel="stylesheet" href="styles.css">
</head>
<body>
<hl>This is a heading</hl>
This is a paragraph.
</body>
</html>
```

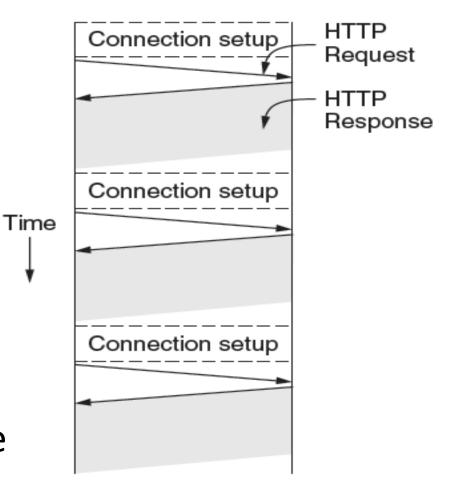
Early Performance (2)

- HTTP/1.0 used one TCP connection to fetch one web resource
 - Made HTTP very easy to build
 - But gave fairly poor PLT...



Early Performance (3)

- Many reasons why PLT is larger than necessary
 - Sequential request/responses, even when to different servers
 - Multiple TCP connection setups to the same server
 - Multiple TCP slow-start phases
- Network is not used effectively
 - Worse with many small resources / page



Ways to Decrease PLT

- 1. Reduce content size for transfer
 - Smaller images, gzip
- 2. Change HTTP to make better use of bandwidth
- 3. Change HTTP to avoid repeat sending of same content
 - Caching, and proxies
- 4. Move content closer to client
 - CDNs [later]

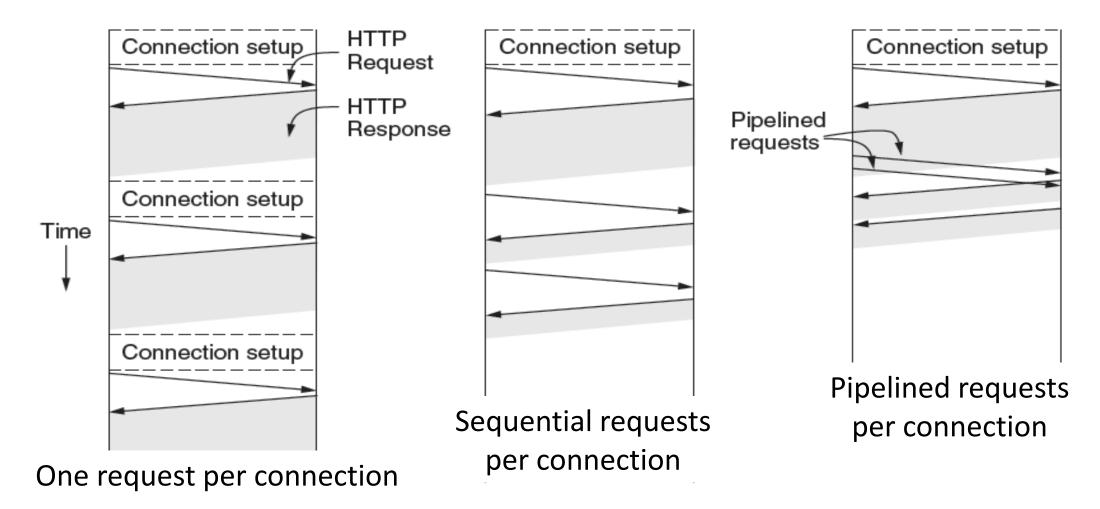
Parallel Connections

- One simple way to reduce PLT
 - Browser runs multiple (8, say) HTTP instances in parallel
 - Server is unchanged; already handled concurrent requests for many clients
- How does this help?
 - Single HTTP wasn't using network much ...
 - So parallel connections aren't slowed much
 - Pulls in completion time of last fetch

Persistent Connections

- Parallel connections compete with each other for network resources
 - 1 parallel client ≈ 8 sequential clients?
 - Exacerbates network bursts, and loss
- Persistent connection alternative
 - Make 1 TCP connection to 1 server
 - Use it for multiple HTTP requests

Persistent Connections (2)



Persistent Connections (3)

- Widely used as part of HTTP/1.1
 - Supports optional pipelining
 - PLT benefits depending on page structure, but easy on network

HTTP Futures

HTTP 1.1

- This was it! Standard protocol until circa 2015.
- HTTP 1.1 everywhere for all web access
- Until our favorite massive web company started noticing some trends....

Continued Growth

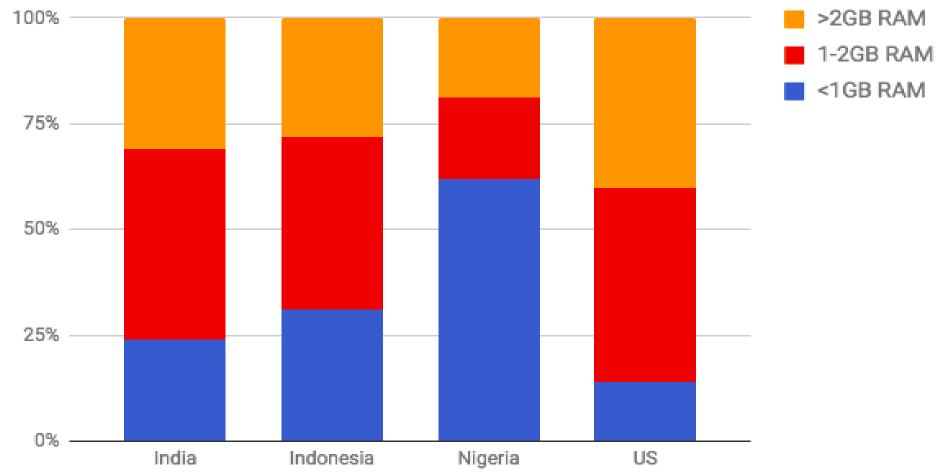
Country	Mobile-Only Internet Users
Egypt	70%
India	59%
South Africa	57%
Indonesia	44%
United States	25%

Thanks to Ben Greenstein @ google for slides



Continued Growth (2)

RAM on Android Devices



Continued Growth (3)



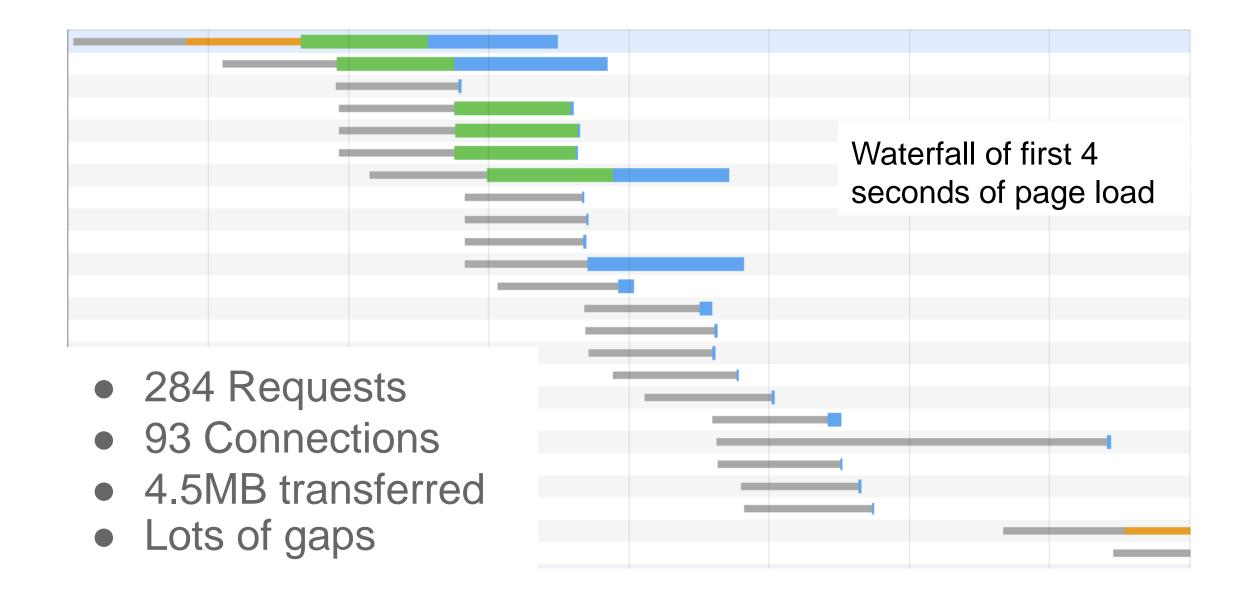
Tecno Y2 512MB RAM, 8GB ROM 1.3GHz dual-core Cortex-A7 2G & 3G only 4" (480x800)



Tecno W3 1GB RAM, 8GB ROM 1.3GHz dual-core Cortex-A7 2G & 3G only 5" (480x854)



Infinix Hot 4 Lite 1GB RAM, 16GB ROM 1.3GHz quad-core Cortex-A7 2G & 3G only 5.5" (720x1280)



Key user moments (PLT is Dumb)



First Contentful Paint (FCP) "is it happening?"

First Meaningful Paint (FMP) "is it useful?"

Time to Interactive (TTI) "is it usable?"


HTTP Changes

HTTP/1.0: TCP connection per request

HTTP/1.1: Persistence and pipelining

HTTP2/SPDY: Targeted performance specifically

- All happens below HTTP layer
- Prioritized stream multiplexing
- Header compression
- Server push
- Started as SPDY, standardized as HTTP/2 in 2015 after every possible bikeshed deep discussion



HTTP 2 Optimizations

Prioritized Stream Multiplexing

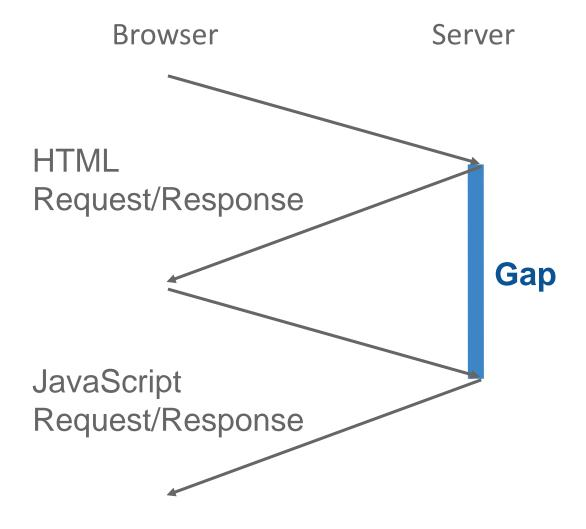
- HTTP 1.0: Each HTTP connection has own TCP
- HTTP 1.1: Share one TCP connection to save setup
- HTTP 2.0: Allow multiple *concurrent* HTTP connections in a single TCP flow to avoid head-of-line blocking

Header Compression

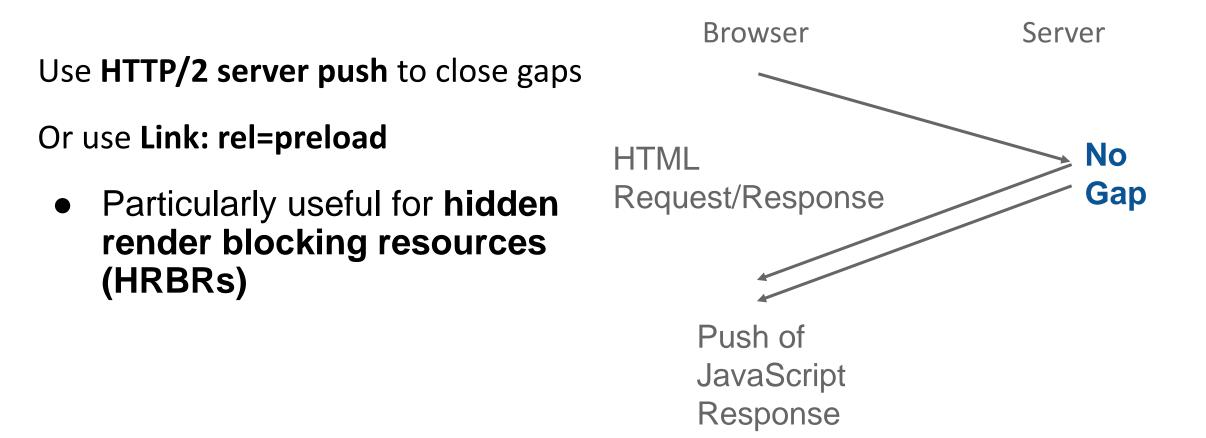
- HTTP Headers very wordy; Designed to be human readable
- This was dumb. Lets compress them (usually gzip).

Server Push: example resource loading gap

- Browser requests and receives HTML, encounters <script src="...">
- Similarly, JavaScript might src a dependent JavaScript file



Server Push: example resource loading gap

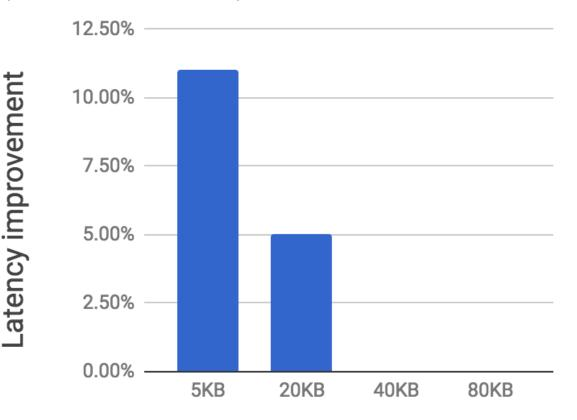


Simple server push lab experiment

Result: No benefit when HTML size > BD Product

Why? No gap even without push.

Opportunity only on high BDP networks, e.g., LTE and Cable Latency improvement vs. HTML Size (3G, BDP = 35KB)



HTML Size

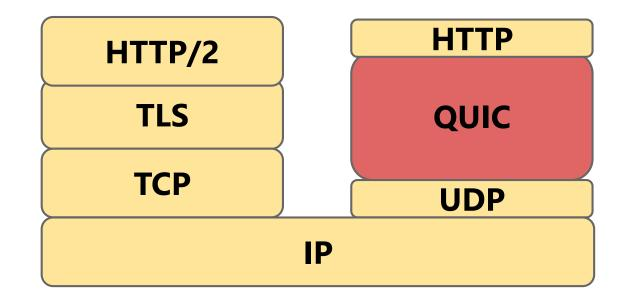
QUIC/HTTP 3.0

Goal: make HTTPS transport even faster!

Deployed at Google starting **2014**

IETF working group formed in 2016

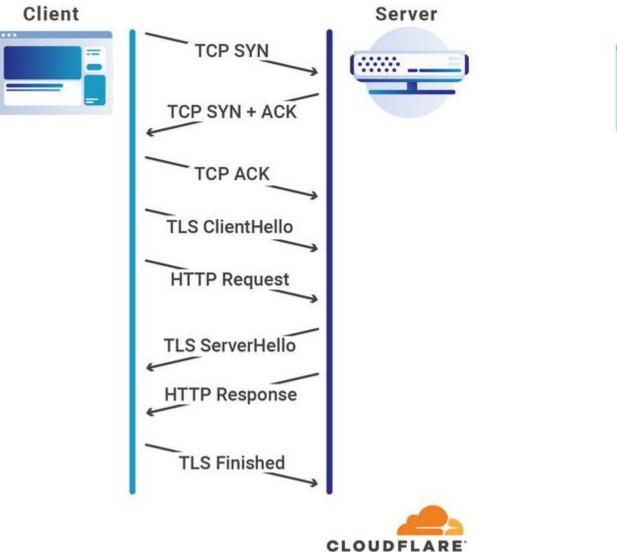
Standardized as HTTP 3.0 in October 2018



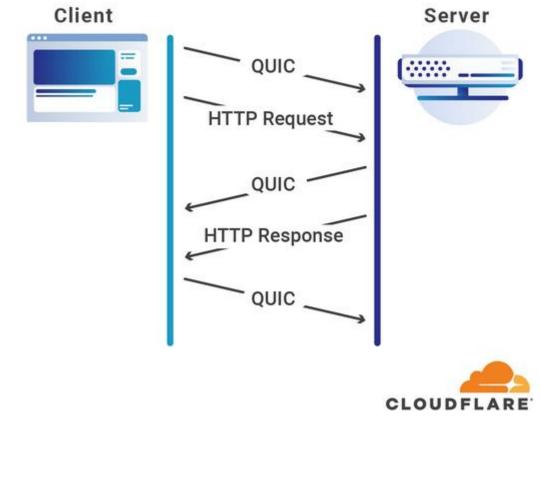
QUIC/HTTP 3.0 Innovations (1)

- Speed up connection establishment
 - Include TLS/Encryption in setup (TLS 1.3)
 - Similarly pack HTTP content into setup

HTTP Request over TCP+TLS (with 0-RTT)



HTTP Request over QUIC (with 0-RTT)



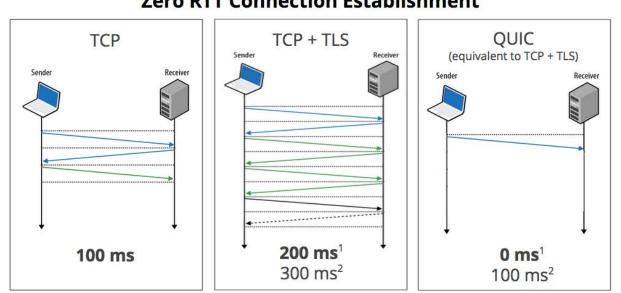
QUIC/HTTP 3.0 Innovations (2)

• Remove TCP/Switch to UDP

- Error correction: Groups of packets contain a FEC packet which can be used to recreate lost packet.
- Congestion control: Move congestion control to user space with pluggable implementations
- BBR Implementation: all packets carry new sequence numbers, allows for precise roundtriptime calculation.
- Per-packet encryption (rather than flow)

QUIC/HTTP 3.0 Innovations (3)

 Support mobility through 64-bit stream IDs • This means you can change IP address or ports but still keep your connection alive

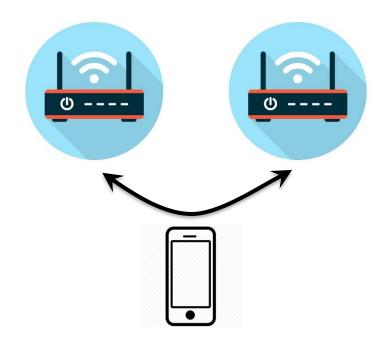


Zero RTT Connection Establishment

1. Repeat connection 2. Never talked to server before

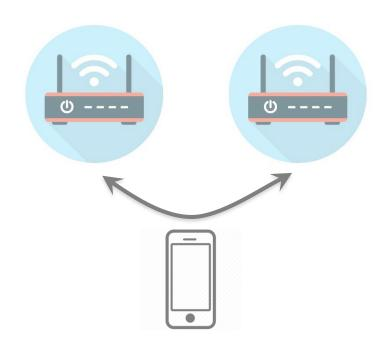
QUIC/HTTP 3.0: Problem of Mobility

• What happens to IP addresses and HTTP sessions when a user moves between wifi APs?

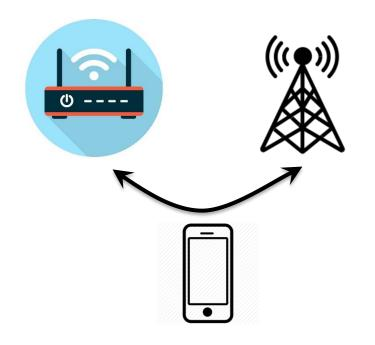


QUIC/HTTP 3.0: Problem of Mobility

• What happens to IP addresses and HTTP sessions when a user moves between wifi APs?



 What happens to IP addresses and HTTP sessions when a user moves between cellular and wifi?



IP Mobility

- Hard problem: IP addresses are supposed to identify nodes in the network but change as nodes move around.
- Proposed solutions:
 - IP Anchor: Place a server at an IP and tunnel traffic to user.
 - DNS Anchor: Have DNS server which rapidly updates as user moves between IP addresses
 - All try to keep some global state constant: IP or DNS Name

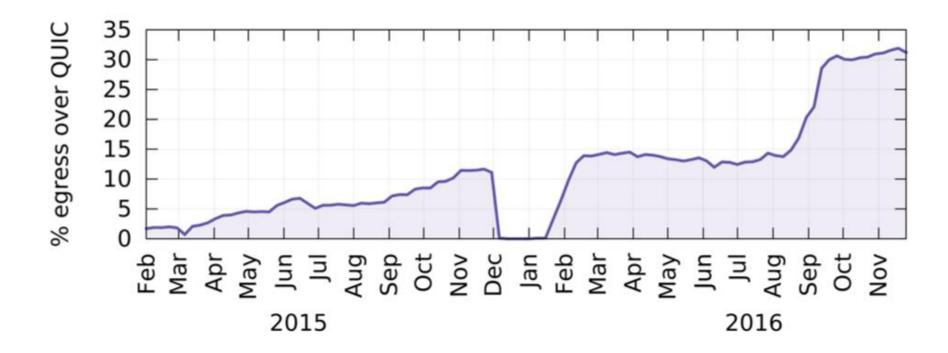


QUIC summary

Makes HTTPS faster, particularly in the tail

35% of Google's egress traffic (7% of the Internet)

Deploying at Google was 3+ years of hard work



Going Farther

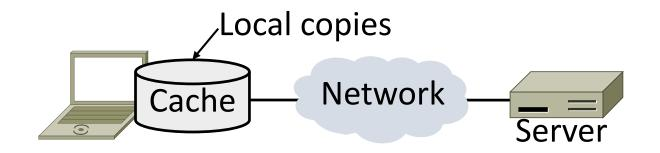
- Flywheel **proxy** service
 - **Compresses HTTP pages** by 60%.
 - Transcodes to WebP, WebM, Brotli Uses HTTP/2 and QUIC
- Render the page on the server
 - 50% speedup, >90% compression
 - Trades fidelity loss for speed, so we do this only on very slow networks



Web Caching/CDNs

Web Caching

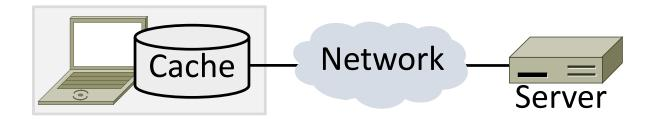
- Users often revisit web pages
 - Big win from reusing local copy!
 - This is caching



- Key question:
 - When is it OK to reuse local copy?


Web Caching (2)

- Locally determine copy is still valid
 - Based on expiry information such as "Expires" header from server
 - Or use a heuristic to guess (cacheable, freshly valid, not modified recently)
 - Content is then available right away



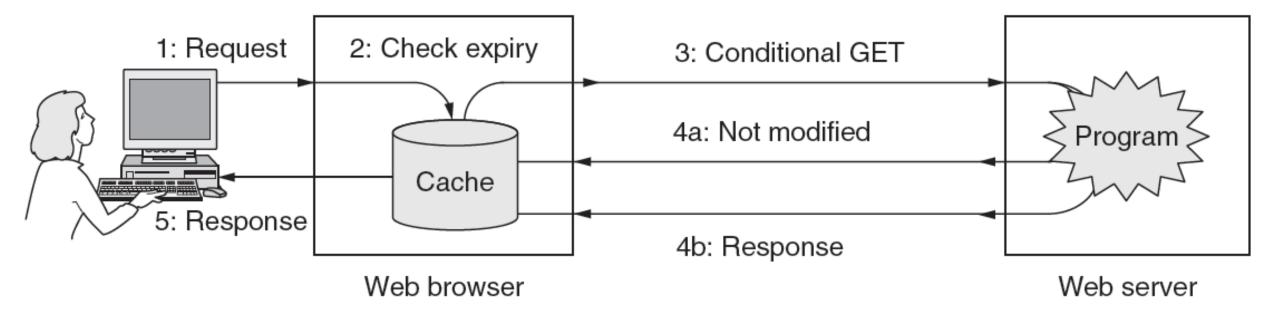
Web Caching (3)

- Revalidate copy with remote server
 - Based on timestamp of copy such as "Last-Modified" header from server
 - Or based on content of copy such as "Etag" server header
 - Content is available after 1 RTT



Web Caching (4)

• Putting the pieces together:

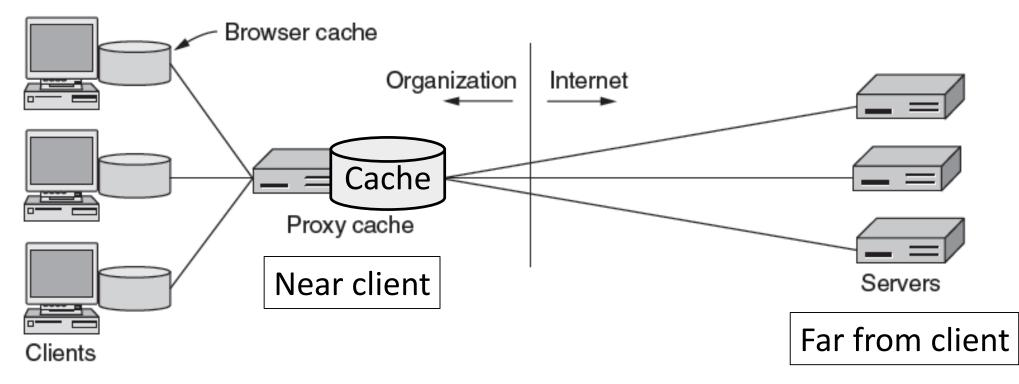


Web Proxies

- Place intermediary between pool of clients and external web servers
 - Benefits for clients include caching and security checking
 - Organizational access policies too!
- Proxy caching
 - Clients benefit from larger, shared cache
 - Benefits limited by secure / dynamic content, as well as "long tail"

Web Proxies (2)

• Clients contact proxy; proxy contacts server

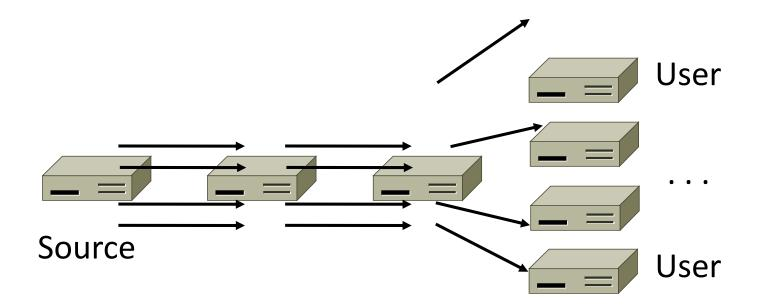


Content Delivery Networks

- As the web took off in the 90s, traffic volumes grew and grew. This:
 - 1. Concentrated load on popular servers
 - 2. Led to congested networks and need to provision more bandwidth
 - 3. Gave a poor user experience
- Idea:
 - Place popular content near clients
 - Helps with all three issues above

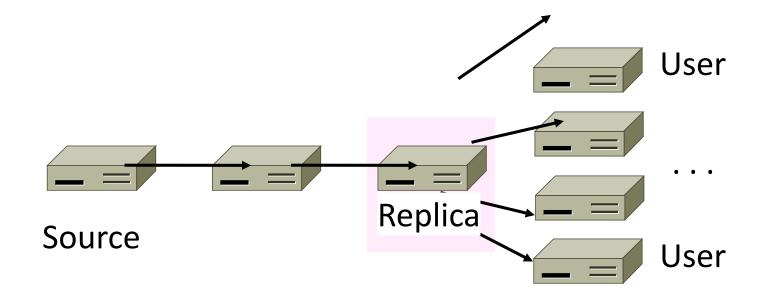
Before CDNs

Sending content from the source to 4 users takes 4 x
 3 = 12 "network hops" in the example





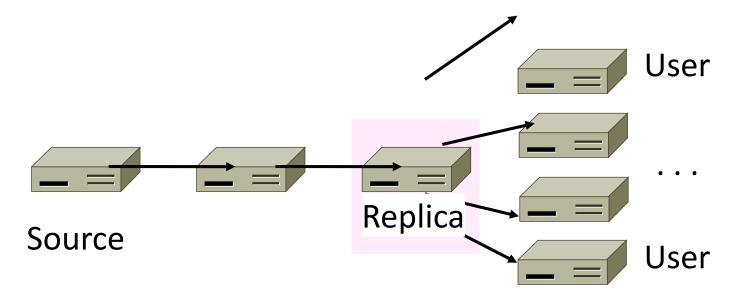
 Sending content via replicas takes only 4 + 2 = 6 "network hops"



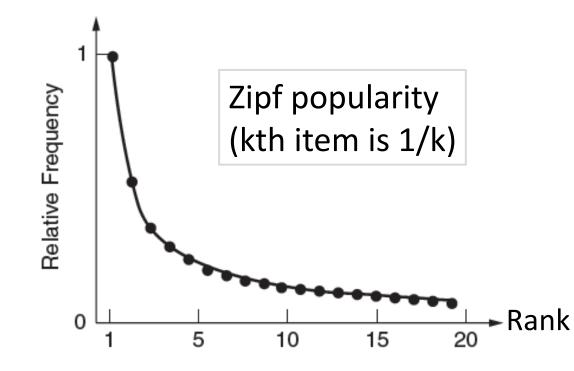
After CDNs (2)

• Benefits assuming popular content:

- Reduces server, network load
- Improves user experience



Popularity of Content Zipf's Law: few popular items, many unpopular ones; both matter



George Zipf (1902-1950)



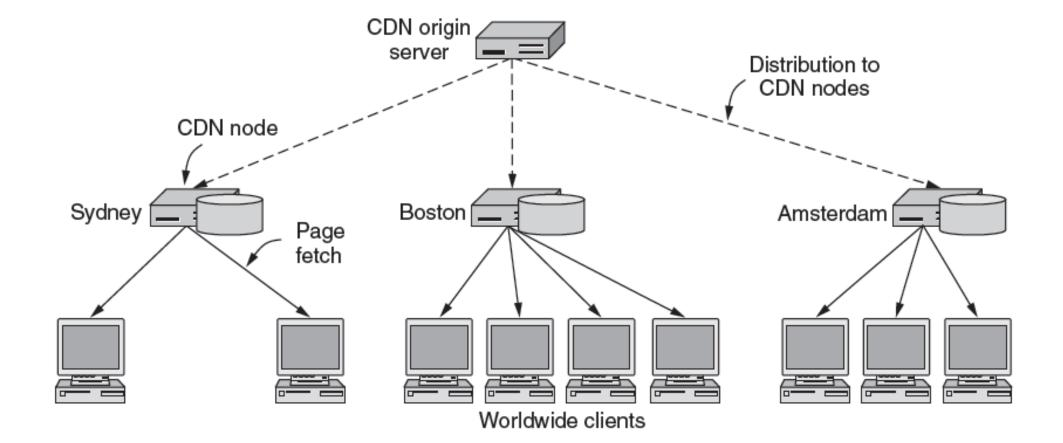
Source: Wikipedia

How to place content near clients?

How to place content near clients?

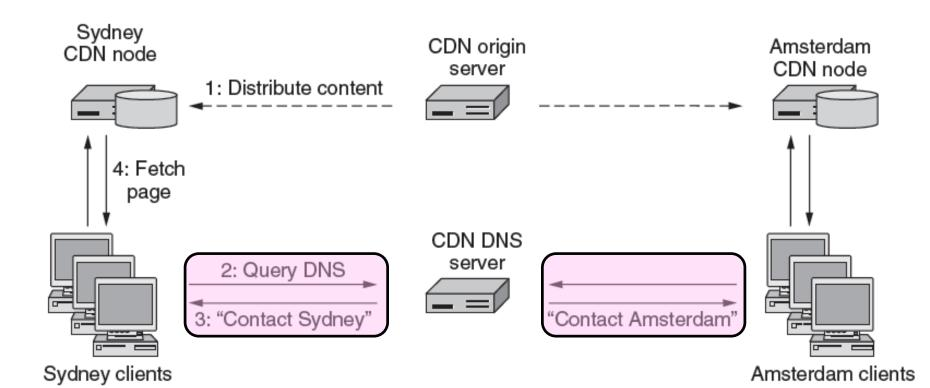
- Use browser and proxy caches
 - Helps, but limited to one client or clients in one organization
- Want to place replicas across the Internet for use by all nearby clients
 - Done by clever use of DNS

Content Delivery Network



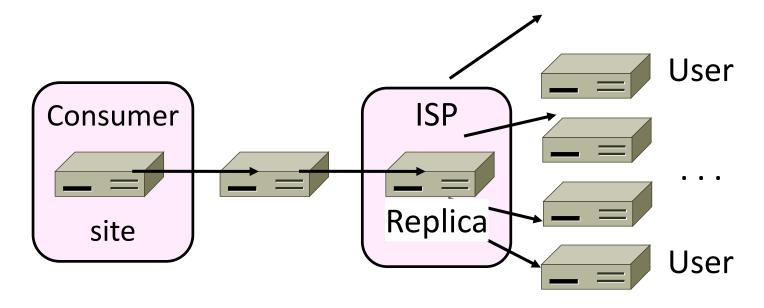
Content Delivery Network (2)

- DNS gives different answers to clients
 - Tell each client the nearest replica (map client IP)



Business Model

- Clever model pioneered by Akamai
 - Placing site replica at an ISP is win-win
 - Improves site experience and reduces ISP bandwidth usage



CDNs - Issues

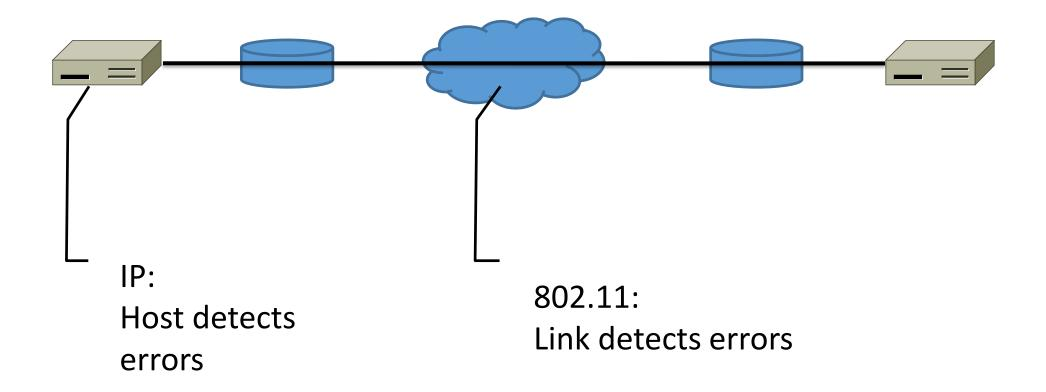
- Security
 - What about private information?
 - How to cache/forward encrypted content?
 - Basically can't! Big players just share/ship keys.
- Net neutrality
 - I.org, FreeBasics -> Basically CDNs
 - But for reasons of price, not efficiency
 - Who decides who gets to place CDNs?

End-to-End principle

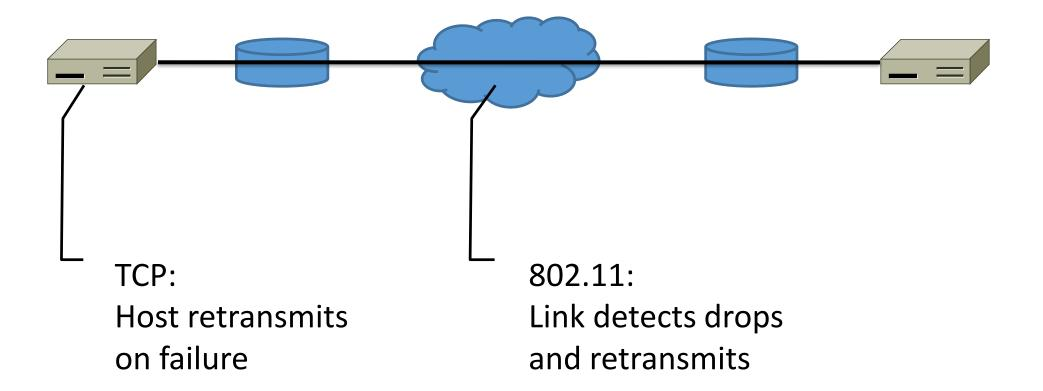
End-to-end Principle

- Broad networking principle
 - French CYCLADES network (after ARPA) first to implement
- Idea: The network cannot be trusted. Do it yourself.
 - "Reliability and raw error rates are secondary. The network must be built with the expectation of heavy damage anyway. Powerful error removal methods exist."

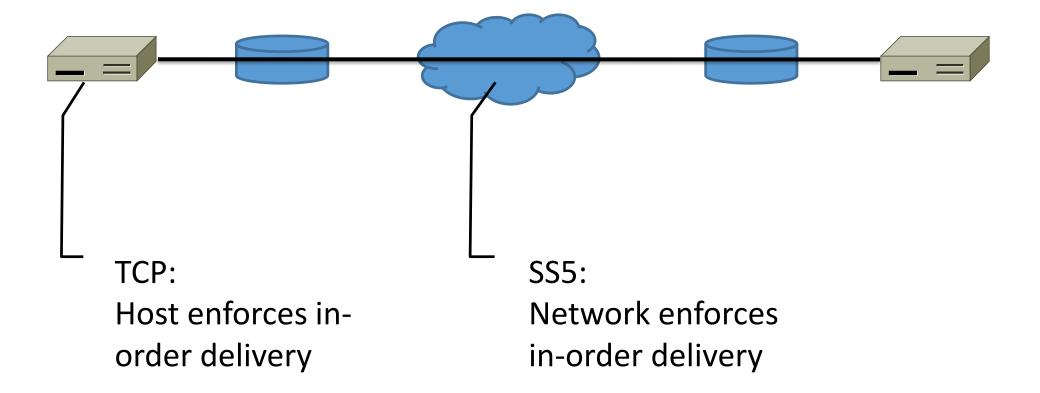
E2E Example: Error-correcting codes



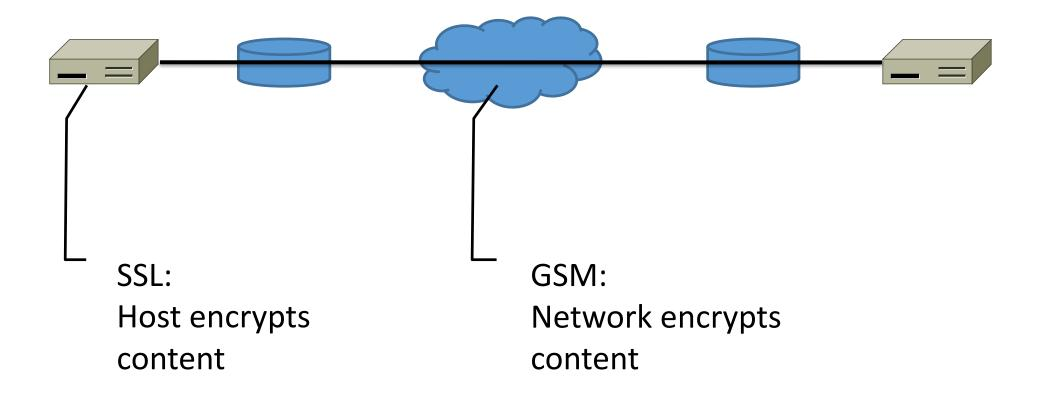
E2E Example: ARQ



E2E Example: In-order delivery



E2E Example: Security



End-to-End

• What are the limitations of the End-to-End principle?