# CSE 473: Artificial Intelligence Autumn 2011

**Hidden Markov Models** 

Luke Zettlemoyer

Many slides over the course adapted from either Dan Klein, Stuart Russell or Andrew Moore

#### **Outline**

- Probability review
  - Random Variables and Events
  - Joint / Marginal / Conditional Distributions
  - Product Rule, Chain Rule, Bayes' Rule
  - Probabilistic Inference

- Probabilistic sequence models (and inference)
  - Markov Chains
  - Hidden Markov Models
  - Particle Filters

# **Probability Review**

- Probability
  - Random Variables
  - Joint and Marginal Distributions
  - Conditional Distribution
  - Product Rule, Chain Rule, Bayes' Rule
  - Inference
- You'll need all this stuff A LOT for the next few weeks, so make sure you go over it now!

### Inference in Ghostbusters

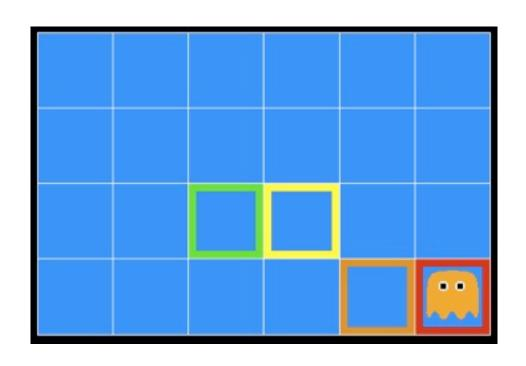
- A ghost is in the grid somewhere
- Sensor readings tell how close a square is to the ghost

On the ghost: red

1 or 2 away: orange

3 or 4 away: yellow

■ 5+ away: green



Sensors are noisy, but we know P(Color | Distance)

P(red   3)	P(orange   3)	P(yellow   3)	P(green   3)
0.05	0.15	0.5	0.3

### Joint Distributions

• A *joint distribution* over a set of random variables:  $X_1, X_2, ..., X_n$  specifies a real number for each assignment (or *outcome*):

$$P(X_1 = x_1, X_2 = x_2, \dots X_n = x_n)$$
  
 $P(x_1, x_2, \dots x_n)$ 

P(T, W)

- Size of distribution if n variables with domain sizes d?
- Must obey:

$$P(x_1, x_2, \dots x_n) \geq 0$$

$$\sum_{(x_1, x_2, \dots x_n)} P(x_1, x_2, \dots x_n) = 1$$

Т	W	Р
hot	sun	0.4
hot	rain	0.1
cold	sun	0.2
cold	rain	0.3

- A probabilistic model is a joint distribution over variables of interest
- For all but the smallest distributions, impractical to write out

#### **Events**

An outcome is a joint assignment for all the variables

$$(x_1,x_2,\ldots x_n)$$

An event is a set E of outcomes

$$P(E) = \sum_{(x_1...x_n)\in E} P(x_1...x_n)$$

- From a joint distribution, we can calculate the probability of any event
  - Probability that it's hot AND sunny?
  - Probability that it's hot?
  - Probability that it's hot OR sunny?

Т	W	Р
hot	sun	0.4
hot	rain	0.1
cold	sun	0.2
cold	rain	0.3

# Marginal Distributions

- Marginal distributions are sub-tables which eliminate variables
- Marginalization (summing out): Combine collapsed rows by adding

$$P(X_1 = x_1) = \sum_{x_2} P(X_1 = x_1, X_2 = x_2)$$

P(T,W)

Т	W	Р
hot	sun	0.4
hot	rain	0.1
cold	sun	0.2
cold	rain	0.3

$$P(t) = \sum_{w} P(t, w)$$

$$P(w) = \sum_{t} P(t, w)$$

D	/	7	7
	l	1	)

Τ	Р
hot	0.5
cold	0.5

P(W)

W	Р
sun	0.6
rain	0.4

#### **Conditional Distributions**

 Conditional distributions are probability distributions over some variables given fixed values of others

**Conditional Distributions** 

P(W|T = hot)  $W \qquad P$   $sun \qquad 0.8$   $rain \qquad 0.2$  P(W|T = cold)

W	Р
sun	0.4
rain	0.6

Joint Distribution

Т	W	Р
hot	sun	0.4
hot	rain	0.1
cold	sun	0.2
cold	rain	0.3

$$P(x_1|x_2) = \frac{P(x_1, x_2)}{P(x_2)}$$

### Probabilistic Inference

- Probabilistic inference: compute a desired probability from other known probabilities (e.g. conditional from joint)
- We generally compute conditional probabilities
  - P(on time | no reported accidents) = 0.90
  - These represent the agent's beliefs given the evidence
- Probabilities change with new evidence:
  - P(on time | no accidents, 5 a.m.) = 0.95
  - P(on time | no accidents, 5 a.m., raining) = 0.80
  - Observing new evidence causes beliefs to be updated

# Inference by Enumeration

P(sun)?

P(sun | winter)?

P(sun | winter, warm)?

S	Т	W	Р
summer	hot	sun	0.30
summer	hot	rain	0.05
summer	cold	sun	0.10
summer	cold	rain	0.05
winter	hot	sun	0.10
winter	hot	rain	0.05
winter	cold	sun	0.15
winter	cold	rain	0.20

# Inference by Enumeration

#### General case:

- Evidence variables:  $E_1 \dots E_k = e_1 \dots e_k$  Query\* variable: Q Hidden variables:  $H_1 \dots H_r$
- We want:  $P(Q|e_1 \dots e_k)$
- First, select the entries consistent with the evidence
- Second, sum out H to get joint of Query and evidence:

$$P(Q, e_1 \dots e_k) = \sum_{h_1 \dots h_r} \underbrace{P(Q, h_1 \dots h_r, e_1 \dots e_k)}_{X_1, X_2, \dots X_n}$$

- Finally, normalize the remaining entries to conditionalize
- Obvious problems:
  - Worst-case time complexity O(d<sup>n</sup>)
  - Space complexity O(d<sup>n</sup>) to store the joint distribution

#### The Product Rule

Sometimes have conditional distributions but want the joint

$$P(x|y) = \frac{P(x,y)}{P(y)} \qquad \qquad P(x,y) = P(x|y)P(y)$$

Example:

P(D,W)

D	1	T.Z.	1
P	ĺ	W	)

R	Р
sun	8.0
rain	0.2

D	W	Р
wet	sun	0.1
dry	sun	0.9
wet	rain	0.7
dry	rain	0.3



D	W	Р
wet	sun	0.08
dry	sun	0.72
wet	rain	0.14
dry	rain	0.06

#### The Chain Rule

 More generally, can always write any joint distribution as an incremental product of conditional distributions

$$P(x_1, x_2, x_3) = P(x_1)P(x_2|x_1)P(x_3|x_1, x_2)$$
$$P(x_1, x_2, \dots x_n) = \prod_i P(x_i|x_1 \dots x_{i-1})$$

Why is this always true?

# Bayes' Rule


Two ways to factor a joint distribution over two variables:

$$P(x,y) = P(x|y)P(y) = P(y|x)P(x)$$

That's my rule!

Dividing, we get:

$$P(x|y) = \frac{P(y|x)}{P(y)}P(x)$$




- Why is this at all helpful?
  - Lets us build one conditional from its reverse
  - Often one conditional is tricky but the other one is simple
  - Foundation of many systems we'll see later (e.g. ASR, MT)
- In the running for most important AI equation!

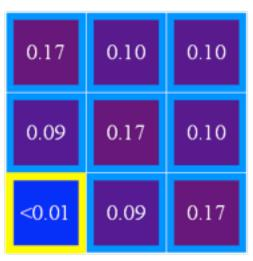
# Ghostbusters, Revisited

- Let's say we have two distributions:
  - Prior distribution over ghost location: P(G)
    - Let's say this is uniform
  - Sensor reading model: P(R | G)
    - Given: we know what our sensors do
    - R = reading color measured at (1,1)
    - E.g. P(R = yellow | G=(1,1)) = 0.1



$$P(g|r) \propto P(r|g)P(g)$$





# Markov Models (Markov Chains)

#### A Markov model is:

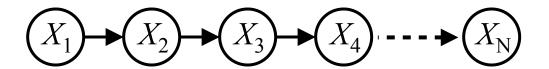
- a MDP with no actions (and no rewards)
- a chain-structured Bayesian Network (BN)

$$X_1$$
  $X_2$   $X_3$   $X_4$   $X_4$ 

- A Markov model includes:
  - Random variables X<sub>t</sub> for all time steps t (the state)
  - Parameters: called transition probabilities or dynamics, specify how the state evolves over time (also, initial probs)

$$P(X_1)$$
 and  $P(X_t|X_{t-1})$ 

# Markov Models (Markov Chains)



- A Markov model defines
  - a joint probability distribution:

$$P(X_1, \dots, X_n) = P(X_1) \prod_{t=2}^{N} P(X_t | X_{t-1})$$

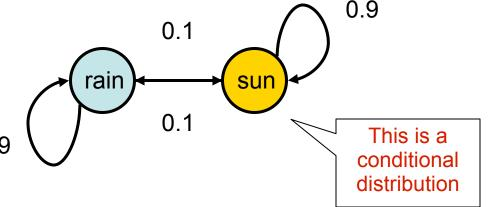
- One common inference problem:
  - Compute marginals  $P(X_t)$  for all time steps t

# Example: Markov Chain

#### Weather:

States: X = {rain, sun}

Transitions:



- Initial distribution: 1.0 sun
- What's the probability distribution after one step?

$$P(X_2 = \text{sun}) = P(X_2 = \text{sun}|X_1 = \text{sun})P(X_1 = \text{sun}) + P(X_2 = \text{sun}|X_1 = \text{rain})P(X_1 = \text{rain})$$

$$0.9 \cdot 1.0 + 0.1 \cdot 0.0 = 0.9$$

#### Markov Chain Inference

- Question: probability of being in state x at time t?
- Slow answer:
  - Enumerate all sequences of length t which end in s
  - Add up their probabilities

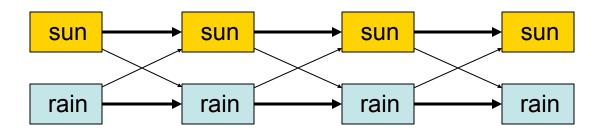
$$P(X_t = sun) = \sum_{x_1...x_{t-1}} P(x_1, ... x_{t-1}, sun)$$

$$P(X_1 = sun)P(X_2 = sun|X_1 = sun)P(X_3 = sun|X_2 = sun)P(X_4 = sun|X_3 = sun)$$
  
 $P(X_1 = sun)P(X_2 = rain|X_1 = sun)P(X_3 = sun|X_2 = rain)P(X_4 = sun|X_3 = sun)$ 

:

# Mini-Forward Algorithm

- Question: What's P(X) on some day t?
  - We don't need to enumerate every sequence!



$$P(x_t) = \sum_{x_{t-1}} P(x_t|x_{t-1})P(x_{t-1})$$

$$P(x_1) = known$$

# Example

From initial observation of sun

$$\left\langle \begin{array}{c} 1.0 \\ 0.0 \end{array} \right\rangle \quad \left\langle \begin{array}{c} 0.9 \\ 0.1 \end{array} \right\rangle \quad \left\langle \begin{array}{c} 0.82 \\ 0.18 \end{array} \right\rangle \qquad \left\langle \begin{array}{c} 0.5 \\ 0.5 \end{array} \right\rangle$$

$$P(X_1) \qquad P(X_2) \qquad P(X_3) \qquad P(X_\infty)$$

From initial observation of rain

$$\left\langle \begin{array}{c} 0.0 \\ 1.0 \end{array} \right\rangle \quad \left\langle \begin{array}{c} 0.1 \\ 0.9 \end{array} \right\rangle \quad \left\langle \begin{array}{c} 0.18 \\ 0.82 \end{array} \right\rangle \qquad \left\langle \begin{array}{c} 0.5 \\ 0.5 \end{array} \right\rangle$$

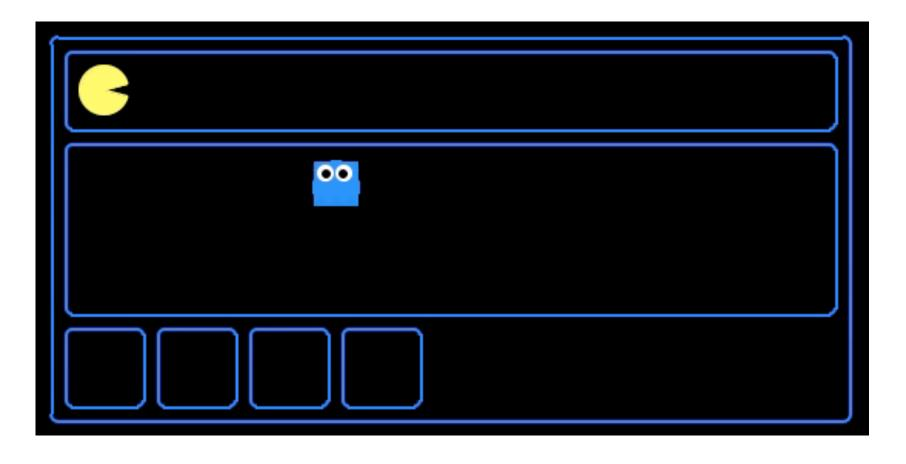
$$P(X_1) \qquad P(X_2) \qquad P(X_3) \qquad P(X_\infty)$$

# Stationary Distributions

- If we simulate the chain long enough:
  - What happens?
  - Uncertainty accumulates
  - Eventually, we have no idea what the state is!
- Stationary distributions:
  - For most chains, the distribution we end up in is independent of the initial distribution
  - Called the stationary distribution of the chain
  - Usually, can only predict a short time out

#### Pac-man Markov Chain

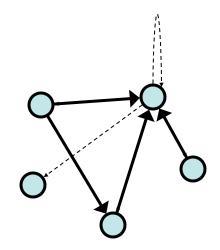
Pac-man knows the ghost's initial position, but gets no observations!



# Web Link Analysis

#### PageRank over a web graph

- Each web page is a state
- Initial distribution: uniform over pages
- Transitions:
  - With prob. c, uniform jump to a random page (dotted lines, not all shown)
  - With prob. 1-c, follow a random outlink (solid lines)

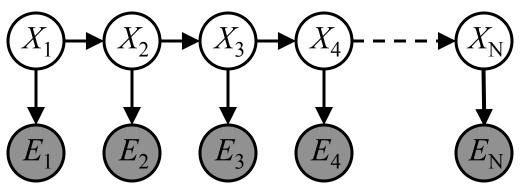


#### Stationary distribution

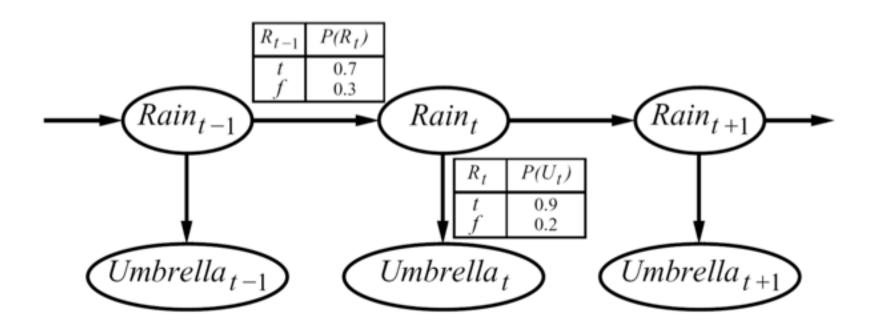
- Will spend more time on highly reachable pages
- E.g. many ways to get to the Acrobat Reader download page
- Somewhat robust to link spam
- Google 1.0 returned the set of pages containing all your keywords in decreasing rank, now all search engines use link analysis along with many other factors (rank actually getting less important over time)

#### Hidden Markov Models

- Markov chains not so useful for most agents
  - Eventually you don't know anything anymore
  - Need observations to update your beliefs
- Hidden Markov models (HMMs)
  - Underlying Markov chain over states S
  - You observe outputs (effects) at each time step
  - POMDPs without actions (or rewards).
  - As a Bayes' net:



# Example



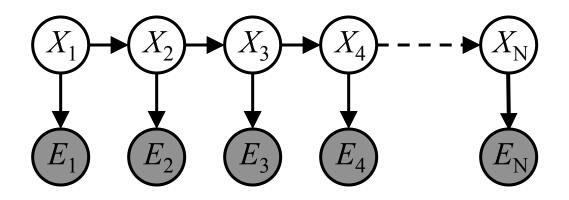
#### An HMM is defined by:

• Initial distribution:  $P(X_1)$ 

■ Transitions:  $P(X_t|X_{t-1})$ 

• Emissions: P(E|X)

#### Hidden Markov Models



Defines a joint probability distribution:

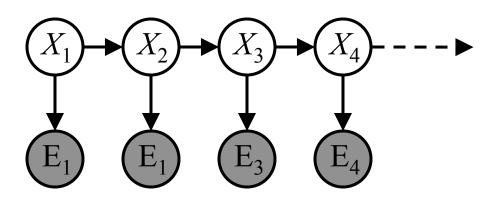
$$P(X_1, \dots, X_n, E_1, \dots, E_n) =$$

$$P(X_{1:n}, E_{1:n}) =$$

$$P(X_1)P(E_1|X_1) \prod_{t=2}^{N} P(X_t|X_{t-1})P(E_t|X_t)$$

#### **Ghostbusters HMM**

- $P(X_1)$  = uniform
- P(X'|X) = usually move clockwise, but sometimes move in a random direction or stay in place
- P(E|X) = same sensor model as before:
   red means close, green means far away.



1/9	1/9	1/9
1/9	1/9	1/9
1/9	1/9	1/9

$$P(X_1)$$

1/6	1/6	1/2
0	1/6	0
0	0	0

$$P(X'|X=<1,2>)$$

# **HMM Computations**

- Given
  - joint  $P(X_{1:n}, E_{1:n})$
  - evidence  $E_{1:n} = e_{1:n}$
- Inference problems include:
  - Filtering, find  $P(X_t|e_{1:t})$  for all t
  - Smoothing, find  $P(X_t|e_{1:n})$  for all t
  - Most probable explanation, find

$$x_{1:n} = \operatorname{argmax}_{x_{1:n}} P(x_{1:n} | e_{1:n})$$

# Real HMM Examples

#### Speech recognition HMMs:

- Observations are acoustic signals (continuous valued)
- States are specific positions in specific words (so, tens of thousands)

#### Machine translation HMMs:

- Observations are words (tens of thousands)
- States are translation options

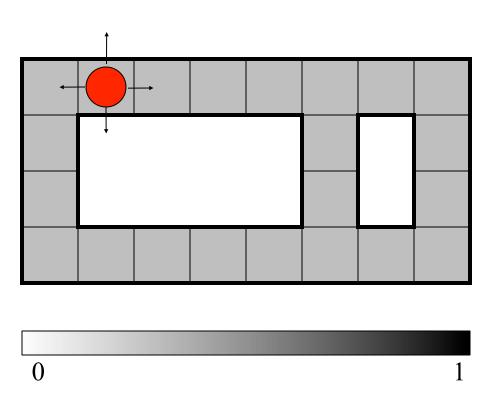
#### Robot tracking:

- Observations are range readings (continuous)
- States are positions on a map (continuous)

# Filtering / Monitoring

- Filtering, or monitoring, is the task of tracking the distribution B(X) (the belief state) over time
- We start with B(X) in an initial setting, usually uniform
- As time passes, or we get observations, we update B(X)
- The Kalman filter was invented in the 60's and first implemented as a method of trajectory estimation for the Apollo program

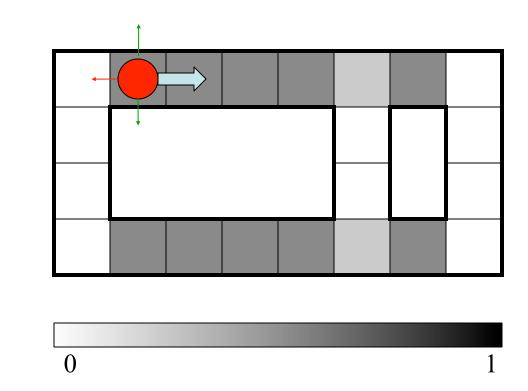
Example from Michael Pfeiffer



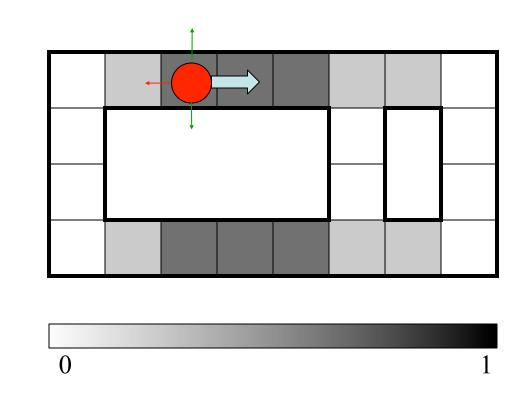
t=0

Prob

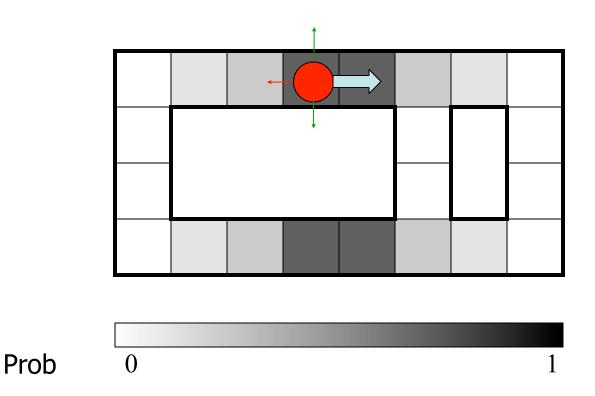
Sensor model: never more than 1 mistake Motion model: may not execute action with small prob.

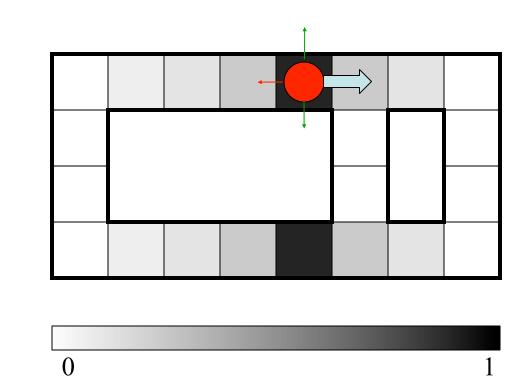


Prob



Prob

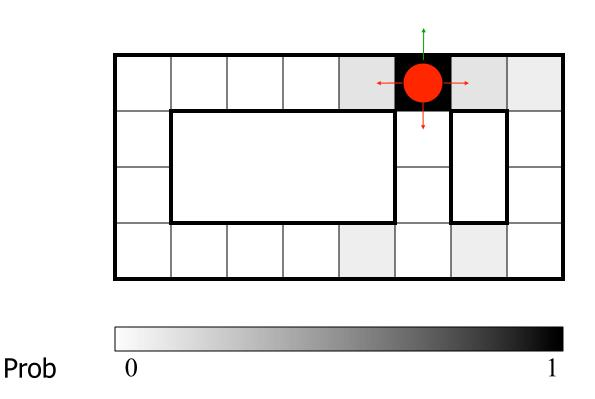




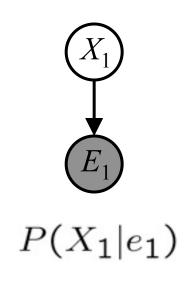
Prob

t=4

#### **Example: Robot Localization**



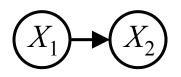
#### Inference Recap: Simple Cases



$$P(x_1|e_1) = P(x_1, e_1)/P(e_1)$$

$$\propto_{X_1} P(x_1, e_1)$$

$$= P(x_1)P(e_1|x_1)$$

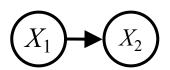


$$P(X_2)$$

$$P(x_2) = \sum_{x_1} P(x_1, x_2)$$
  
=  $\sum_{x_1} P(x_1) P(x_2 | x_1)$ 

#### Online Belief Updates

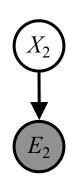
- Every time step, we start with current P(X | evidence)
- We update for time:



$$P(x_t|e_{1:t-1}) = \sum_{x_{t-1}} P(x_{t-1}|e_{1:t-1}) \cdot P(x_t|x_{t-1})$$

We update for evidence:

$$P(x_t|e_{1:t}) \propto_X P(x_t|e_{1:t-1}) \cdot P(e_t|x_t)$$

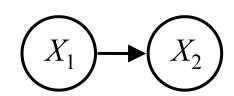


#### Passage of Time

Assume we have current belief P(X | evidence to date)

$$B(X_t) = P(X_t|e_{1:t})$$

Then, after one time step passes:



$$P(X_{t+1}|e_{1:t}) = \sum_{x_t} P(X_{t+1}|x_t) P(x_t|e_{1:t})$$

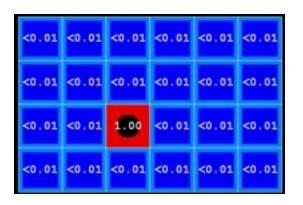
Or, compactly:

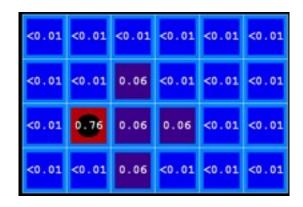
$$B'(X') = \sum_{x} P(X'|x)B(x)$$

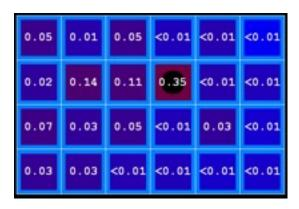
- Basic idea: beliefs get "pushed" through the transitions
  - With the "B" notation, we have to be careful about what time step t the belief is about, and what evidence it includes

## Example: Passage of Time

As time passes, uncertainty "accumulates"







$$T = 1$$

$$T = 2$$

$$T = 5$$

$$B'(X') = \sum_{x} P(X'|x)B(x)$$

Transition model: ghosts usually go clockwise

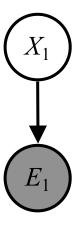
#### Observation

Assume we have current belief P(X | previous evidence):

$$B'(X_{t+1}) = P(X_{t+1}|e_{1:t})$$

Then:

$$P(X_{t+1}|e_{1:t+1}) \propto P(e_{t+1}|X_{t+1})P(X_{t+1}|e_{1:t})$$



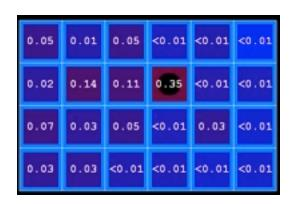
Or:

$$B(X_{t+1}) \propto P(e|X)B'(X_{t+1})$$

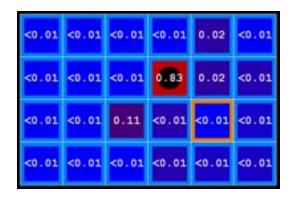
- Basic idea: beliefs reweighted by likelihood of evidence
- Unlike passage of time, we have to renormalize

#### **Example: Observation**

 As we get observations, beliefs get reweighted, uncertainty "decreases"



Before observation



After observation

$$B(X) \propto P(e|X)B'(X)$$

#### The Forward Algorithm

- We to know:  $B_t(X) = P(X_t|e_{1:t})$
- We can derive the following updates

$$P(x_{t}|e_{1:t}) \propto_{X} P(x_{t}, e_{1:t})$$

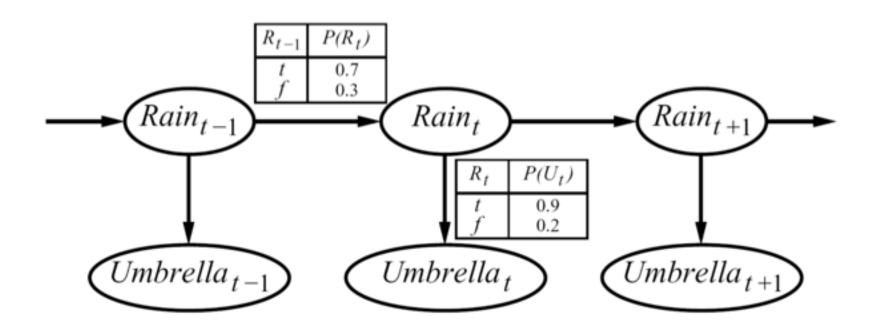
$$= \sum_{x_{t-1}} P(x_{t-1}, x_{t}, e_{1:t})$$

$$= \sum_{x_{t-1}} P(x_{t-1}, e_{1:t-1}) P(x_{t}|x_{t-1}) P(e_{t}|x_{t})$$

$$= P(e_{t}|x_{t}) \sum_{x_{t-1}} P(x_{t}|x_{t-1}) P(x_{t-1}, e_{1:t-1})$$

• To get  $B_t(X)$ , compute each entry and normalize

#### Example: Run the Filter



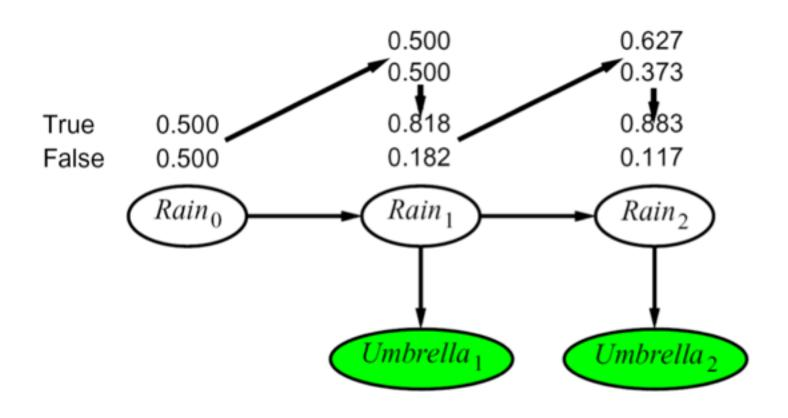
#### An HMM is defined by:

• Initial distribution:  $P(X_1)$ 

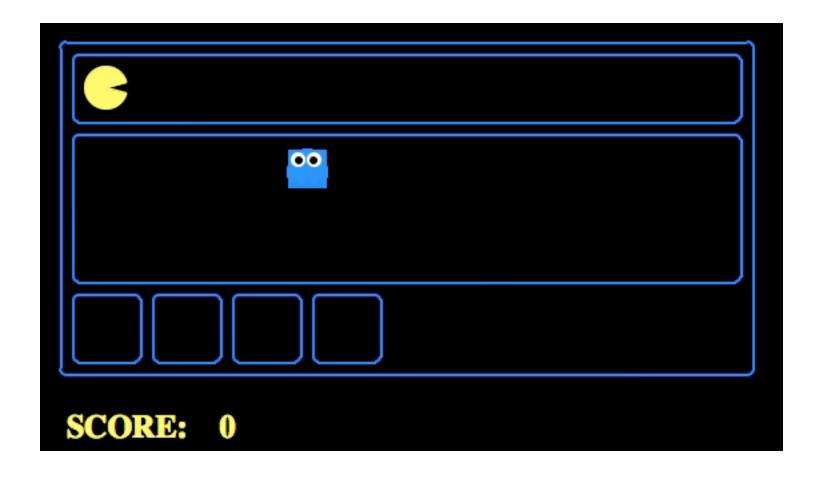
■ Transitions:  $P(X_t|X_{t-1})$ 

• Emissions: P(E|X)

#### **Example HMM**



## Example Pac-man



### Summary: Filtering

- Filtering is the inference process of finding a distribution over X<sub>T</sub> given e<sub>1</sub> through e<sub>T</sub>: P( X<sub>T</sub> | e<sub>1:t</sub> )
- We first compute P(  $X_1 \mid e_1$ ):  $P(x_1 \mid e_1) \propto P(x_1) \cdot P(e_1 \mid x_1)$
- For each t from 2 to T, we have P( $X_{t-1} \mid e_{1:t-1}$ )
- Elapse time: compute P( X<sub>t</sub> | e<sub>1:t-1</sub> )

$$P(x_t|e_{1:t-1}) = \sum_{x_{t-1}} P(x_{t-1}|e_{1:t-1}) \cdot P(x_t|x_{t-1})$$

• **Observe:** compute  $P(X_t | e_{1:t-1}, e_t) = P(X_t | e_{1:t})$ 

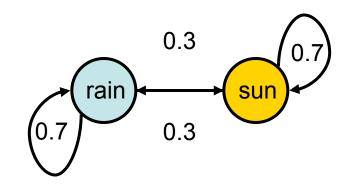
$$P(x_t|e_{1:t}) \propto P(x_t|e_{1:t-1}) \cdot P(e_t|x_t)$$

### Recap: Reasoning Over Time

Stationary Markov models

$$X_1$$
  $X_2$   $X_3$   $X_4$   $X_4$ 

$$P(X_1)$$
  $P(X|X_{-1})$ 



Hidden Markov models

$X_1$	$X_2$	$X_3$	$X_4$	· <b>&gt;</b>
$E_1$	$E_2$	$E_3$	$E_4$	

X	E	Р
rain	umbrella	0.9
rain	no umbrella	0.1
sun	umbrella	0.2
sun	no umbrella	8.0

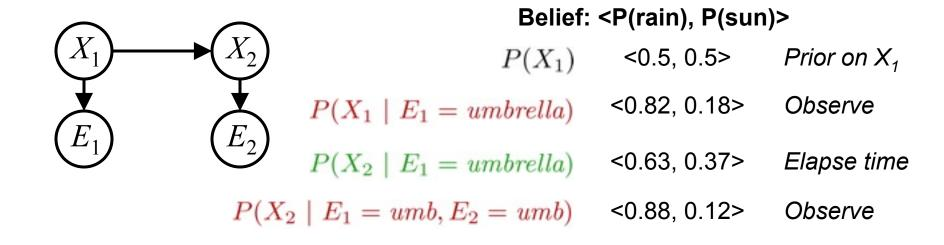
#### Recap: Filtering

Elapse time: compute P( $X_t | e_{1:t-1}$ )

$$P(x_t|e_{1:t-1}) = \sum_{x_{t-1}} P(x_{t-1}|e_{1:t-1}) \cdot P(x_t|x_{t-1})$$

**Observe:** compute P( $X_t | e_{1:t}$ )

$$P(x_t|e_{1:t}) \propto P(x_t|e_{1:t-1}) \cdot P(e_t|x_t)$$

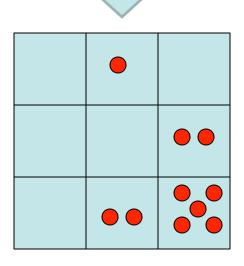


## Particle Filtering

- Sometimes |X| is too big to use exact inference
  - |X| may be too big to even store B(X)
  - E.g. X is continuous
  - |X|<sup>2</sup> may be too big to do updates
- Solution: approximate inference
  - Track samples of X, not all values
  - Samples are called particles
  - Time per step is linear in the number of samples
  - But: number needed may be large
  - In memory: list of particles, not states

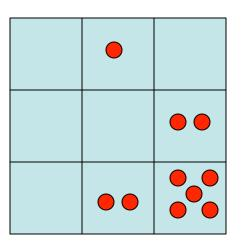
This is	how	robot	local	ization
works i	n pra	actice		

0.0	0.1	0.0
0.0	0.0	0.2
0.0	0.2	0.5



#### Representation: Particles

- Our representation of P(X) is now a list of N particles (samples)
  - Generally, N << |X|</li>
  - Storing map from X to counts would defeat the point
- P(x) approximated by number of particles with value x
  - So, many x will have P(x) = 0!
  - More particles, more accuracy
- For now, all particles have a weight of 1



#### Particles:

(3,3)

(2,3)

(3,3)

(3,2)

(3,3)

(3,2)

(2,1)

(3,3)

(3,3)

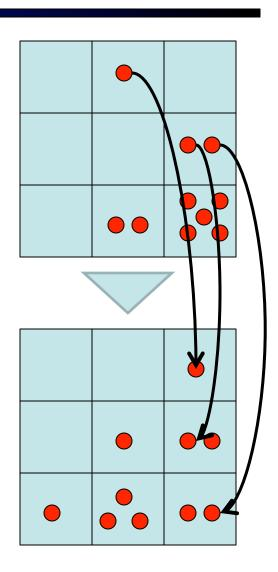
(2,1)

### Particle Filtering: Elapse Time

 Each particle is moved by sampling its next position from the transition model

$$x' = \text{sample}(P(X'|x))$$

- This is like prior sampling samples' frequencies reflect the transition probs
- Here, most samples move clockwise, but some move in another direction or stay in place
- This captures the passage of time
  - If we have enough samples, close to the exact values before and after (consistent)



### Particle Filtering: Observe

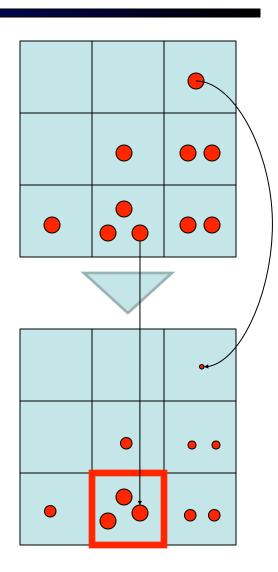
#### Slightly trickier:

- Don't do rejection sampling (why not?)
- We don't sample the observation, we fix it
- This is similar to likelihood weighting, so we downweight our samples based on the evidence

$$w(x) = P(e|x)$$

$$B(X) \propto P(e|X)B'(X)$$

 Note that, as before, the probabilities don't sum to one, since most have been downweighted (in fact they sum to an approximation of P(e))



# Particle Filtering: Resample

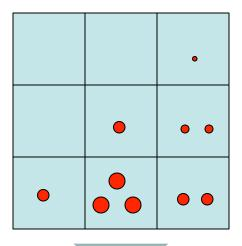
- Rather than tracking weighted samples, we resample
- N times, we choose from our weighted sample distribution (i.e. draw with replacement)
- This is equivalent to renormalizing the distribution
- Now the update is complete for this time step, continue with the next one

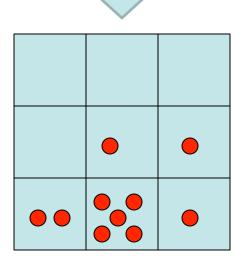
#### **Old Particles:**

- (3,3) w=0.1
- (2,1) w=0.9
- (2,1) w=0.9
- (3,1) w=0.4
- (3,2) w=0.3
- (2,2) w=0.4
- (1,1) w=0.4
- (3,1) w=0.4
- (2,1) w=0.9
- (3,2) w=0.3

#### **New Particles:**

- (2,1) w=1
- (2,1) w=1
- (2,1) w=1
- (3,2) w=1
- (2,2) w=1
- (2,1) w=1
- (1,1) w=1
- (3,1) w=1
- (2,1) w=1
- (1,1) w=1







#### **Robot Localization**

#### In robot localization:

- We know the map, but not the robot's position
- Observations may be vectors of range finder readings
- State space and readings are typically continuous (works basically like a very fine grid) and so we cannot store B(X)
- Particle filtering is a main technique

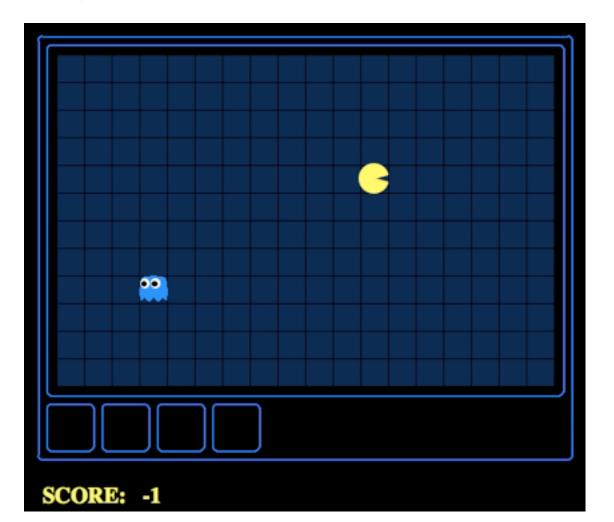


#### **Robot Localization**



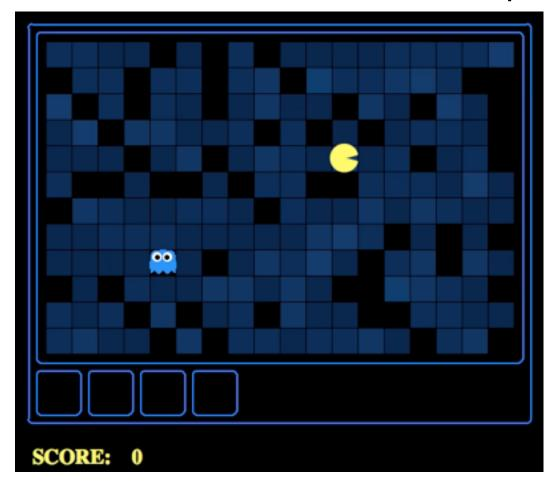
## Which Algorithm?

Exact filter, uniform initial beliefs



### Which Algorithm?

Particle filter, uniform initial beliefs, 300 particles



# Which Algorithm?

Particle filter, uniform initial beliefs, 25 particles

