CSE 527 Lecture 9

The Gibbs Sampler


Talk Today

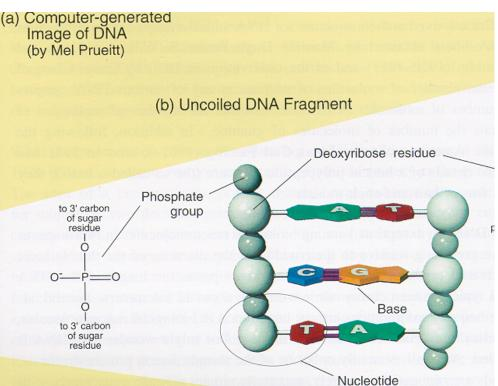
 Zasha Weinberg Combi HSB K-069, 1:30 "Fast, accurate annotation of non-coding RNAs"

The "Gibbs Sampler"

 Lawrence et al. "Detecting Subtle Sequence Signals: A Gibbs Sampling Strategy for Multiple Sequence Alignment" Science 1993

The Double Helix





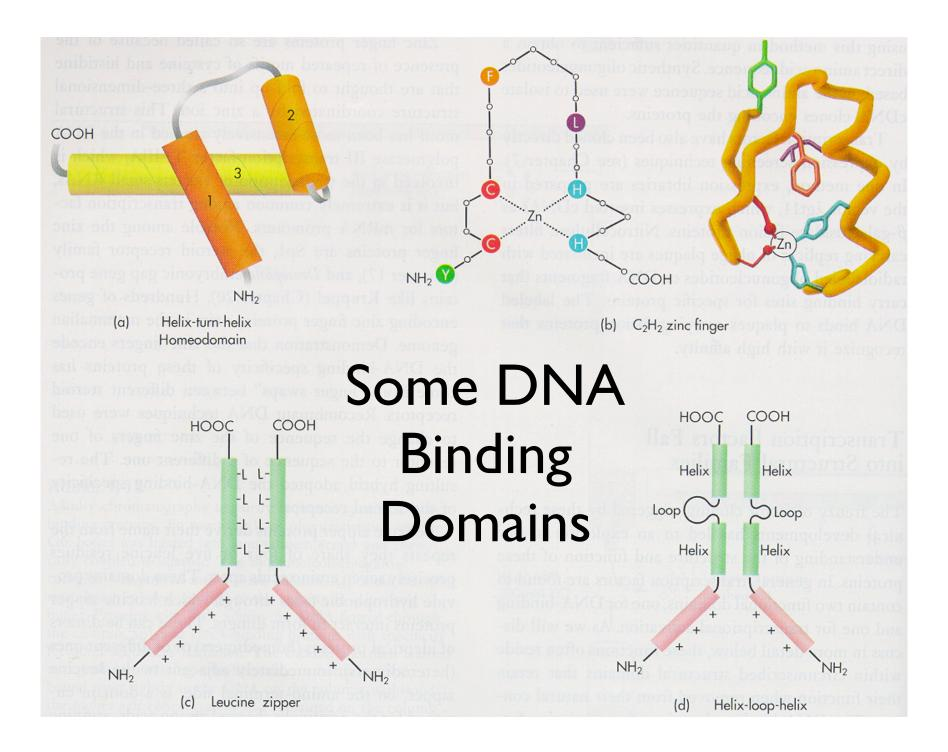
As shown, the two strands coil

about each other in a fashion such that all the bases project inward toward the helix axis. The two strands are held together by hydrogen bonds (pink rods) linking each base projecting from one backbone to its so-called complementary base projecting from the other backbone. The base A always bonds to T (A and T are comple-

Shown in (b)

is an uncoiled fragment of (a three complementary base pai chemist's viewpoint, each stra a polymer made up of four re called deoxyribonucleotides

Los Alamos Science



Sigma-37	223	IIDLTYIQNK	SQKETGDILGISQMHVSR	LQRKAVKKLR	240	A25944	
SpoIIIC	94	RFGLDLKKEK	TQREIAKELGISRSYVSR	IEKRALMKMF	111	A28627	
NahR	22	VVFNQLLVDR	RVSITAENLGLTQPAVSN	ALKRLRTSLQ	39	A32837	
Antennapedia	326	FHFNRYLTRR	RRIEIAHALCLTERQIKI	WFQNRRMKWK	343	A23450	
NtrC (Brady.)	449	LTAALAATRG	NQIRAADLLGLNRNTLRK	KIRDLDIQVY	466	B26499	
DicA	22	IRYRRKNLKH	TQRSLAKALKISHVSVSQ	WERGDSEPTG	39	B24328	(BVECDA)
MerD	5	MNAY	TVSRLALDAGVSVHIVRD	YLLRGLLRPV	22	C29010	
Fis	73	LDMVMQYTRG	NQTRAALMMGINRGTLRK	KLKKYGMN	90	A32142	(DNECFS)
MAT al	99	FRRKQSLNSK	EKEEVAKKCGITPLQVRV	WFINKRMRSK	116	A90983	(JEBY1)
Lambda cII	25	SALLNKIAML	GTEKTAEAVGVDKSQISR	WKRDWIPKFS	42	A03579	(QCBP2L)
Crp (CAP)	169	THPDGMQIKI	TRQEIGQIVGCSRETVGR	ILKMLEDQNL	186	A03553	(QRECC)
Lambda Cro	15	ITLKDYAMRF	GQTKTAKDLGVYQSAINK	AIHAGRKIFL	32	A03577	(RCBPL)
P22 Cro	12	YKKDVIDHFG	TQRAVAKALGISDAAVSQ	WKÉVIPEKDA	29	A25867	(RGBP22)
AraC	196	ISDHLADSNF	DIASVAQHVCLSPSRLSH	LFRQQLGISV	213	A03554	(RGECA)
Fnr	196	FSPREFRLTM	TRGDIGNYLGLTVETISR	LLGRFQKSGM	213	A03552	(RGECF)
HtpR	252	ARWLDEDNKS	TLQELADRYGVSAERVRQ	LEKNAMKKLR	269	A00700	(RGECH)
NtrC (K.a.)	444	LTTALRHTQG	HKQEAARLLGWGRNTLTR	KLKELGME	461	A03564	(RGKBCP)
CytR	11	MKAKKQETAA	TMKDVALKAKVSTATVSR	ALMNPDKVSQ	28	A24963	(RPECCT)
DeoR	23	LQELKRSDKL	HLKDAAALLGVSEMTIRR	DLNNHSAPVV	40	A24076	(RPECDO)
GalR	3	MA	TIKDVARLAGVSVATVSR	VINNSPKASE	20	A03559	(RPECG)
LacI	5		TLYDVAEYAGVSYQTVSR	-	22	A03558	(RPECL)
TetR	26		TTRKLAQKLGVEQPTLYW		43	A03576	(RPECTN)
TrpR	67		SQRELKNELGAGIATITR		84		(RPECW)
NifA			VQAKAARLLGMTPRQVAY	-	512	S02513	
SpoIIG			TQKDVADMMGISQSYISR		222	S07337	
, Pin		QAGRLIAAGT	PRQKVAIIYDVGVSTLYK	TFPAGDK	177	S07958	
PurR	- 3	MA	TIKDVAKRANVSTTTVSH	VINKTRFVAE	20	S08477	
EbgR	3		TLKDIAIEAGVSLATVSR		20	S09205	
LexA		-	TRAEIAQRLGFRSPNAAE		44	S11945	
P22 cI	25	SSILNRIAIR	GQRKVADALGINESQISR		42	B25867	(Z1BPC2)
			******	***			

В								Posit	ion i	n site								
	1	2	3	4	5	6	7	8	9	10	11	12	13	14	15	16	17	18
Arg	94	222	265	137	9	9	137	137	9	9	9	52	222	94	94	9	265	606
Lys	9	133	442	380	9	71	380	194	9	133	9	9	71	9	9	9	71	256
Glu	53	9	96	401	9	9	140	140	9	9	9	53	140	140	9	9	9	53
Asp	67	9	9	473	9	9	299	125	9	67	9	67	67	9	9	9	9	67
Gln	9	600	224	9	9	9	224	9	9	9	9	9	278	63	278	9	9	170
His	240	9	´ 9	9	9	9	125	125	9	9	9	9	125	125	125	9	9	240
Asn	168	9	9	9	9	9	168	89	9	89	9	248	9	168	89	9	89	89
Ser	117	9	117	117	9	9	9	9	9	9	9	819	63	387	63	9	819	9
Gly	151	9	56	9	9	151	9	9	9	1141	9	151	9	56	9	9	56	9
Ala	·9	9	112	43	181	901	43	181	215	9	43	9	43	181	112	- 43	78	9
Thr	915	130	130	9	251	9	9	9	9	9	9	311	130	70	855	ື9	130	9
Pro	76	9	9	9	9	9	9	9	9	9	9	9	210	210	9	9	9	9
Cys	9	9	9	9	9	9	9	9	295	581	295	9	9	9	9	9	. 9	9
Val	58	107	9	9	500	9	9	9	156	9	598	9	205	58	9	746	9	58
Leu	9	121	9	9	149	9	93	149	458	9	149	9	37	37	9	177	9	9
Ile	9	166	114	61	323	9	114	166	9	9	427	9.	61	9	61	427	9	61
Met	9	104	9	9	9	9	9	198	198	9	104	9	9	198	9	9	9	9
Tyr	9	9	136	9	· 9	9	9	262	262	9	9	136	136	9	262	9	262	136
Phe	9	9	9	9	9	9	9	9	9	9	108	9	9	9	9	9	9	9
Trp	9	9	9	9	9	9	9	9	9	9	366	9	9	9	9	9	9	366

Some History

- Geman & Geman, IEEE PAMI 1984
- Hastings, Biometrika, 1970
- Metropolis, Rosenbluth, Rosenbluth, Teller, & Teller, "Equations of State Calculations by Fast Computing Machines," J. Chem. Phys. 1953
- Josiah Williard Gibbs, 1839-1903, American physicist, a pioneer of thermodynamics

How to Average

- An old problem:
 - n random variables:
 - Joint distribution (p.d.f.):
 - Some function:
 - <u>Want</u> Expected Value:

 x_1, x_2, \dots, x_k $P(x_1, x_2, \dots, x_k)$ $f(x_1, x_2, \dots, x_k)$ $E(f(x_1, x_2, \dots, x_k))$

How to Average

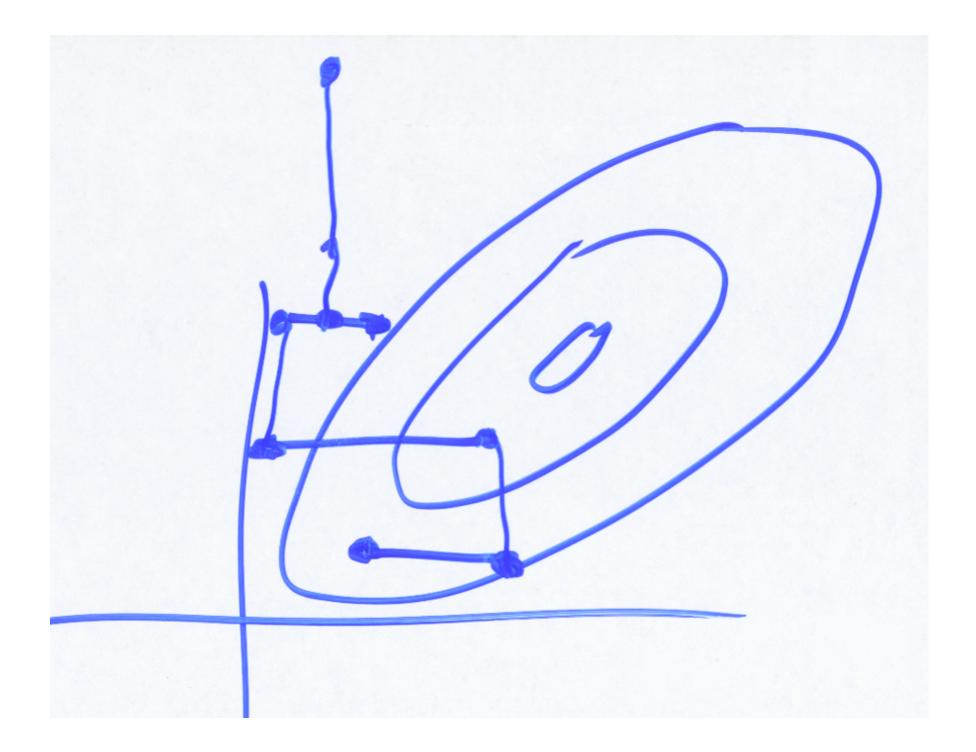
 $E(f(x_1, x_2, \dots, x_k)) = \int_{x_1} \int_{x_2} \dots \int_{x_k} f(x_1, x_2, \dots, x_k) \cdot P(x_1, x_2, \dots, x_k) dx_1 dx_2 \dots dx_k$

- Approach I: direct integration (rarely solvable analytically, esp. in high dim)
- Approach 2: numerical integration (often difficult, e.g., unstable, esp. in high dim)
- Approach 3: Monte Carlo integration sample $\vec{x}^{(1)}, \vec{x}^{(2)}, \dots \vec{x}^{(n)} \sim p(\vec{x})$ and average: $E(f(\vec{x})) \approx \frac{1}{n} \sum_{i=1}^{n} f(\vec{x}^{(i)})$

Markov Chain Monte Carlo (MCMC)

- Independent sampling also often hard, but not required for expectation
- MCMC $\vec{X}_{t+1} \mid \vec{X}_t$
- Simplest & most common: Gibbs Sampling $P(x_i \mid x_1, x_2, \dots, x_{i-1}, x_{i+1}, \dots, x_k)$
- Algorithm
 - for t = 1 to ∞ for i = 1 to k do :

 $x_{t+1,i} \sim P(x_{t+1,i} \mid \underline{x_{t+1,1}, x_{t+1,2}, \dots, x_{t+1,i-1}, \underline{x_{t,i+1}, \dots, x_{t,k}})$



- Input: again assume sequences s1, ..., sk with one length w motif per sequence
- Motif model:WMM
- Parameters: Where are the motifs?
 for I <= i <= k, have I <= xi <= |si|-w+1
- "Full conditional": to calc

 $P(x_i = j \mid x_1, x_2, \dots, x_{i-1}, x_{i+1}, \dots, x_k)$ build WMM from motifs in all sequences except i, then calc prob that motif in ith seq occurs at j by usual "scanning" alg. Randomly initialize xi's for t = 1 to ∞ for i = 1 to k discard motif instance from si; recalc WMM from rest for j = 1 ... |si|-w+1 calculate prob that ith motif is at j: $P(x_i = j \mid x_1, x_2, \dots, x_{i-1}, x_{i+1}, \dots, x_k)$ pick new xi according to that distribution

Issues

- Burnin how long must we run the chain to reach stationarity?
- Mixing how long a post-burnin sample must we take to get a good sample of the stationary distribution? (Recall that individual samples are not independent, and may not "move" freely through the sample space.)

Variants & Extensions

- "Phase Shift" may settle on suboptimal solution that overlaps part of motif.
 Periodically try moving all motif instances a few spaces left or right.
- Algorithmic adjustment of pattern width: Periodically add/remove flanking positions to maximize (roughly) average relative entropy per position
- Multiple patterns per string

