

2007 Hot Chips 19 AMD's Radeon™ HD 2900

2nd Generation Unified Shader Architecture





AMD Radeon HD[™] 2900 Highlights

Technology leadership

- Clock speeds 742 MHz
- Transistor 700 million
- Technology Process TSMC 80nm HS
- Power ~215 W, Pin Count 2140
- Die Size 420mm (20mm x 21mm)

2nd generation unified architecture

- Scalar ALU design with 320 stream processing units
- 475 GigaFLOPS of (MulAdd) compute
- 47.5 GigaPixels/Sec & 742 Mtri/sec
- 106 GB/sec Bandwidth
- Optimized for Dynamic Game Computing and Accelerated Stream Processing

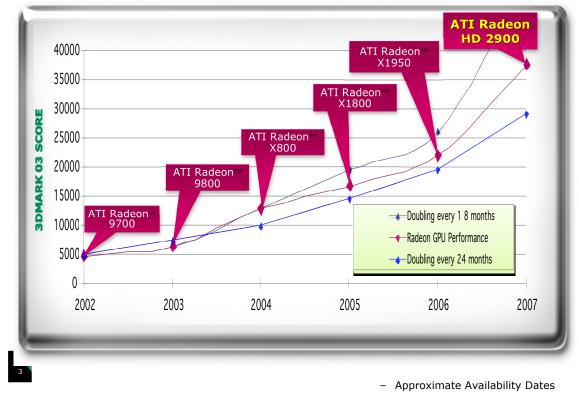
DirectX[®] 10

- Massive shader and geometry processing performance
- Shader Model 4.0 with Integer support
- Enabling the next generation of visual effects

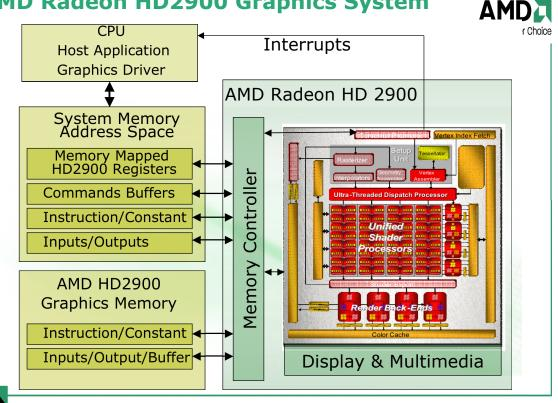
 Cutting-edge image quality features Advanced anti-aliasing and texture filtering capabilities Fast High Dynamic Range rendering Programmable Tessellation Unit 	
 ATI Avivo[™] HD technology Delivering The Ultimate Visual Experience[™] For HD video HD display and audio connectivity HD DVD and Blu-Ray capable 	
 Native CrossFire™ technology Superior multi-GPU support Scales up rendering performance and image quality with 2 or more GPUs 	

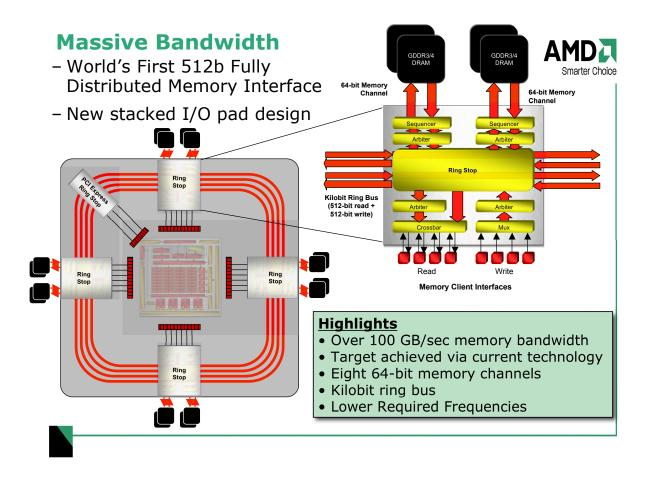
Performance Improvements (5 years)



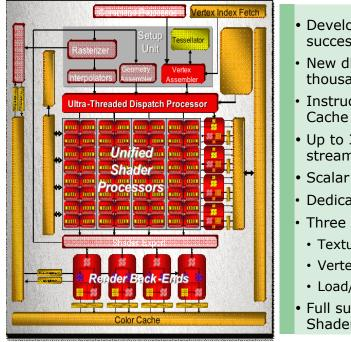


AMD Radeon HD2900 Graphics System

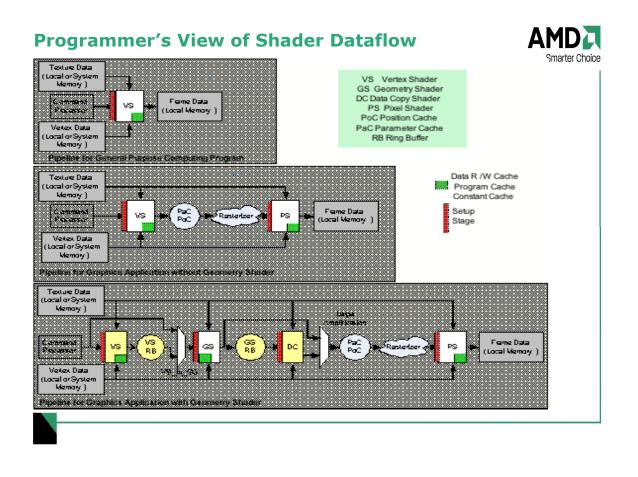




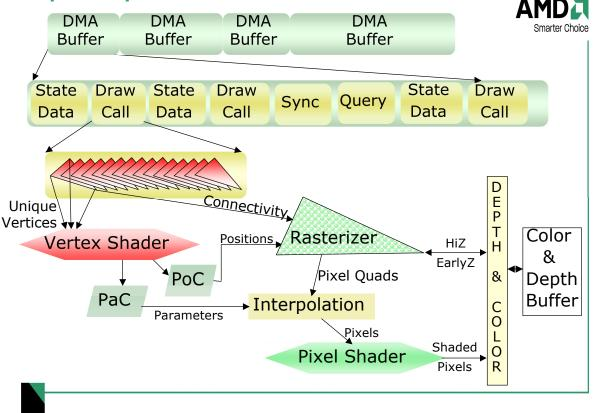
AMD Radeon HD2900 Graphics Unit 2nd Generation Unified Shader Architecture Smarter Choice



- Development from proven and successful XBOX 360 graphics
- New dispatch processor handling thousands of simultaneous threads
- Instruction Cache and Constant Cache for unlimited program size
- Up to 320 discrete, independent stream processing units
- Scalar ALU implementation
- Dedicated branch execution units
- Three dedicated fetch units
 - Texture Cache
 - Vertex Cache
- Load/Store Cache
- Full support for DirectX 10.0, Shader Model 4.0



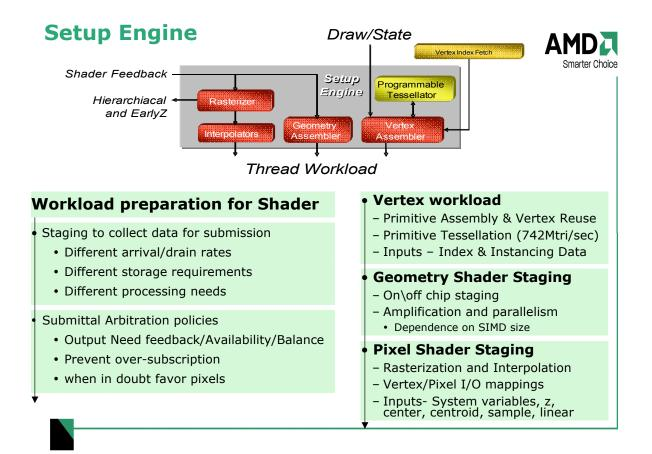
Graphics Pipeline Data Flow without GS



Command Processor



- GPU interface with host
- A custom RISC based Micro-Coded engine
- Memory & Register Read and Write access
- Multiple buffers with dependant fetch latency hiding
- Surface coherency synchronization
- Host interrupt notification system
 - Hardware based validation of state data at draw call



Design Goals for Unified Shader



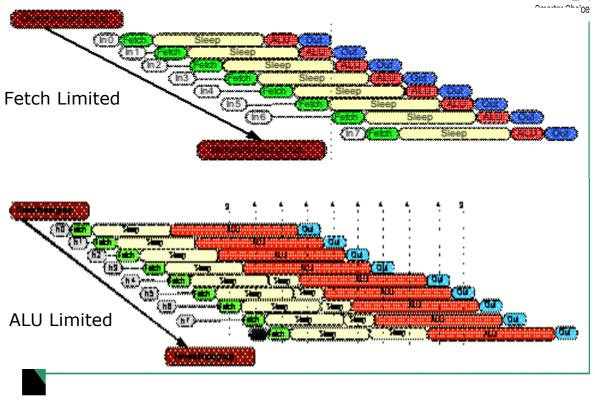
- Maximize Performance via ALU utilization
- Provide shared resources for all shader types
- Sustain peak Fetch and I/O Rates
- Provide a common programming language
- Simplify design and verification process
- Enable common tool chain
 - Flexibility and Scalability

Requirements to meet goals



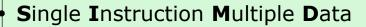
- + Hide latency of memory fetches
- Create cache locality to prevent over-fetch
- Prevent resource over subscription
- Arbitrate on age/need to protect bandwidth
 - Enable performance scaling for all workloads
- Provide ALU & I/O Ratios for typical workloads
 - Interleaved diverse workloads to balance





Unified Shader\Stream Processors





- Each SIMD receives independent ALU instruction stream
- Each SIMD applies instruction stream to multiple data elements
- Multiple Instruction Multiple Data
 - Multiple SIMD units operating in parallel (Multi-Processor System)
 - Distributed or shared memory

Very Long Instruction Word (VLIW) design

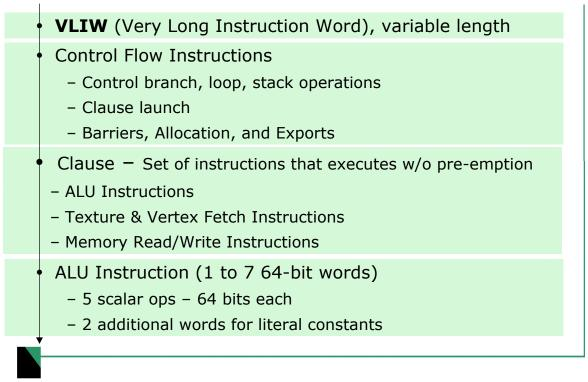
- Co-issued up to 6 operations (5 ALU + 1 FC)
- 1.25 Machine Scalar operation per clock for each of 64 data elements
- Independent scalar source and destination addressing

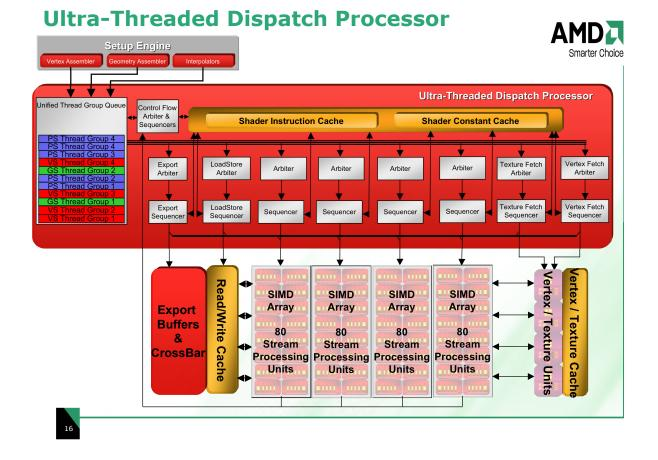
Simultaneous Instruction Issue

- Input, Output, Fetch, ALU, and Control Flow per SIMD

Shader Instructions







Shader Processing Units (SPU)

Arranged as 5-way scalar stream processors

- Co-issue up to 5 scalar FP MAD (Multiply-Add)
- Up to 5 integer operations supported (cmp, logical, add)
- One of the 5 stream processing units additionally handles
 * transcendental instructions (SIN, COS, LOG, EXP, RCP, RSQ)
 * integer multiply and shift operations
- 32-bit floating point precision (round to nearest even)

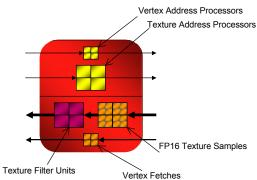
Branch execution units handle flow control and conditional operations

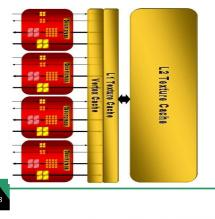
- Condition code generation for full branching
- Predication supported directly in ALU

General Purpose Registers

• 1 MByte of GPR space for fast register access

Fetch Unit Design







Fetch units

- Fetch Address Processors each
 - 4 filtered (fetch neighboring data for filtering)

ral Purpose Regis

- 4 un-filtered raw data fetch
- 20 Samples accessed from cache per clock
- 4 bilinear filter results per clock (with BW)
 - Filter rate for each pixel:
 - one 64-bit FP texture result per clock, one 128-bit FP result per 2 clocks

Multi-level fetch cache design

- L2/L1 cache structures
 - Unified 4kb L1 structured cache (unfiltered)
 - Unified 32kb L2 structure cache (unfiltered)
 - Unified 32k L1 texture cache
 - Unified 256KB L2 texture cache

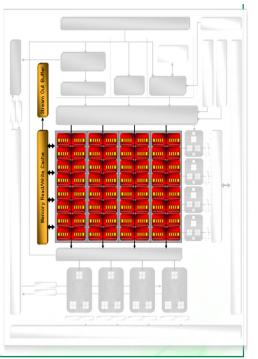


Branch Execution Unit

Memory Read/Write Cache



- Virtualizes register space
 - Allows overflow to graphics memory
 - Can be read from or written to by any SIMD (fetch caches are read-only)
 - · Can export data to stream out buffer
 - 8KB Fully associative cache, write combining
- Stream Out
 - Allows shader output to bypass render backends and color buffer
 - Outputs sequential stream of data instead of bitmaps
- Uses include:
 - Inter-thread communication
 - · Render to vertex buffer
 - Overflow storage/output for Geometry Shader data (allowing parallel processing for large amplification)



Render Back-Ends

Alpha testing, Alpha and fog blending

Double rate depth/stencil test

32 pixels per clock for ATI Radeon HD 2900

Multi-Sample Anti-Aliasing (MSAA) resolve functionality is programmable

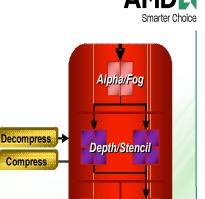
Makes Custom Anti-Aliasing Filter possible

New blend-able surface formats

- Allows new DirectX10 formats to be displayable
 - 128-bit floating point format
 - 11:11:10 floating point format

MRT (Multiple Render Target) support

• Up to 8 MRTs with MSAA support



Blend

Compress

Color Cache

Decompress

Programmable

MSAA

Resolve







ATI RadeonHD 2900 320 Stream Processors 4 SIMDs 4 Texture Units 4 Render Back-End

ATI Radeon™HD 2600 120 Stream Processing 3 SIMDs 2 Texture Units 1 Render Back-End

ATI Radeon ™HD 2400 40 Stream Processing 2 SIMDs 1 Texture Unit 1 Render Back-End Shared vertex/texture cache

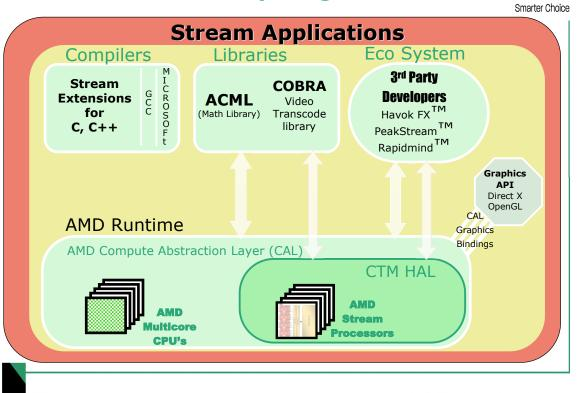
Designed with a "numbers of" for most elements

Shader, Texture, Interpolate, Raster Backend Units

Core functionality exists in all parts


Target specific cost/performance levels for each part

AMD Accelerated Computing Software



Questions?





Abstract: AMD Radeon HD 2900 Technology

A 2nd Generation Unified Shader Architecture



The internally named R600 Graphics Processor Unit (GPU) developed by Advanced Micro Devices (AMD) will support two distinct types of intensive data parallel compute applications, both high performance 3D graphics processing and general purpose algorithms with large parallel data sets.

The included hybrid Simultaneous Multi-Threaded (SMT) shader core was developed to effectively hide memory fetch latency by interleaving individual vectors of threads grouped in a manner for parallel execution, such that thousands of threads are in flight at any time. Use of both SIMD (Single Instruction Multiple Data) and MIMD (Multiple Instruction Multiple Data) technologies are employed to create the right balance of resources such as Instruction, Constant and fetch capabilities to maintain peak execution rates with high utilization of computation resources when processing large parallel data sets. Vectors of all type of compute (Vertex, Primitive, Pixel, and Compute) are interleaved in this unified shading system so the total compute power is available to each type of processing, while each is used in a cooperative manner to assist in hiding latency. At the lowest level of implementation, instruction level parallelism is utilized along with industry leading compiler technology to schedule a collection of flexible VLIW 5 way scalar processor units to hide pipe latency and achieve maximum utilization rates.

Data and Instruction caches to provide the right balance of inputs for this shading complex has been developed by using a mixture of distributed and unified cache structures. Distributed read only caches for instruction and constants are used to provide a parallel robust set of instruction streams with high re-use of fetched instructions, while providing an interleaved streaming idea for reuse when using very long shader programs. For data fetch read only caches, both a unified texture cache for 1/2/3D texture map fetch and a unified Vertex Cache for array of structure type data fetches is included, each optimized for maximum reuse for that data type and minimizing over fetch.

This GPU is equipped with an enhanced 2nd generation dual ring memory subsystem design with protocol support for DDR3, DDR4, GDDR3, and GDDR4. This dual ring design provides desired bandwidth from any memory channel to desired client.

Also equipped with traditional 3d command buffer fetching/execution capabilities for state, draw and synchronization commands, vertex re-use and rasterization, depth and post shader blend operations.

A thin Hardware/Software Interface layer called CTM (for Close To Metal) will enable general purpose computing access to these compute and fetch capabilities at the lowest level to reach new heights in many areas by enabling data parallel programs to be developed for this device. Applications will be able to harness the extreme available data bandwidths and high arithmetic compute intensity to process parallel data sets in areas such as signal processing, physics, image processing, matrix-matrix multiply, FFT, and convolution

Disclaimer & Attribution



•DISCLAIMER

•The information presented in this document is for informational purposes only and may contain technical inaccuracies, omissions and typographical errors.

•The information contained herein is subject to change and may be rendered inaccurate for many reasons, including but not limited to product and roadmap changes, component and motherboard version changes, new model and/or product releases, product differences between differing manufacturers, software changes, BIOS flashes, firmware upgrades, or the like. AMD assumes no obligation to update or otherwise correct or revise this information. However, AMD reserves the right to revise this information and to make changes from time to time to the content hereof without obligation of AMD to notify any person of such revisions or changes.

•AMD MAKES NO REPRESENTATIONS OR WARRANTIES WITH RESPECT TO THE CONTENTS HEREOF AND ASSUMES NO RESPONSIBILITY FOR ANY INACCURACIES, ERRORS OR OMISSIONS THAT MAY APPEAR IN THIS INFORMATION.

•AMD SPECIFICALLY DISCLAIMS ANY IMPLIED WARRANTIES OF MERCHANTABILITY OR FITNESS FOR ANY PARTICULAR PURPOSE. IN NO EVENT WILL AMD BE LIABLE TO ANY PERSON FOR ANY DIRECT, INDIRECT, SPECIAL OR OTHER CONSEQUENTIAL DAMAGES ARISING FROM THE USE OF ANY INFORMATION CONTAINED HEREIN, EVEN IF AMD IS EXPRESSLY ADVISED OF THE POSSIBILITY OF SUCH DAMAGES.

ATTRIBUTION

•© 2007 Advanced Micro Devices, Inc. All rights reserved. AMD, the AMD Arrow logo, •© 107 Advanced Micro Devices, Inc. All rights reserved. AMD, the AMD Arrow logo, ATI, the ATI logo, Avivo, Catalyst, Radeon, The Ultimate Visual Experience and combinations thereof are trademarks of Advanced Micro Devices, Inc. DirectX, Microsoft, Windows and Vista are registered trademarks, of Microsoft Corporation in the United States and/or other jurisdictions. Other names are for informational purposes only and may be trademarks of their respective owners.

