Virtual Machines

Background

- IBM sold expensive mainframes to large organizations
 - Some wanted to run different OSes at the same time (because applications were developed on old OSes)
 - Solution: IBM developed virtual machine monitor (VMM) or hypervisor (circa 1974)
- Monitor sits between one or more OSes and HW
 - Gives the illusion that each OS controls the HW
 - Monitor multiplexes running OSes
 - A level of indirection: apps assume separate CPU, unlimited memory; now another layer to provide similar illusion to OS

Today's World

• Why VMMs now? Are there new reasons for using VMMs?

What are the k	key challenge	es/issues in	building VM	Ms?

Resurgence in VMs

- Sparked by work on Disco (system from Stanford/ Rosenblum)
- Resulted in VMware -- now a market leader in virtualization

VM Observations

- Instruction-set architectures is one of the few welldocumented complex interfaces (interface includes meaning of interrupt numbers, etc.)
- Anything that implements the interface can execute the software for the platform
- Virtual machine is a software implementation of this interface

Outline

- Disco project
- Design space for virtualization
- Xen project

Virtualizing CPU

- Basic technique: limited direct execution
- Ideal case:
 - VMM jumps to first instruction of the OS and lets the OS run
 - Generalize a context switch on processes to machine switch
 - save the entire machine state of one OS including registers, PC, and privileged hardware state
 - restore the target OS state
 - Guest OS cannot run privileged instructions (like TLB ops);
 VMM must intercept these ops and emulate them

System Call Primer

Consider: open(char*path, int flags, mode_t mode)

open:

push dword mode push dword flags push dword path mov eax, 5 push eax int 80h

- Process code, hardware, and OS cooperate to implement the interface
- Trap: switches to kernel mode, jumps to OS trap handler; trap handlers registered by OS at startup

Virtualized Platform

- Application remains the same
- Trap handler is inside the VMM; executed in kernel mode
- What should the VMM do?
 - does not know the details of the guest OSes
 - but knows where the OS's trap handler is
 - (when the guest OS attempted to install trap handlers, VMM intercepts the call and records the information)
 - so jump into OS; which executes the actual handler, performs another privileged instruction (iret on x86), bounces back into VMM
 - VMM performs a real return from trap and returns to app

Execution Privileges

- OS cannot be in kernel mode
- Disco project: MIPS hardware had a supervisor mode
 - kernel > supervisor > user
 - supervisor can access little more memory than user, but cannot execute privileged instructions
- No extra mode:
 - run OS in user mode and use memory protection (page tables and TLBs) to protect OS data structures appropriately
- x86 has 4 protection rings, so extra mode is available

Virtualizing Memory

Normally:

- each program has a private address space
- OS virtualizes memory for its processes

Now:

- multiple OSes can share the actual physical memory and must do so transparently
- So we have virtual memory (VM), physical memory (PM), and machine memory (MM)
- OS maps virtual to physical addresses via its per-process page tables, VMM maps the resulting physical address to machine memory via its per-OS page tables

Address Translation Primer

- Assume a system with software-managed Translation Lookaside Buffer (TLB)
 - TLB maps virtual address to physical address for each instruction
 - TLB miss: trap into the OS which looks up page tables and installs translation and retries instruction
- Consider virtualized system:
 - Application traps into VMM; VMM jumps to OS trap handler
 - OS tries to install (VM, PM) in TLB, but this traps
 - VMM installs (VM, MM), returns to OS and then App
 - VMM maintains (PM, MM) mappings and even does paging

Information Gap

- VMM often doesn't know what the OS is doing
- For example, if OS has nothing else to run:
 - go into an idle loop and spin waiting for the next interrupt
- Another example:
 - most OSes zero pages before giving to processes for security
 - VMM also has to the do the same, resulting in double work!
- One option is inference of OS behavior, another is paravirtualization

• What are the design goals in building a virtualization solution?

Design Space

	App is not modified	App is modified	
OS is not modified	Disco (VMWare)		
OS is modified	Xen	Denali	

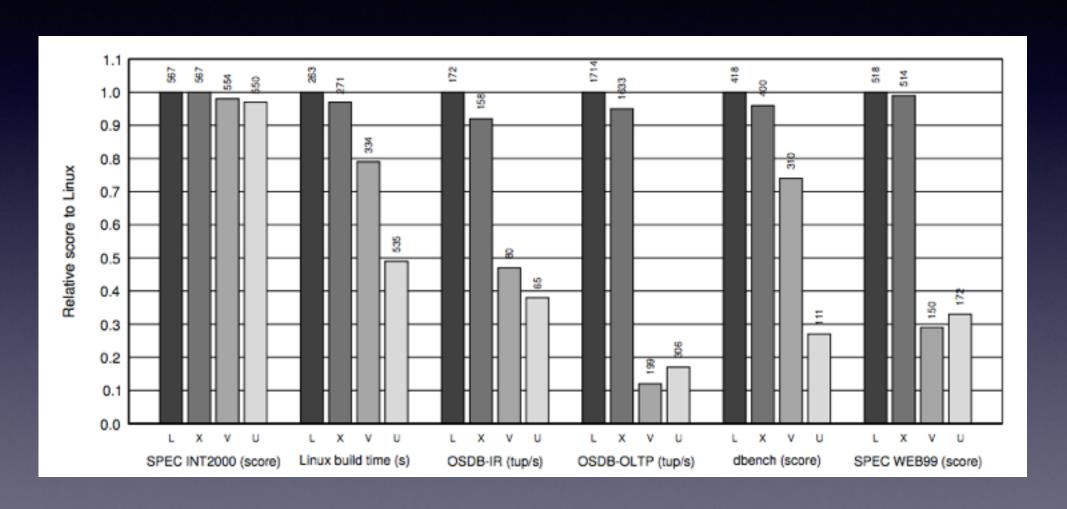
Xen

- Key idea: change the machine-OS interface to make
 VMs simpler and higher performance
 - Pros: better performance on x86, some simplifications in VM implementation, OS might want to know that it is virtualized
 - Cons: must modify the guest OS
 - Aims for performance isolation

Xen & Paravirtualization

- VM-style virtualization on an uncooperative architecture
- Support full-featured multi-user multi-application OSes
 - contrast with Denali: thin OSes for lightweight services
- OSes are ported to a new "x86-xeno" architecture
 - call to Xen for privileged operations
 - porting requires source code
- Retain compatibility with OS API
 - Must virtualize application visible architecture features

Performance



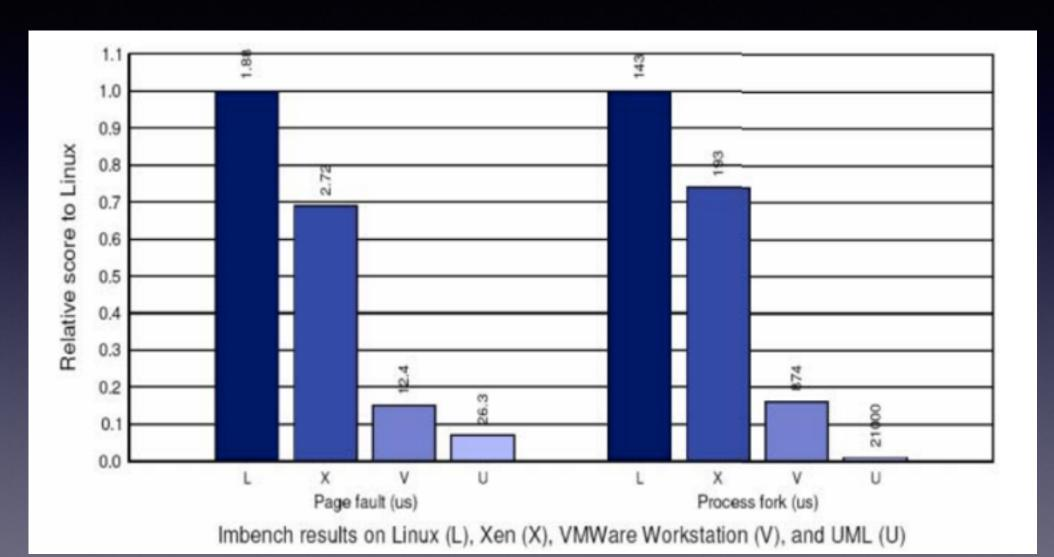
Fully virtualizing the MMU

- Constraints:
 - Hardware-based TLB
 - No tags on TLB
- Use shadow page tables
 - Guest OS maintains "virtual to physical mem" map
 - VMM maintains "virtual to machine mem" map
- Guest reads of page table is free
- Guest writes need switching to VMM
- Accessed/dirty bits require upcalls into OS

Paravirtualizing the MMU

- Paravirtualization obviates the need for shadows
 - modify the guest OS to handle sparse memory maps
- Guest OSes allocate and manage their own PTs
 - map Xen into top 64 MB in all address spaces
- Updates to page tables must be passed to Xen for validation (use batching)
- Validation rules:
 - only map a page if owned by the requesting guest OS
 - only map a page containing PTEs for read-only access
- Xen tracks page ownership and current use

Memory Benchmarks



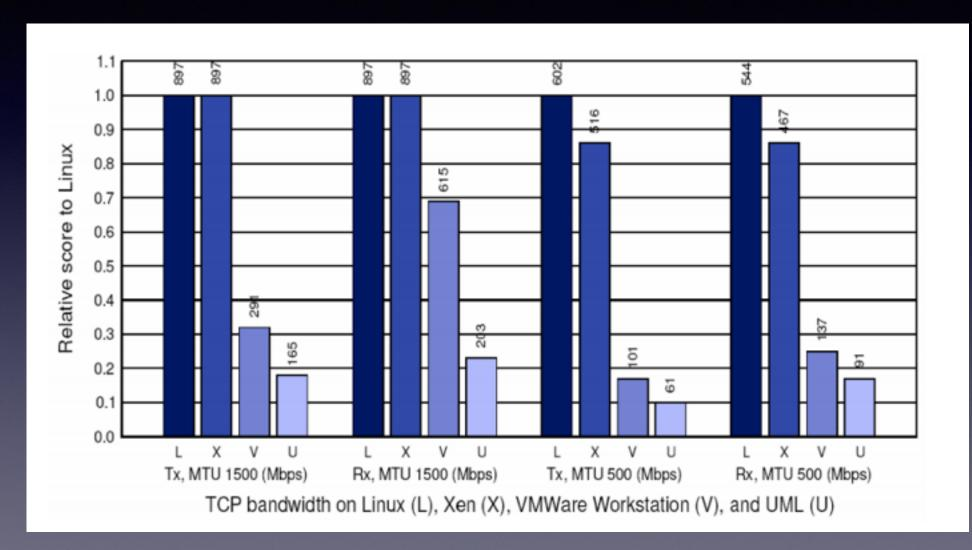
I/O Virtualization

- Need to minimize cost of transferring bulk data via Xen
 - copying costs time
 - copying pollutes caches
 - copying requires intermediate memory
- Device classes
 - network
 - disk
 - graphics

I/O Virtualization

- Xen uses rings of buffer descriptors
 - descriptors are small, cheap to copy and validate
 - descriptors refer to bulk data
 - no need to map or copy the data into Xen's address space
 - exception: checking network packet headers prior to TX
- Use zero-copy DMA to transfer bulk data between hardware and guest OS
 - net TX: DMA packet payload separately from header
 - net RX: page-flip receive buffers into guest address space

TCP Results



Other Nice Ideas

- Domain 0:
 - run the VMM management at user level
 - easier to debug
- Network and disk are virtual devices
 - virtual block devices: similar to SCSI disks
 - model each guest OS has a virtual network interface connected to a virtual firewall router