#### CSE P 501 – Compilers

#### LL and Recursive-Descent Parsing Hal Perkins Winter 2008

## Agenda

- Top-Down Parsing
- Predictive Parsers
- LL(k) Grammars
- Recursive Descent
- Grammar Hacking
  - Left recursion removal
  - Factoring

## Basic Parsing Strategies (1)

#### Bottom-up

- Build up tree from leaves
  - Shift next input or reduce a handle
  - Accept when all input read and reduced to start symbol of the grammar

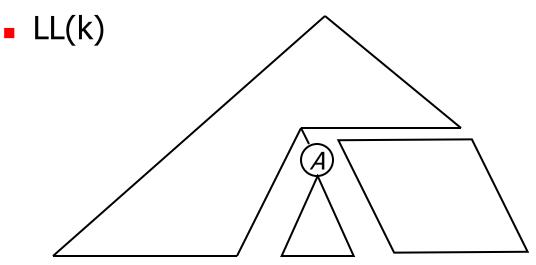
LR(k) and subsets (SLR(k), LALR(k), ...)

remaining input

## **Basic Parsing Strategies (2)**

#### Top-Down

- Begin at root with start symbol of grammar
- Repeatedly pick a non-terminal and expand
- Success when expanded tree matches input



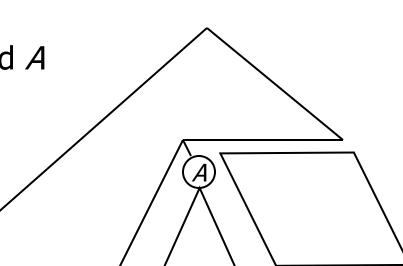
#### **Top-Down Parsing**

- Situation: have completed part of a derivation  $S = >* wA\alpha = >* wxy$
- Basic Step: Pick some production

 $A ::= \beta_1 \beta_2 \dots \beta_n$ 

that will properly expand *A* to match the input

 Want this to be deterministic



#### **Predictive Parsing**

 If we are located at some non-terminal A, and there are two or more possible productions

$$A ::= \alpha$$

$$A ::= \beta$$

we want to make the correct choice by looking at just the next input symbol

 If we can do this, we can build a *predictive parser* that can perform a top-down parse without backtracking

#### Example

- Programming language grammars are often suitable for predictive parsing
- Typical example

If the first part of the unparsed input begins with the tokens

#### IF LPAREN ID(x) ...

we should expand *stmt* to an if-statement

## LL(k) Property

- A grammar has the LL(1) property if, for all non-terminals A, if productions
   A ::= α and A ::= β both appear in the grammar, then it is the case that FIRST(α) ∩ FIRST(β) = Ø
- If a grammar has the LL(1) property, we can build a predictive parser for it that uses 1-symbol lookahead

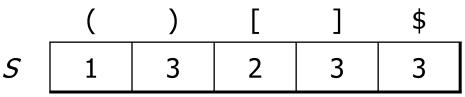
# LL(k) Parsers An LL(k) parser Scans the input Left to right Constructs a Leftmost derivation

- Looking ahead at most k symbols
- 1-symbol lookahead is enough for many practical programming language grammars

LL(k) for k>1 is very rare in practice

#### Table-Driven LL(k) Parsers

- As with LR(k), a table-driven parser can be constructed from the grammar
- Example
  - S ::= (S) S
     S ::= [S] S
  - 3. *S* ::= ε
- Table



# LL vs LR (1)

- Table-driven parsers for both LL and LR can be automatically generated by tools
- LL(1) has to make a decision based on a single non-terminal and the next input symbol
- LR(1) can base the decision on the entire left context (i.e., contents of the stack) as well as the next input symbol

# LL vs LR (2)

- ... LR(1) is more powerful than LL(1)
   Includes a larger set of grammars
- ∴ (editorial opinion) If you're going to use a tool-generated parser, might as well use LR
  - But there are some very good LL parser tools out there (ANTLR, JavaCC, ...) that might win for non-LLvsLR reasons

#### **Recursive-Descent Parsers**

- An advantage of top-down parsing is that it is easy to implement by hand
- Key idea: write a function (procedure, method) corresponding to each nonterminal in the grammar
  - Each of these functions is responsible for matching its non-terminal with the next part of the input

#### **Example: Statements**

Grammar
 *stmt* ::= *id* = *exp*;
 | return *exp*;
 | if ( *exp* ) *stmt* | while ( *exp* ) *stmt*

Method for this grammar rule
 // parse stmt ::= id=exp; | ...
 void stmt() {
 switch(nextToken) {
 RETURN: returnStmt(); break;
 IF: ifStmt(); break;
 WHILE: whileStmt(); break;
 ID: assignStmt(); break;
 }

#### Example (cont)

// parse while (exp) stmt
void whileStmt() {
 // skip ``while ("
 getNextToken();
 getNextToken();

// parse condition
exp();

// skip ``)"
getNextToken();

```
// parse stmt
stmt();
```

```
// parse return exp ;
void returnStmt() {
    // skip "return"
    getNextToken();
```

```
// parse expression
exp();
```

```
// skip ``;"
getNextToken();
```

}

}

#### **Invariant for Functions**

- The parser functions need to agree on where they are in the input
- Useful invariant: When a parser function is called, the current token (next unprocessed piece of the input) is the token that begins the expanded non-terminal being parsed
  - Corollary: when a parser function is done, it must have completely consumed input correspond to that non-terminal

#### **Possible Problems**

- Two common problems for recursivedescent (and LL(1)) parsers
  - Left recursion (e.g.,  $E ::= E + T \mid ...$ )
  - Common prefixes on the right hand side of productions

#### Left Recursion Problem

Grammar rule
 expr ::= expr + term
 term

And the bug is????

Code // parse expr ::= ... void expr() { expr(); if (current token is PLUS) { getNextToken(); term(); }

#### Left Recursion Problem

- If we code up a left-recursive rule as-is, we get an infinite recursion
- Non-solution: replace with a rightrecursive rule
  - *expr* ::= *term* + *expr* | *term*
  - Why isn't this the right thing to do?

#### Left Recursion Solution

- Rewrite using right recursion and a new nonterminal
- Original: expr ::= expr + term | term
- New

*expr* ::= *term exprtail exprtail* ::= + *term exprtail* | ε

- Properties
  - No infinite recursion if coded up directly
  - Maintains left associatively (required)

#### Another Way to Look at This

Observe that *expr* ::= *expr* + *term* | *term* generates the sequence term + term + term + ... + termWe can sugar the original rule to show this  $expr ::= term \{ + term \}^*$ 

This leads directly to parser code

#### Code for Expressions (1)

```
// parse
// expr ::= term { + term }*
void expr() {
    term();
    while (next symbol is PLUS) {
        getNextToken();
        term()
     }
}
```

```
// parse
// term ::= factor { * factor }*
void term() {
    factor();
    while (next symbol is TIMES) {
        getNextToken();
        factor()
    }
}
```

#### Code for Expressions (2)

```
// parse
// factor ::= int | id | ( expr )
void factor() {
```

```
switch(nextToken) {
```

```
case INT:
process int constant;
getNextToken();
break;
```

```
case ID:
    process identifier;
    getNextToken();
    break;
case LPAREN:
    getNextToken();
    expr();
    getNextToken();
}
```

. . .

}

What About Indirect Left Recursion?

A grammar might have a derivation that leads to a left recursion

$$A \Longrightarrow \beta_1 \Longrightarrow \beta_n \Longrightarrow A \gamma$$

- There are systematic ways to factor such grammars
  - See the book

#### Left Factoring

- If two rules for a non-terminal have right hand sides that begin with the same symbol, we can't predict which one to use
- Solution: Factor the common prefix into a separate production

#### Left Factoring Example

Original grammar
 *ifStmt* ::= if ( *expr* ) *stmt* | if ( *expr* ) *stmt* else *stmt* Factored grammar
 *ifStmt* ::= if ( *expr* ) *stmt ifTail ifTail* ::= else *stmt* | ε

#### Parsing if Statements

 But it's easiest to just code up the "else matches closest if" rule directly // parse // if (expr) stmt [ else stmt ] void ifStmt() { getNextToken(); getNextToken(); expr(); getNextToken(); stmt(); if (next symbol is ELSE) { getNextToken(); stmt(); }

#### **Another Lookahead Problem**

- In languages like FORTRAN, parentheses are used for array subscripts
- A FORTRAN grammar includes something like factor ::= id ( subscripts ) | id ( arguments ) | ...
- When the parser sees "*id* (", how can it decide whether this begins an array element reference or a function call?

#### Two Ways to Handle *id* (?)

- Use the type of *id* to decide
  - Requires declare-before-use restriction if we want to parse in 1 pass
- Use a covering grammar *factor* ::= *id* ( *commaSeparatedList* ) | ... and fix later when more information is available

#### **Top-Down Parsing Concluded**

- Works with a smaller set of grammars than bottom-up, but can be done for most sensible programming language constructs
- If you need to write a quick-n-dirty parser, recursive descent is often the method of choice

#### Parsing Concluded

- That's it!
- On to the rest of the compiler
- Coming attractions
  - Intermediate representations (ASTs etc.)
  - Semantic analysis (including type checking)
  - Symbol tables
  - & more...