CSE P 501 – Compilers

LL and Recursive-Descent Parsing Hal Perkins Autumn 2009

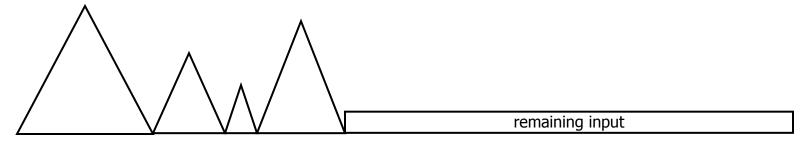
Agenda

- Top-Down Parsing
- Predictive Parsers
- LL(k) Grammars
- Recursive Descent
- Grammar Hacking
 - Left recursion removal
 - Factoring

1

Basic Parsing Strategies (1)

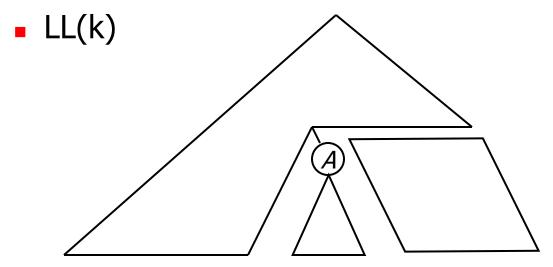
- Bottom-up
 - Build up tree from leaves
 - Shift next input or reduce a handle
 - Accept when all input read and reduced to start symbol of the grammar
 - LR(k) and subsets (SLR(k), LALR(k), ...)





Basic Parsing Strategies (2)

- Top-Down
 - Begin at root with start symbol of grammar
 - Repeatedly pick a non-terminal and expand
 - Success when expanded tree matches input



Top-Down Parsing

Situation: have completed part of a derivation

$$S = > * wA\alpha = > * wxy$$

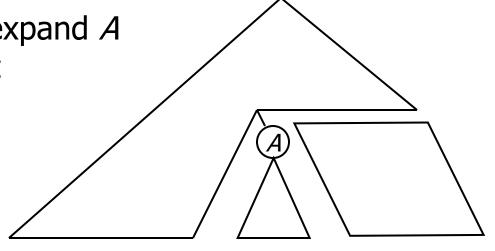
Basic Step: Pick some production

$$A ::= \beta_1 \beta_2 \dots \beta_n$$

that will properly expand A

to match the input

 Want this to be deterministic



Predictive Parsing

If we are located at some non-terminal A, and there are two or more possible productions

$$A ::= \alpha$$

 $A ::= \beta$

we want to make the correct choice by looking at just the next input symbol

 If we can do this, we can build a predictive parser that can perform a top-down parse without backtracking

Example

- Programming language grammars are often suitable for predictive parsing
- Typical example

If the first part of the unparsed input begins with the tokens

```
IF LPAREN ID(x) ...
```

we should expand *stmt* to an if-statement

LL(k) Property

- A grammar has the LL(1) property if, for all non-terminals A, if productions $A ::= \alpha$ and $A ::= \beta$ both appear in the grammar, then it is the case that FIRST(α) \cap FIRST(β) = \emptyset
- If a grammar has the LL(1) property, we can build a predictive parser for it that uses 1-symbol lookahead

LL(k) Parsers

- An LL(k) parser
 - Scans the input Left to right
 - Constructs a Leftmost derivation
 - Looking ahead at most k symbols
- 1-symbol lookahead is enough for many practical programming language grammars
 - LL(k) for k>1 is very rare in practice



Table-Driven LL(k) Parsers

- As with LR(k), a table-driven parser can be constructed from the grammar
- Example

3.
$$S := \varepsilon$$

Table

	()	[]	\$
5	1	3	2	3	3

LL vs LR (1)

- Table-driven parsers for both LL and LR can be automatically generated by tools
- LL(1) has to make a decision based on a single non-terminal and the next input symbol
- LR(1) can base the decision on the entire left context (i.e., contents of the stack) as well as the next input symbol

LL vs LR (2)

- LR(1) is more powerful than LL(1)
 - Includes a larger set of grammars
- ∴ (editorial opinion) If you're going to use a tool-generated parser, might as well use LR
 - But there are some very good LL parser tools out there (ANTLR, JavaCC, ...) that might win for non-LLvsLR reasons



Recursive-Descent Parsers

- An advantage of top-down parsing is that it is easy to implement by hand
- Key idea: write a function (procedure, method) corresponding to each nonterminal in the grammar
 - Each of these functions is responsible for matching its non-terminal with the next part of the input

Example: Statements

Grammar

```
Method for this grammar rule
// parse stmt ::= id=exp; | ...
void stmt() {
    switch(nextToken) {
        RETURN: returnStmt(); break;
        IF: ifStmt(); break;
        WHILE: whileStmt(); break;
        ID: assignStmt(); break;
    }
}
```

Example (cont)

```
// parse while (exp) stmt
void whileStmt() {
   // skip "while ("
   getNextToken();
   getNextToken();
   // parse condition
   exp();
   // skip ")"
   getNextToken();
   // parse stmt
   stmt();
```

```
// parse return exp;
void returnStmt() {
    // skip "return"
    getNextToken();

    // parse expression
    exp();

    // skip ";"
    getNextToken();
}
```



Invariant for Functions

- The parser functions need to agree on where they are in the input
- Useful invariant: When a parser function is called, the current token (next unprocessed piece of the input) is the token that begins the expanded non-terminal being parsed
 - Corollary: when a parser function is done, it must have completely consumed input correspond to that non-terminal



Possible Problems

- Two common problems for recursivedescent (and LL(1)) parsers
 - Left recursion (e.g., *E* ::= *E* + *T* | ...)
 - Common prefixes on the right hand side of productions



Left Recursion Problem

```
• Grammar rule
expr ::= expr + term
| term
```

And the bug is????

```
Code
// parse expr ::= ...
void expr() {
  expr();
  if (current token is
                   PLUS) {
       getNextToken();
       term();
```

•

Left Recursion Problem

- If we code up a left-recursive rule as-is, we get an infinite recursion
- Non-solution: replace with a rightrecursive rule

```
expr ::= term + expr | term
```

Why isn't this the right thing to do?

1

Left Recursion Solution

- Rewrite using right recursion and a new nonterminal
- Original: expr ::= expr + term | term
- New

```
expr ::= term exprtail
exprtail ::= + term exprtail | ε
```

- Properties
 - No infinite recursion if coded up directly
 - Maintains left associatively (required)

Another Way to Look at This

Observe that

```
expr ::= expr + term | term
generates the sequence
term + term + term + ... + term
```

We can sugar the original rule to show this

```
expr ::= term \{ + term \}^*
```

This leads directly to parser code

Code for Expressions (1)

```
// parse
// expr ::= term { + term }*
void expr() {
    term();
    while (next symbol is PLUS) {
        getNextToken();
        term()
    }
}
```

```
// parse
// term ::= factor { * factor }*
void term() {
   factor();
   while (next symbol is TIMES) {
       getNextToken();
       factor()
   }
}
```

Code for Expressions (2)

```
// parse
// factor ::= int | id | ( expr )
                                     case ID:
void factor() {
                                          process identifier;
                                          getNextToken();
 switch(nextToken) {
                                          break;
                                     case LPAREN:
   case INT:
                                          getNextToken();
        process int constant;
                                          expr();
        getNextToken();
        break;
                                          getNextToken();
```



 A grammar might have a derivation that leads to a left recursion

$$A => \beta_1 => \beta_n => A \gamma$$

- There are systematic ways to factor such grammars
 - See the book



Left Factoring

- If two rules for a non-terminal have right hand sides that begin with the same symbol, we can't predict which one to use
- Solution: Factor the common prefix into a separate production

Left Factoring Example

Original grammar

```
ifStmt ::= if ( expr ) stmt
| if ( expr ) stmt else stmt
```

Factored grammar

```
ifStmt ::= if ( expr ) stmt ifTail
ifTail ::= else stmt | ε
```

Parsing if Statements

 But it's easiest to just code up the "else matches closest if" rule directly

```
// parse
// if (expr) stmt [else stmt]
void ifStmt() {
   getNextToken();
   getNextToken();
   expr();
   getNextToken();
   stmt();
   if (next symbol is ELSE) {
        getNextToken();
        stmt();
```



Another Lookahead Problem

- In languages like FORTRAN, parentheses are used for array subscripts
- A FORTRAN grammar includes something like factor ::= id (subscripts) | id (arguments) | ...
- When the parser sees "id (", how can it decide whether this begins an array element reference or a function call?

4

Two Ways to Handle id (?)

- Use the type of id to decide
 - Requires declare-before-use restriction if we want to parse in 1 pass
- Use a covering grammar

```
factor ::= id ( commaSeparatedList ) | ...
```

and fix later when more information is available



Top-Down Parsing Concluded

- Works with a smaller set of grammars than bottom-up, but can be done for most sensible programming language constructs
- If you need to write a quick-n-dirty parser, recursive descent is often the method of choice



Parsing Concluded

- That's it!
- On to the rest of the compiler
- Coming attractions
 - Intermediate representations (ASTs etc.)
 - Semantic analysis (including type checking)
 - Symbol tables
 - & more...