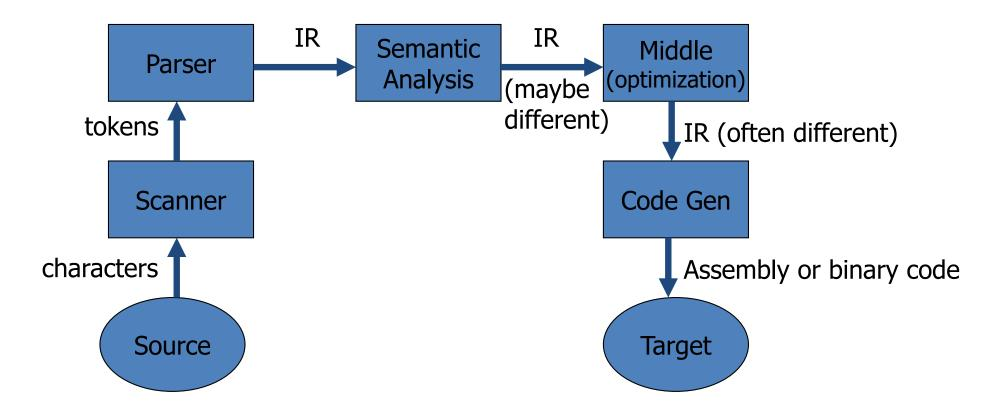
#### CSE 401/M501 – Compilers

#### Intermediate Representations Hal Perkins Spring 2018

# Agenda

- Survey of Intermediate Representations
  - Graphical
    - Concrete/Abstract Syntax Trees (ASTs)
    - Control Flow Graph
    - Dependence Graph
  - Linear Representations
    - Stack Based
    - 3-Address
- Several of these will show up as we explore program analysis and optimization

# Compiler Structure (review)



#### Intermediate Representations

In most compilers, the parser builds an intermediate representation of the program

- Typically an AST, as in the MiniJava project

- Rest of the compiler transforms the IR to improve ("optimize") it and eventually translate to final target code
  - Typically will transform initial IR to one or more different IRs along the way
- Some general examples now; more specifics later as needed

# **IR** Design

- Decisions affect speed and efficiency of the rest of the compiler
  - General rule: compile time is important, but performance/quality of generated code often more important
  - Typical case for production code: compile a few times, run many times
    - Although the reverse is true during development
  - So make choices that improve compile time as long as they don't compromise the result

# **IR** Design

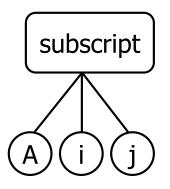
- Desirable properties
  - Easy to generate
  - Easy to manipulate
  - Expressive
  - Appropriate level of abstraction
- Different tradeoffs depending on compiler goals
- Different tradeoffs in different parts of the same compiler
  - So often different IRs in different parts

# IR Design Taxonomy

- Structure
  - Graphical (trees, graphs, etc.)
  - Linear (code for some abstract machine)
  - Hybrids are common (e.g., control-flow graphs whose nodes are basic blocks of linear code)
- Abstraction Level
  - High-level, near to source language
  - Low-level, closer to machine (exposes more details to compiler)

#### **Examples: Array Reference**

A[i,j]



or

 $t1 \leftarrow A[i,j]$ 

- load 1 => r1
- sub rj,r1 => r2
- loadl 10 => r3
- mult r2,r3 => r4
- sub ri,r1 => r5
- add r4,r5 => r6
- loadl @A => r7
- add r7,r6 => r8
- load r8 => r9

## Levels of Abstraction

- Key design decision: how much detail to expose
  - Affects possibility and profitability of various optimizations
    - Depends on compiler phase: some semantic analysis & optimizations are easier with high-level IRs close to the source code. Low-level usually preferred for other optimizations, register allocation, code generation, etc.
  - Structural (graphical) IRs are typically fairly high-level
     but are also used for low-level
  - Linear IRs are typically low-level
  - But these generalizations don't always hold

## **Graphical IRs**

- IRs represented as a graph (or tree)
- Nodes and edges typically reflect some structure of the program
  - E.g., source code, control flow, data dependence
- May be large (especially syntax trees)
- High-level examples: syntax trees, DAGs
   Generally used in early phases of compilers
- Other examples: control flow graphs and data dependency graphs
  - Often used in optimization and code generation

### **Concrete Syntax Trees**

- The full grammar is needed to guide the parser, but contains many extraneous details
  - Chain productions
  - Rules that control precedence and associativity
- Typically the full syntax tree does not need to be used explicitly

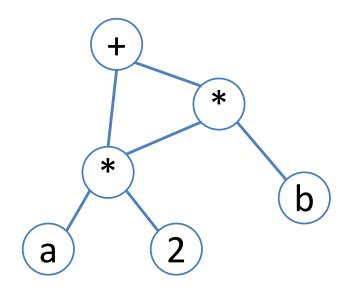
## Abstract Syntax Trees

- Want only essential structural information

   Omit extra junk
- Can be represented explicitly as a tree or in a linear form
  - Example: LISP/Scheme/Racket S-expressions are essentially ASTs
- Common output from parser; used for static semantics (type checking, etc.) and sometimes high-level optimizations

# DAGs (Directed Acyclic Graphs)

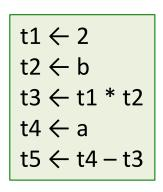
- Variation on ASTs with shared substructures
- Pro: saves space, exposes redundant subexpressions
- Con: less flexibility if part needs to be changed



## Linear IRs

- Pseudo-code for some abstract machine
- Level of abstraction varies
- Simple, compact data structures

   Commonly used: arrays, linked structures
- Examples: 3-address code, stack machine code



- Fairly compactCompiler can
  - control reuse of names – clever choice can reveal optimizations
- ILOC & similar code

push 2 push b multiply push a subtract

- Each instruction
   consumes top of stack
   & pushes result
- Very compact
- Easy to create and interpret
- Java bytecode, MSIL

## Abstraction Levels in Linear IR

- Linear IRs can also be close to the source language, very low-level, or somewhere in between.
- Example: Linear IRs for C array reference a[i][j+2]

- High-level: 
$$t1 \leftarrow a[i,j+2]$$

# More IRs for a[i][j+2]

- Medium-level
  - t1 ← j + 2
  - t2 ← i \* 20
  - t3 ← t1 + t2
  - t4 ← 4 \* t3
  - $\mathsf{t5} \leftarrow \mathsf{addr} \ \mathsf{a}$
  - t6 ← t5 + t4
  - t7 ← \*t6

- Low-level
  - $r1 \leftarrow [fp-4]$
  - $r2 \leftarrow r1 + 2$
  - $r3 \leftarrow [fp-8]$
  - r4 ← r3 \* 20
  - $r5 \leftarrow r4 + r2$
  - $r6 \leftarrow 4 * r5$
  - $r7 \leftarrow fp 216$
  - f1 ← [r7+r6]

## Abstraction Level Tradeoffs

- High-level: good for some high-level optimizations, semantic checking; but can't optimize things that are hidden – like address arithmetic for array subscripting
- Low-level: need for good code generation and resource utilization in back end but loses some semantic knowledge (e.g., variables, data aggregates, source relationships)
- Medium-level: more detail but keeps more higher-level semantic information – great for machine-independent optimizations. Many (all?) optimizing compilers work at this level
- Many compilers use all 3 in different phases

# Three-Address Code (TAC)

- Usual form: x ← y op z
  - One operator
  - Maximum of 3 names
  - (Copes with: nullary x ← y and unary x ← op y)
- Eg: x = 2 \* (m + n) becomes

 $t1 \leftarrow m + n; \quad t2 \leftarrow 2 * t1; \quad x \leftarrow t2$ 

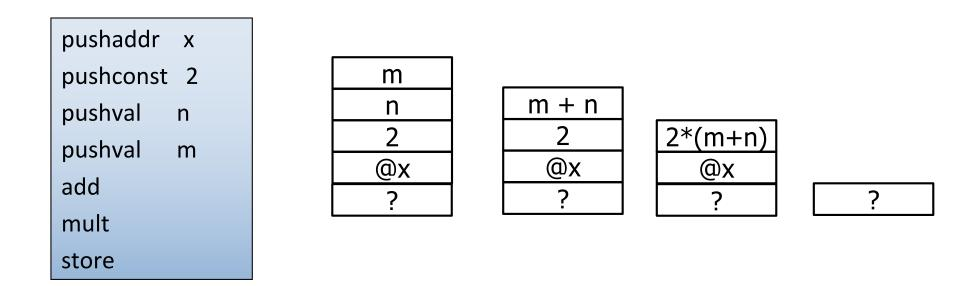
- You may prefer: add t1, m, n; mul t2, 2, t1; mov x, t2
- Invent as many new temp names as needed. "expression temps" don't correspond to any user variables; de-anonymize expressions
- Store in a quad(ruple)
  - <lhs, rhs1, op, rhs2>

## **Three Address Code**

- Advantages
  - Resembles code for actual machines
  - Explicitly names intermediate results
  - Compact
  - Often easy to rearrange
- Various representations
  - Quadruples, triples, SSA (Static Single Assignment)
  - We will see much more of this...

## Stack Machine Code Example

Hypothetical code for x = 2 \* (m + n)



Compact: common opcodes just 1 byte wide; instructions have 0 or 1 operand

# Stack Machine Code

- Originally used for stack-based computers (famous example: B5000, ~1961)
- Often used for virtual machines:
  - Pascal pcode
  - Forth
  - Java bytecode in a .class files (generated by Java compiler)
  - MSIL in a .dll or .exe assembly (generated by C#/F#/VB compiler)
- Advantages
  - Compact; mostly 0-address opcodes (fast download over network)
  - Easy to generate; easy to write a front-end compiler, leaving the 'heavy lifting' and optimizations to the JIT
  - Simple to interpret or compile to machine code
- Disadvantages
  - Somewhat inconvenient/difficult to optimize directly
  - Does not match up with modern chip architectures

# Hybrid IRs

• Combination of structural and linear

• Level of abstraction varies

 Most common example: control-flow graph (CFG)

# Control Flow Graph (CFG)

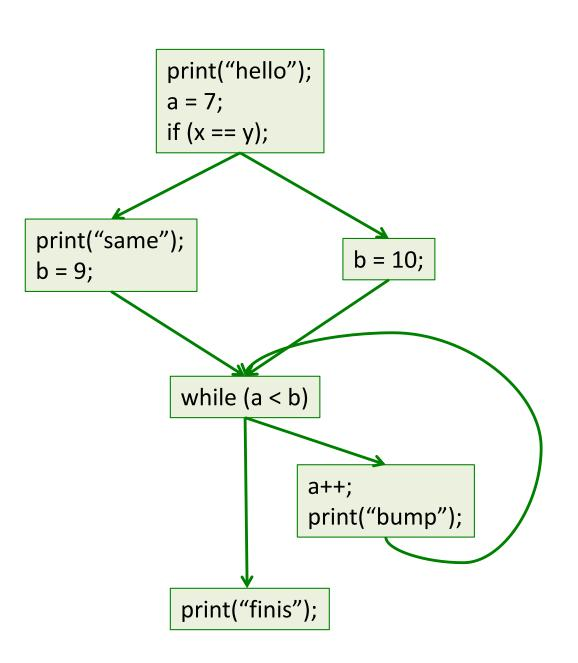
- Nodes: *basic blocks*
- Edges: represent possible flow of control from one block to another, i.e., possible execution orderings
  - Edge from A to B if B could execute immediately after A in some possible execution
- Required for much of the analysis done during optimization phases

## **Basic Blocks**

- Fundamental concept in analysis/optimization
- A *basic block* is:
  - A sequence of code
  - One entry, one exit
  - Always executes as a single unit ("straightline code") so it can be treated as an indivisible unit
    - We'll ignore exceptions, at least for now
- Usually represented as some sort of a list although Trees/DAGs are possible

# **CFG Example**

print("hello"); a=7; if (x == y) { print("same"); b = 9; } else { b = 10; while (a < b) { a++; print("bump"); print("finis");



#### Basic Blocks: Start with Tuples

1 i = 1	10 i = i + 1
2 j = 1	11 if i <= 10 goto #2
3 t1 = 10 * i	12 i = 1
4 t2 = t1 + j	13 t5 = i - 1
5 t3 = 8 * t2	14 t6 = 88 * t5
6 t4 = t3 - 88	15 a[t6] = 1
7 a[t4] = 0	16 i = i + 1
8 j = j + 1	17 if i <= 10 goto #13
9 if j <= 10 goto #3	

Typical "tuple stew" - IR generated by traversing an AST

Partition into **Basic Blocks**:

- Sequence of consecutive instructions
- No jumps into the middle of a BB
- No jumps out of the middles of a BB
- "I've started, so I'll finish"
- (Ignore exceptions)

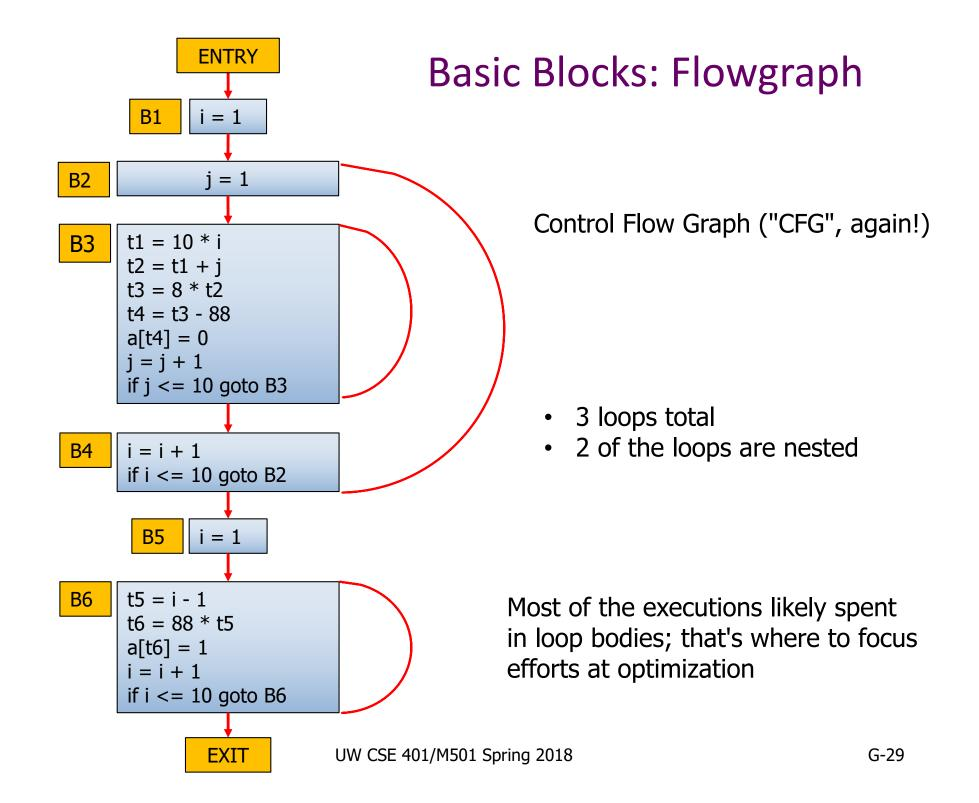
#### **Basic Blocks: Leaders**

```
1 i = 1
                                 10 i = i + 1
2 j = 1
                                 11 if i <= 10 goto #2
3 t1 = 10 * i
                                12 i = 1
4 t2 = t1 + j
                                13 t5 = i - 1
5 t3 = 8 * t2
                                14 t6 = 88 * t5
6 t4 = t3 - 88
                                15 a[t6] = 1
7 a[t4] = 0
                                16 i = i + 1
8 j = j + 1
                                17 if i <= 10 goto #13
9 if j <= 10 goto #3
```

Identify Leaders (first instruction in a basic block):

- First instruction is a leader
- Any target of a branch/jump/goto
- Any instruction immediately after a branch/jump/goto

Leaders in red. Why is each leader a leader?



# Identifying Basic Blocks: Recap

- Perform linear scan of instruction stream
- A basic blocks begins at each instruction that is:
  - The beginning of a method
  - The target of a branch
  - Immediately follows a branch or return

# **Dependency Graphs**

- Often used in conjunction with another IR
- Data dependency: edges between nodes that reference common data
- Examples
  - Block A defines x then B reads it (RAW read after write)
  - Block A reads x then B writes it (WAR "antidependence)
  - Blocks A and B both write x (WAW) order of blocks must reflect original program semantics
- These restrict reorderings the compiler can do

## What IR to Use?

- Common choice: all(!)
  - AST used in early stages of the compiler
    - Closer to source code
    - Good for semantic analysis
    - Facilitates some higher-level optimizations
  - Lower to linear IR for optimization and codegen
    - Closer to machine code
    - Exposes machine-related optimizations
    - Use to build control-flow graph
  - Hybrid (graph + linear IR = CFG) for dataflow & opt

## **Coming Attractions**

- Survey of compiler "optimizations"
   Analysis and transformations (including SSA)
- Back-end organization in production compilers
  - Instruction selection and scheduling, register allocation
- Other topics depending on time