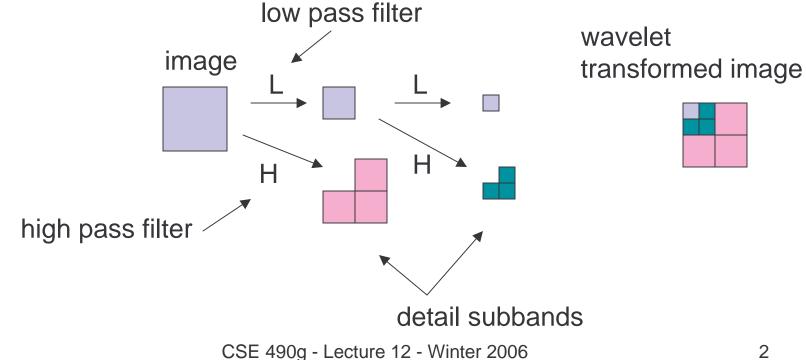
#### CSE 490 G Introduction to Data Compression Winter 2006

#### Wavelet Transform Coding PACW

#### Wavelet Transform

- Wavelet Transform
  - A family of transformations that filters the data into low resolution data plus detail data.



#### Wavelet Transformed Barbara (Enhanced)

Low



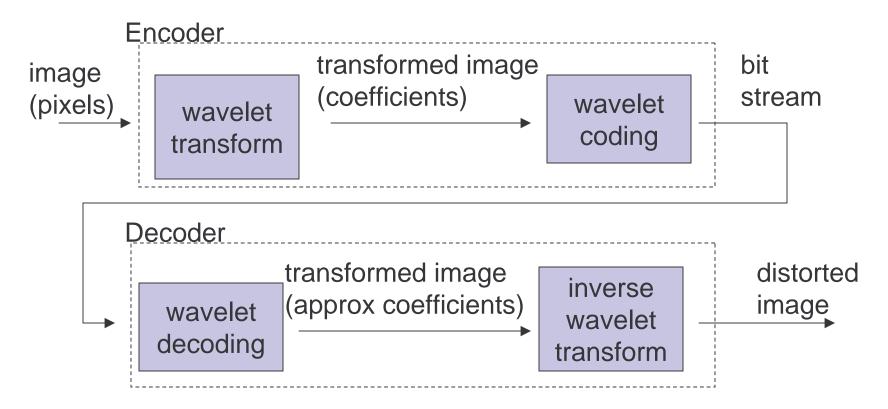
#### Wavelet Transformed Barbara (Actual)



most of the details are small so they are very dark.

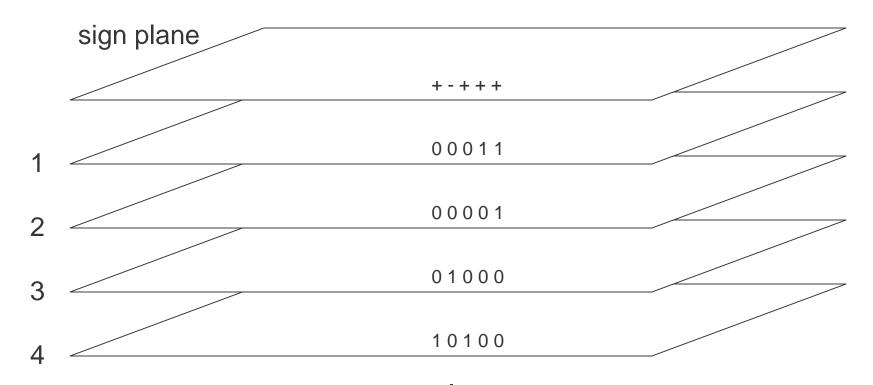
CSE 490g - Lecture 12 - Winter 2006

#### Wavelet Transform Compression



Wavelet coder transmits wavelet transformed image in bit plane order with the most significant bits first.

#### **Bit Planes of Coefficients**



#### Coefficients are normalized between -1 and 1

#### Why Wavelet Compression Works

- Wavelet coefficients are transmitted in bit-plane order.
  - In most significant bit planes most coefficients are 0 so they can be coded efficiently.
  - Only some of the bit planes are transmitted. This is where fidelity is lost when compression is gained.
- Natural progressive transmission

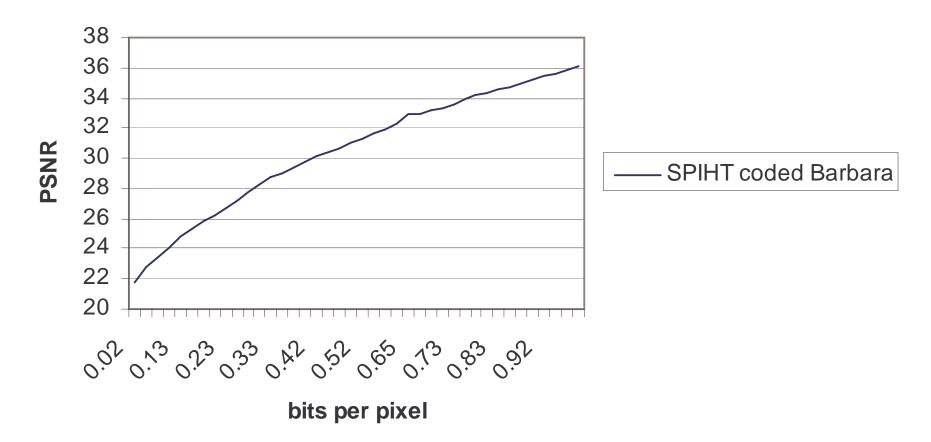






. . .

#### **Rate-Fidelity Curve**

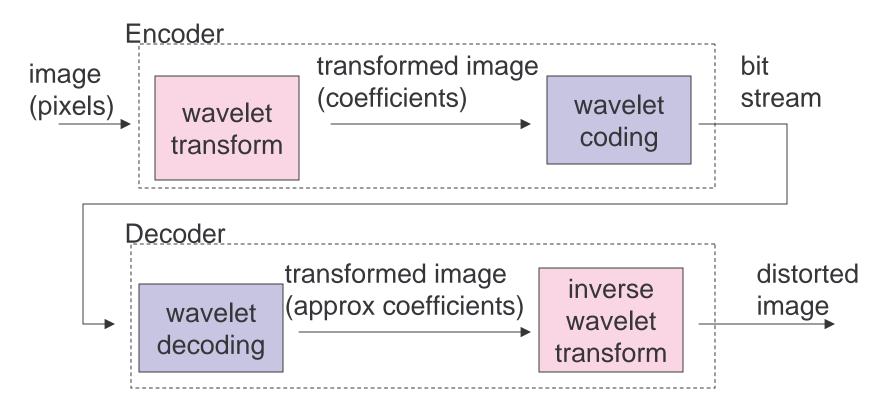


More bit planes of the wavelet transformed image that is sent the higher the fidelity.

#### Wavelet Coding Methods

- EZW Shapiro, 1993
  - Embedded Zerotree coding.
- SPIHT Said and Pearlman, 1996
  - Set Partitioning in Hierarchical Trees coding. Also uses "zerotrees".
- ECECOW Wu, 1997
  - Uses arithmetic coding with context.
- EBCOT Taubman, 2000
  - Uses arithmetic coding with different context.
- JPEG 2000 new standard based largely on EBCOT
- GTW Hong, Ladner 2000
  - Uses group testing which is closely related to Golomb codes
- PACW Ladner, Askew, Barney 2003
  - Like GTW but uses arithmetic coding

#### Wavelet Transform

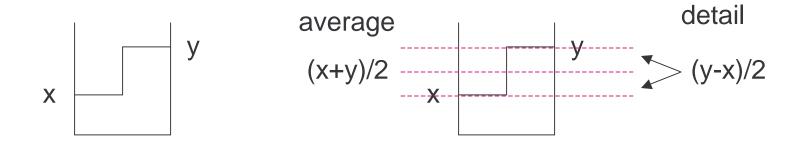


A wavelet transform decomposes the image into a low resolution version and details. The details are typically very small so they can be coded in very few bits.

CSE 490g - Lecture 12 - Winter 2006

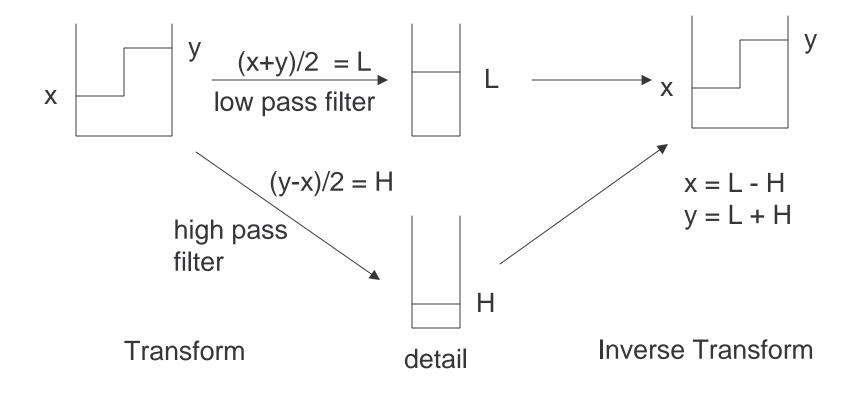
10

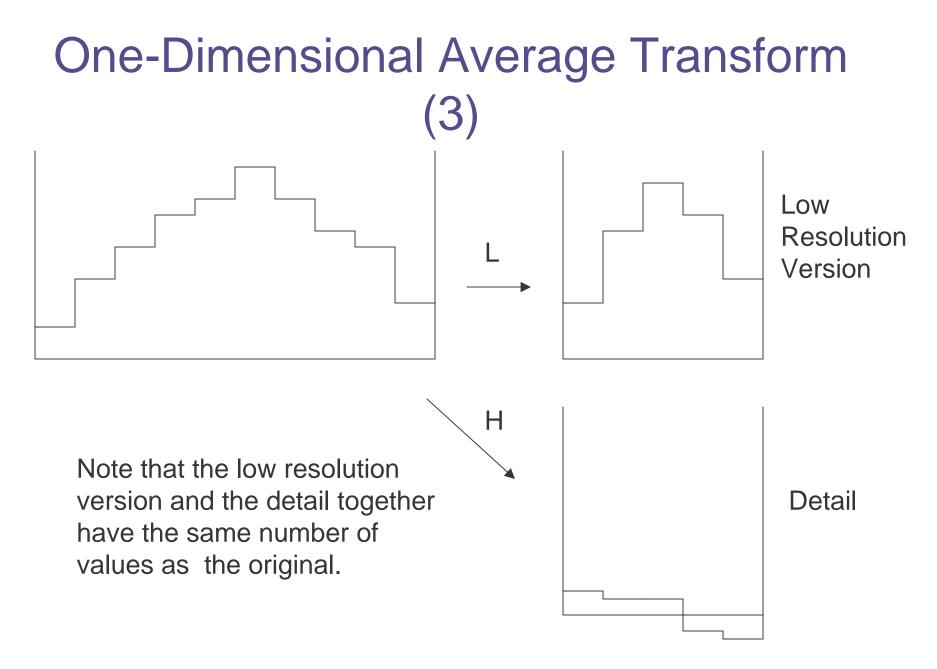
## One-Dimensional Average Transform (1)

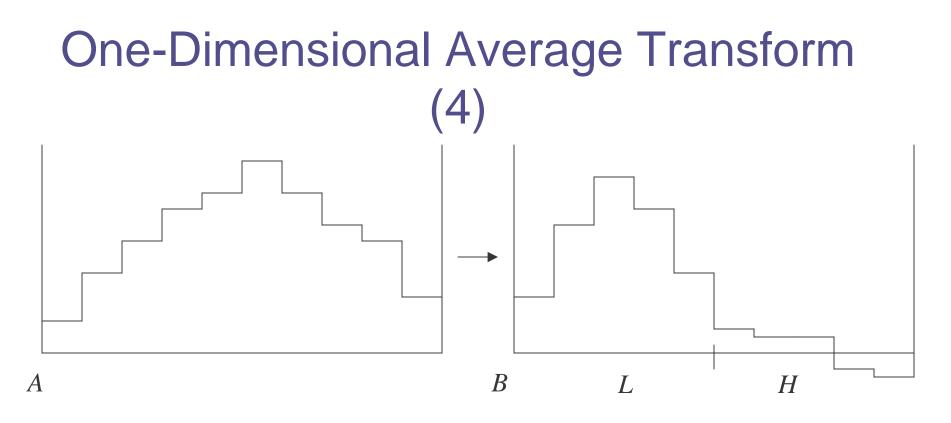


How do we represent two data points at lower resolution?

## One-Dimensional Average Transform (2)





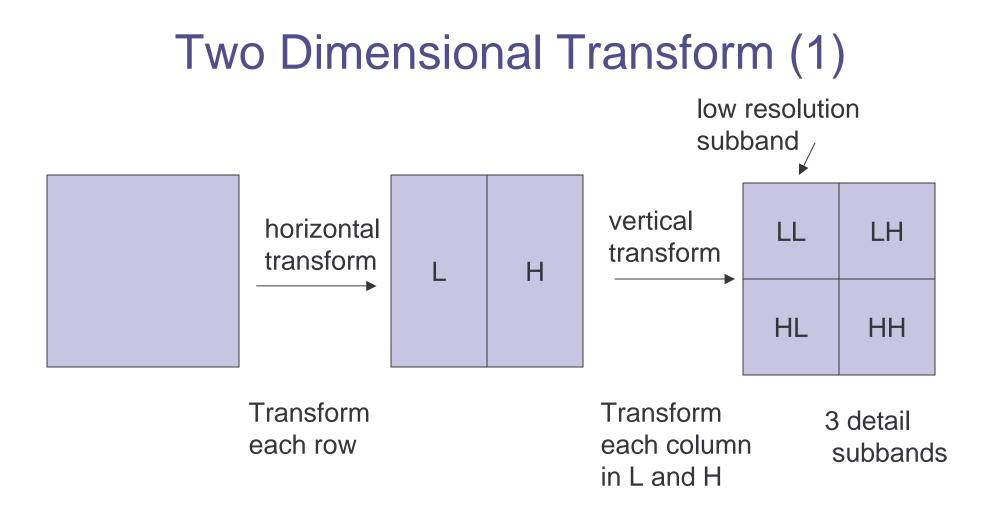


$$B[i] = \frac{1}{2}A[2i] + \frac{1}{2}A[2i+1], \quad 0 \le i < \frac{n}{2} \qquad \qquad L = B[0..n/2-1] \\ H = B[n/2..n-1] \\ B[n/2+i] = -\frac{1}{2}A[2i] + \frac{1}{2}A[2i+1], \quad 0 \le i < \frac{n}{2}$$

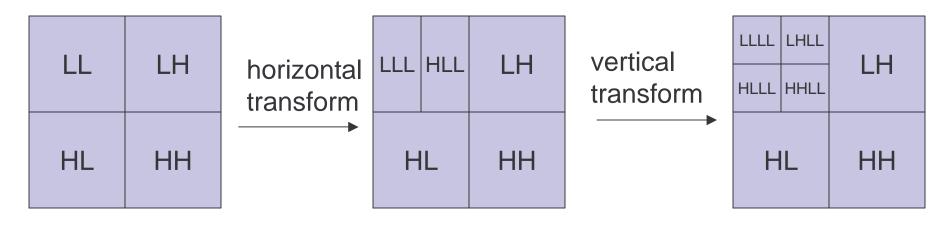
# One-Dimensional Average Inverse Transform $\int_{L} \int_{H} \int_{H} \int_{A} \int_$

$$A[2i] = B[i] - B[n/2 + i], \quad 0 \le i < \frac{n}{2}$$
$$A[2i+1] = B[i] + B[n/2 + i], \quad 0 \le i < \frac{n}{2}$$

B



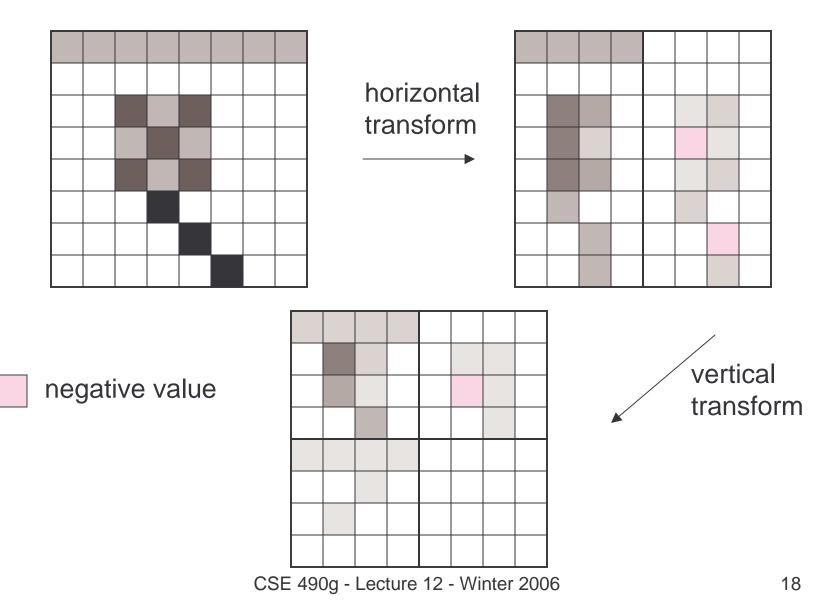
#### Two Dimensional Transform (1)




Transform each row in LL Transform each column in LLL and HLL

2 levels of transform gives 7 subbands.k levels of transform gives 3k + 1 subbands.

#### **Two Dimensional Average Transform**



#### Wavelet Transformed Image



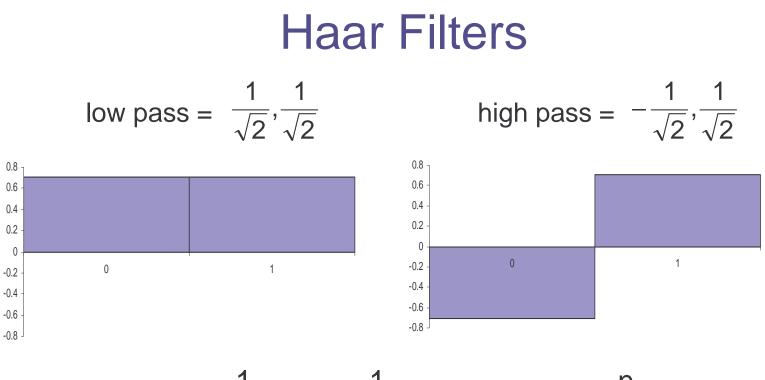
2 levels of wavelet transform1 low resolution subband6 detail subbands

#### Wavelet Transform Details

- Conversion to reals.
  - Convert gray scale to floating point.
  - Convert color to Y U V and then convert each to band to floating point. Compress separately.
- After several levels (3-8) of transform we have a matrix of floating point numbers called the wavelet transformed image (coefficients).

#### Wavelet Transforms

- Technically wavelet transforms are special kinds of linear transformations. Easiest to think of them as filters.
  - The filters depend only on a constant number of values. (bounded support)
  - Preserve energy (norm of the pixels = norm of the coefficients)
  - Inverse filters also have bounded support.
- Well-known wavelet transforms
  - Haar like the average but orthogonal to preserve energy. Not used in practice.
  - Daubechies 9/7 biorthogonal (inverse is not the transpose). Most commonly used in practice.

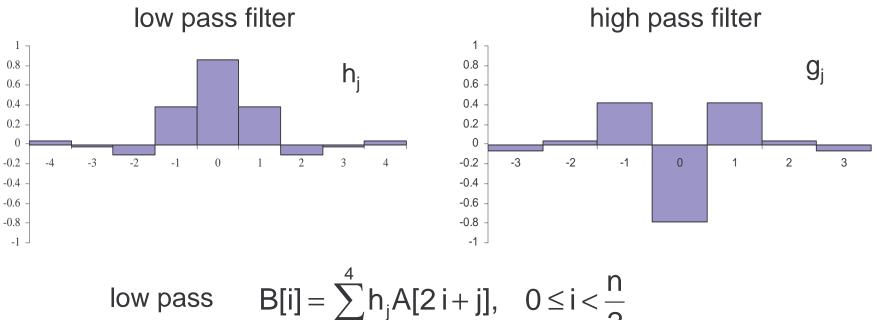


low pass 
$$B[i] = \frac{1}{\sqrt{2}} A[2i] + \frac{1}{\sqrt{2}} A[2i+1], \quad 0 \le i < \frac{n}{2}$$
  
high pass  $B[n/2+i] = -\frac{1}{\sqrt{2}} A[2i] + \frac{1}{\sqrt{2}} A[2i+1], \quad 0 \le i < \frac{n}{2}$ 

Want the sum of squares of the filter coefficients = 1 CSE 490g - Lecture 12 - Winter 2006

22

#### **Daubechies 9/7 Filters**



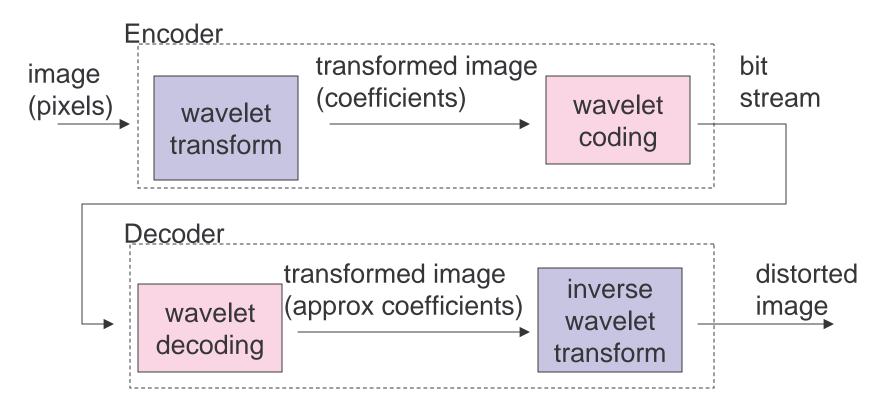
high pass 
$$B[n/2+i] = \sum_{j=-3}^{3} g_j A[2i+j], \quad 0 \le i < \frac{n}{2}$$

reflection used near boundaries

### Linear Time Complexity of 2D Wavelet Transform

- Let n = number of pixels and let b be the number of coefficients in the filters.
- One level of transform takes time
   O(bn)
- k levels of transform takes time proportional to
  bn + bn/4 + ... + bn/4<sup>k-1</sup> < (4/3)bn.</li>
- The wavelet transform is linear time when the filters have constant size.
  - The point of wavelets is to use constant size filters unlike many other transforms.

#### Wavelet Transform

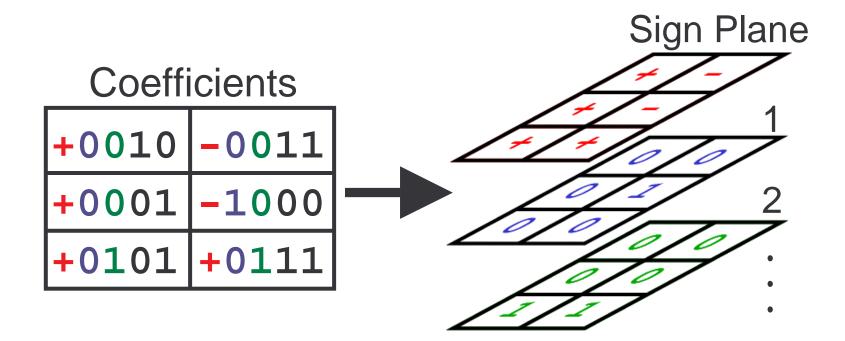


Wavelet coder transmits wavelet transformed image in bit plane order with the most significant bits first.

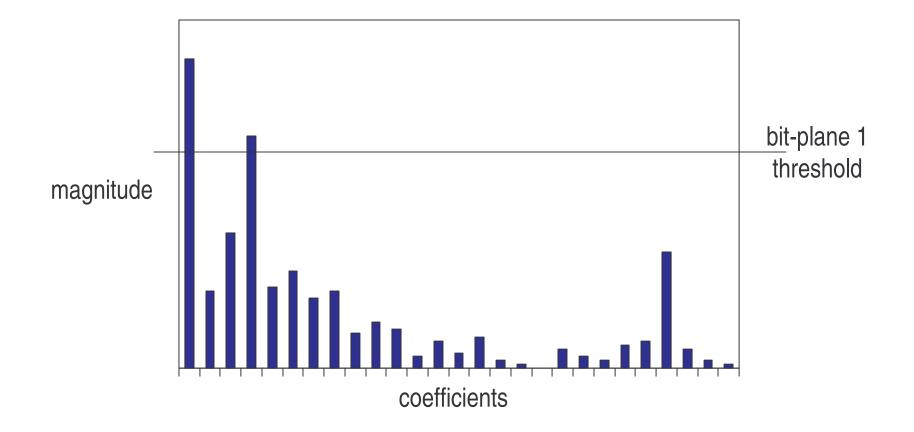
### Bit-Plane Coding

- Normalize the coefficients to be between –1 and 1
- Transmit one bit-plane at a time
- For each bit-plane
  - Significance pass: Find the newly significant coefficients, transmit their signs.
  - Refinement pass: transmit the bits of the known significant coefficients.

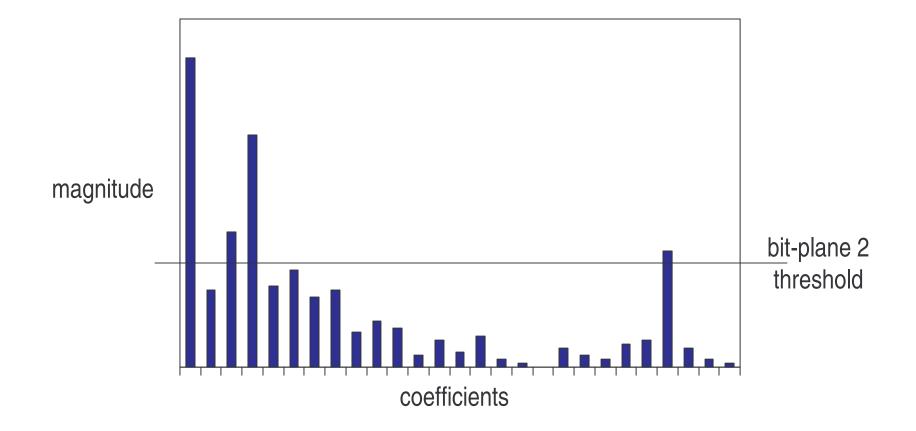
#### **Divide into Bit-Planes**



#### Significant Coefficients

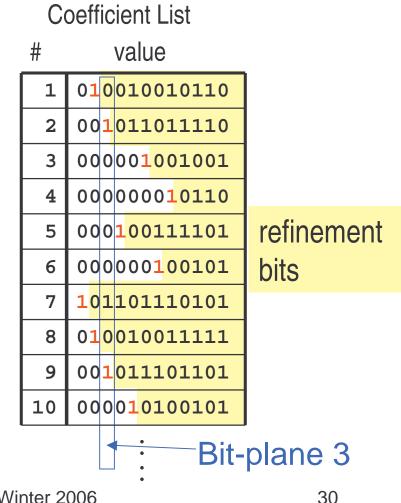



#### Significant Coefficients




#### Significance & Refinement Passes

- Code a bit-plane in two passes
  - Significance pass
    - codes previously insignificant coefficients
    - also codes sign bit
  - Refinement pass
    - refines values for previously significant coefficients
- Main idea:
  - Significance-pass bits likely to be 0;
  - Refinement-pass bit are not








Compressed size

1 – 2 bpp .0033

PSNR 16.8



Compressed size

33

CSE 490g - Lecture 12 - Winter 2006


bpp .0072

. 1 – 3

PSNR 18.8



Compressed size



bit planes 1 – 4

> bpp .015

533 : 1

PSNR 20.5



Compressed size

CSE 490g - Lecture 12 - Winter 2006

bit planes 1 – 5

> bpp .035

ratio 229 : 1

PSNR 22.2



Compressed size

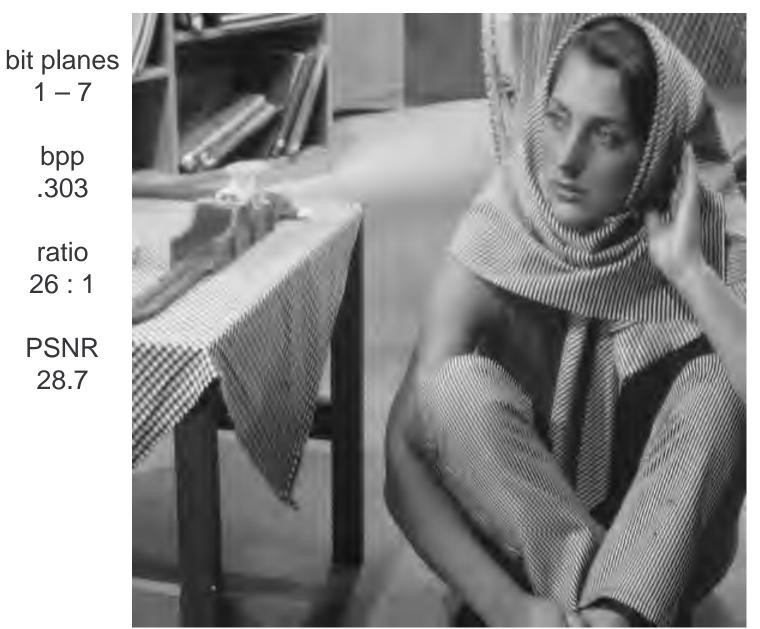
bit planes 1 – 6

bpp .118

ratio 68 : 1

PSNR 24.8

CSE 490g - Lecture 12 - Winter 2006



bpp

.303

ratio

26:1

28.7

Compressed size





bpp

.619

ratio

13 : 1

PSNR

32.9

Compressed size

CSE 490g - Lecture 12 - Winter 2006



bpp

1.116

ratio

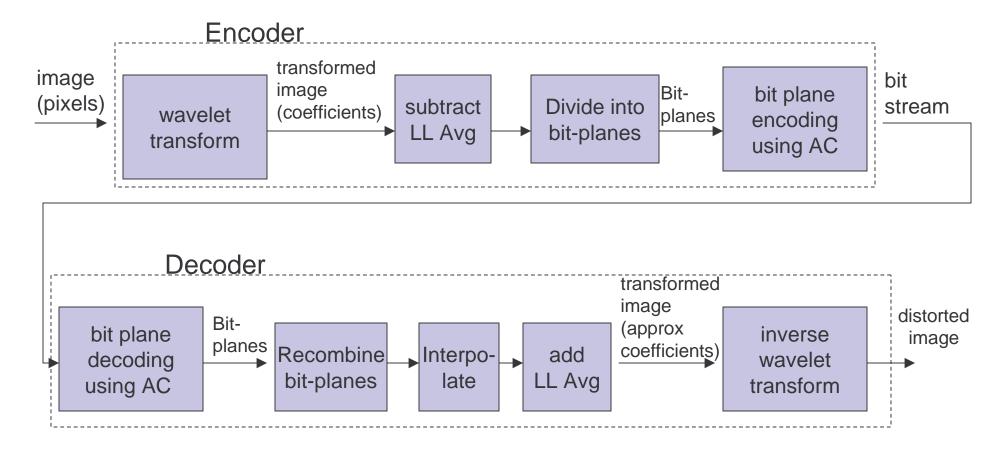
7:1

37.5

#### PACW

- A simple image coder based on
  - Bit-plane coding
    - Significance pass
    - Refinement pass
  - Arithmetic coding
  - Careful selection of contexts based on statistical studies
- Implemented by undergraduates Amanda Askew and Dane Barney in Summer 2003.

#### **PACW Block Diagram**



#### Arithmetic Coding in PACW

- Performed on each individual bit plane.
  - Alphabet is  $\Sigma = \{0, 1\}$
  - Signs are coded as needed
- Uses integer implementation with 32-bit integers. (Initialize L = 0, R = 2<sup>32</sup>-1)
- Uses scaling and adaptation.
- Uses contexts based on statistical studies.

## **Encoding the Bit-Planes**

- Code most significant bit-planes first
- Significance pass for a bit-plane
  - First code those coefficients that were insignificant in the previous bit-plane.
  - Code these in a priority order.
  - If a coefficient becomes significant then code its sign.
- Refinement pass for a bit-plane
  - Code the refinement bit for each coefficient that is significant in a previous bit-plane

## Decoding

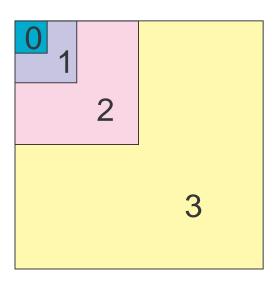
- Emulate the encoder to find the bit planes.
  - The decoder know which bit-plane is being decoded
  - Whether it is the significant or refinement pass
  - Which coefficient is being decoded.
- Interpolate to estimate the coefficients.

# Contexts (per bit plane)

- Significance pass contexts:
  - Contexts based on
    - Subband level
    - Number of significant neighbors
  - Sign context
- Refinement contexts
  - 1st refinement bit is always 1 so no context needed
  - 2nd refinement bit has a context
  - All other refinement bits have a context
- Context Principles
  - Bits in a given context have a probability distribution
  - Bits in different contexts have different probability distributions

#### Subband Level

- Image is divided into subbands until LL band (subband level 0) is less than 16x16
- Barbara image has 7 subband levels



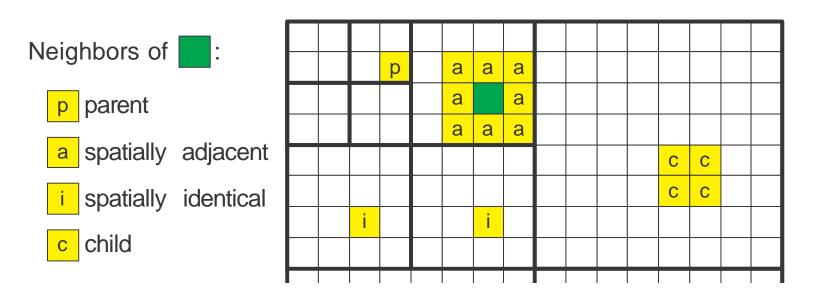
#### Statistics for Subband Levels

#### Barbara (8bpp)

Subband Level	# significant	# insignificant	% significant
0	144	364	28.3%
1	272	1048	20.6%
2	848	4592	15.6%
3	3134	23568	11.7%
4	12268	113886	9.7%
5	48282	504633	8.7%
6	190003	2226904	7.8%

#### Significant Neighbor Metric

- Count # of significant neighbors
  - children count for at most 1
  - 0,1,2,3+



#### Number of Significant Neighbors

#### Barbara (8bpp)

Significant neighbors	# significant	# insignificant	% significant
0	4849	2252468	.2%
1	13319	210695	5.9%
2	22276	104252	17.6%
3	30206	78899	27.7%
4	33244	55841	37.3%
5	27354	39189	41.1%
6	36482	44225	45.2%
7	87566	91760	48.8%

#### **Refinement Bit Context Statistics**

#### Barbara (8bpp)

	0's	1's	% 0's
2 <sup>nd</sup> Refinement Bits	146,293	100,521	59.3%
Other Refinement Bits	475,941	433,982	53.3%
Sign Bits	128,145	130,100	49.6%

• Barbara at 2bpp: 2<sup>nd</sup> Refinement bit % 0's = 65.8%

#### **Context Details**

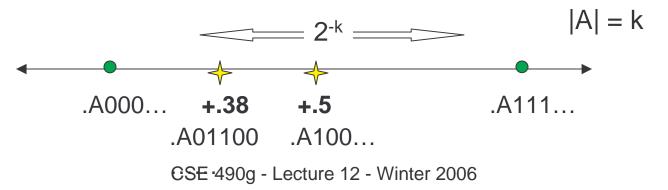
- Significance pass contexts per bit-plane:
  - Max neighbors\* num subband levels contexts
  - For Barbara: contexts for sig neighbor counts of 0 3 and subband levels of 0-6 = 4\*7 = 28 contexts
  - Index of a context.
    - Max neighbors \* subband level + num sig neighbors
    - Example num sig neighbors = 2, subband level = 3, index = 4 \* 3 + 2 = 14
- Sign context
  - 1 contexts
- 2 Refinement contexts
  - 1st refinement bit is always 1 not transmitted
  - 2nd refinement bit has a context
  - all other refinement bits have a context
- Number of contexts per bit-plane for Barbara = 28 + 1 + 2 = 31

#### **Priority Queue**

- Used in significance pass to decide which coefficient to code next
  - Goal code coefficients most likely to become significant
- All non-empty contexts are kept in a max heap
- Priority is determined by:
  - # sig coefficients coded / total coefficients coded

#### **Reconstruction of Coefficients**

- Coefficients are decoded to a certain number of bit planes
  - .101110XXXXX What should X's be?
  - .101110000... < .101110XXXXX < .101110111...</p>
  - .101110100000 is half-way
- Handled the same as SPIHT and GTW
  - if coefficient is still insignificant, do no interpolation
  - if newly significant, add on .38 to scale
  - if significant, add on .5 to scale



# **Original Barbara Image**



# Barbara at .5 bpp (PSNR = 31.68)



#### Barbara at .25 bpp (PSNR = 27.75)

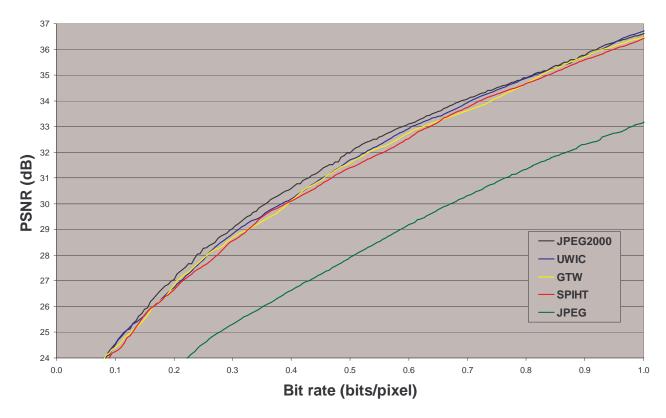


## Barbara at .1 bpp (PSNR = 24.53)



#### Results

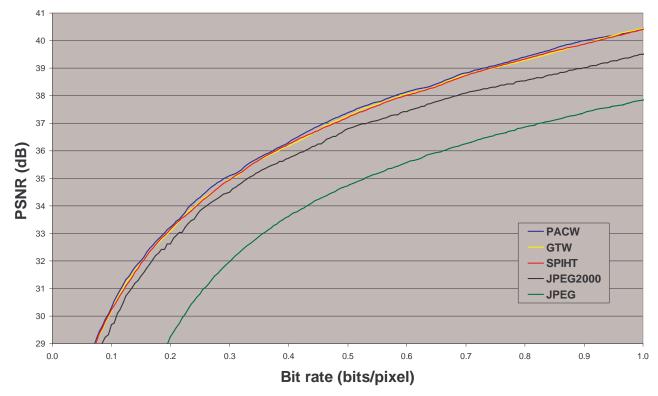
#### **Compression of Barbara**





#### Results

**Compression of Lena** 

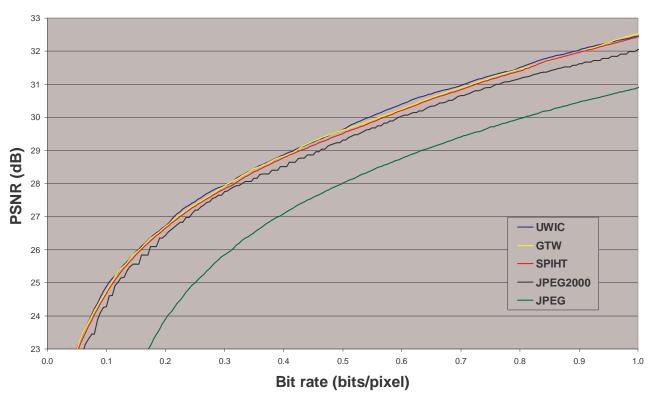




CSE 490g - Lecture 12 - Winter 2006

#### Results

Compression of RoughWall





#### PACW Notes

- PACW competitive with JPEG 2000, SPIHT-AC, and GTW.
- Developed in Java from scratch by two undergraduates, Dane Barney and Amanda Askew, in 2 months.
- Dane's final version is slightly different than the one describe here. See his senior thesis.